

# LAS VEGAS (4-3, 1-1) vs LOS ANGELES (3-7, 1-2)

Wednesday, June 11, 2025 | Michelob ULTRA Arena | Las Vegas 7 pm PT | TV: CBSSN & Vegas 34 | Radio: ESPN 100.9 FM & 1100 AM Game No. 8 | Home Game No. 3



	S	CHEDULI	E & RESULT	ΓS
Date			W/L	Score
2		Opponent	W	
	%	Dallas (pre)		112-78
6	, ,,	Phoenix (pre)	W	<u>85-84</u>
MAY 17	•	•	L	02.70
	_	New York	W	92-78
20	w	Connecticut		87-62
23	_	Washington	W	75-72
25	യ	Seattle	L	102-82
30	- /4	Los Angeles	W	96-81
JUN			W	75 70
1		Seattle (CC)		75-70
7	യ	Golden St. (CC)	L	<u>95-68</u>
11		LA (CC)	CBSSN/Vegas 34	7 pm
13		Dallas (CC)	ION/Vegas 34	7 pm
15	_	Phoenix (CC)	Vegas 34	3 pm
17	@	Minnesota	Vegas 34	5 pm
20		Seattle	ION/Vegas 34	7 pm
22	\$		ESPN	12 pm
25		Connecticut	NBA TV/Vegas 34	7 pm
26		Washington	Prime Video	7 pm
29		Phoenix	NBA TV/Vegas 34	3 pm
JULY	' (O-	0)		
3	@	Indiana	Prime Video	4 pm
6	@	Connecticut	Vegas 34	1 pm
8	@	New York	ESPN	5 pm
10	@	Washington	Prime Video	4:30 pm
12		Golden State	CBS	1 pm
16	@	Dallas	Vegas 34	5 pm
22		Atlanta	ESPN	7 pm
24	@	Indiana	Prime Video	4 pm
25	@	Minnesota	ION/Vegas 34	4:30 pm
27	@	Dallas	ESPN3/Vegas 34	1 pm
29	@	Los Angeles	NBA TV/Vegas 34	7 pm
AUG		T (0-0)	, -0	
2		Minnesota	ABC	12 pm
3		Golden State	Vegas 34	3 pm
6	@	Golden State	NBA TV/Vegas 34	7 pm
8	_	Seattle	ION/Vegas 34	7 pm
10		Connecticut	NBA TV/Vegas 34	6 pm
13		New York		6:30 pm
15	ര	Phoenix	ION/Vegas 34	7 pm
17	٣	Dallas		2:30 pm
19		Atlanta	NBA TV/Vegas 34	7 pm
21		Phoenix	Prime Video	7 pm
23	ക	Washington	Vegas 34	12 pm
25		Chicago	NBA TV/Vegas 34	5 pm
27		Atlanta		
		IBER(0-0)	NBATV/Vegas 34 4	.эориі
3EP		Minnesota	Prime Video	7 nm
7	\$ \$		NBA TV/Vegas 34	7 pm
9		Chicago		6 pm
9	\$	Chicago Los Angeles	Vegas 34 NBA TV/Vegas 34	7 pm <b>7 pm</b>
11				

# **HOLE CARDS**

1.1

1.1

# 2025 HIGHS: PT (26), REB (5), AST (5), STL (2), BLK (1), FGM (11), 3PM (4), FTM (9)

### **JACKIE YOUNG** G • 6-0 • 7th Year • Notre Dame '19 PPG RPG APG SPG 2025 16.1 3.3 2.9 Career 13.6 4.0

 2x WNBA Champion • 3x All-Star

MIN • 2022 Most Improved 30.1 • 2023 All-WNBA 2nd

3x WNBA Champion

2022 Finals MVP

29.9 • 2019 All-Rookie

• 2x Olympic gold (3x3 in 2020)



**CHELSEA GRAY** G • 5-11 • 11th Year • Duke '14 RPG APG SPG PPG 2025 12.9 3.7 3.4 Career 12.1 3.1 5.0

A'JA WILSON

PPG

**JEWELL LOYD** 

PPG

9.4

2025 22.0

Career 21.1

Career 16.8

FT% MPG • 6x All-Star FG% 3P% 1.4 .417 .424 .889 1.2 .461 .383 .865

.808

.917

.818

.688

.882

28.9

17.7

20.0

FG% 3P%

.430 .308

.464 .381

.461 .250

.496 .337

.294 .385

.401 .349

29.7 • 3x All-WNBA 27.9 • 2x Olympic gold

· 2022 World Cup Gold

2x WNBA Champion

 3x M'VP • 2x D'POY 2023 Finals M'VP

• 6x All-Star • 5x All-WNBA

32.6 • 2018 ROY & All-Rookie

31.2 • 2x Olympic gold

2025 HIGHS: PT (35), REB (16), AST (6), STL (3), BLK (4), FGM (12), 3PM (1), FTM (10)

• 2x World Cup gold

• 2022 World Cup M'VP

2x WNBA Champion

3x All-WNBA

FT% MPG • 6x All-Star, 2023 MVP • 2015 ROY & All-Rookie

• 2x Olympic gold

• '3x Word Cup gold (2014 in 3x3)

3.7 2025 HIGHS: PT (20), REB (7), AST (4), STL (4), BLK (1), FGM (7), 3PM (6), FTM (3)

C • 6-4 • 8th Year • South Carolina '18

9.9

9.2

G • 5-11 • 11th Year • Notre Dame '15

4.7

RPG APG BPG

3.9 2.4

2.2 2.0

RPG APG SPG FG% 3P%



### **KIAH STOKES** C • 6-3 • 10th Year • Connecticut '15 PPG RPG APG BPG FG% 3P% 2025 5.4 0.6 0.4 .300 .143 .750 1.4 Career 3.6 5.7 0.7 1.1 .490 .218 .678

2.3 1.3

3.2 1.2

> FT% MPG • 2x WNBA Champion 2015 All-Defensive 2nd 2015 All-Rookie

2025 HIGHS: PT (7), REB (7), AST (1), STL (2), BLK (1), FGM (2), 3PM (1), FTM (2)

# THE TURN

NO	NAME	POS	HGT	YR	G	MIN	FG%	3P%	FT%	REB	AST	PTS
1	Kierstan Bell	F	6-1	4th	5	7.0	.273	.222		1.0	0.6	1.6
3	Tiffany Mitchell	G	5-9	10th	7	13.7	.263	.286	.846	1.9	0.9	3.3
8	Crystal Bradford	F	6-0	3rd	4	6.0	.333	.000		1.3	0.3	1.0
11	Dana Evans	G	5-6	5th	7	19.1	.333	.500	.600	0.6	2.1	6.7
13	Aaliyah Nye	G/F	6-0	R	7	12.3	.417	.350	.750	0.7	0.3	4.7
17	Megan Gustafson	С	6-4	6th	n/a							
32	Cheyenne Parker-Tyus	F	6-4	11th	n/a							
33	Elizabeth Kitley	С	6-6	R	6	8.7	.429	.000	.500	1.7	0.0	2.2
l												

# 2025 ACES RECORD BREAKDOWN

Record	Home	Away	ОТ
4-3	2-0	2-3	0-0
1-1	0-0	1-1	0-0
3-2	2-0	2-2	0-0
	4-3 1-1	4-3 2-0 1-1 0-0	4-3 2-0 2-3 1-1 0-0 1-1

# GAME STATUS UPDATES

Megan Gustafson: Out (lower left leg) Chevenne Parker-Tyus: NWT (pregnancy)

# PENDING RECORDS & MILESTONES

- 300 assists: Dana Evans (298+2)
- 400 steals: Jewell Loyd (398+2)
- 500 assists: Tiffany Mitchell (482+18)
- 200 steals: Tiffany Mitchell (198+2)
- 5,000 points: A'ja Wilson (4,936+64)

# **ACES MEDIA RELATIONS CONTACTS**

Caroline Williams, Director CWilliams@LasVegasAces.com

725-289-8896

% at Notre Dame

Carly Ebisuya, Manager

CEbisuya@LasVegasAces.com 714-305-6808

**STREAKS** 11

Overall W2 Home L1 MUA (overall) W28

# **CONGRATULATIONS!**

If you are reading this, it means that you have made the wise decision to cover a WNBA game featuring the two-time WNBA Champion Las Vegas Aces. Odds are, you a member of one of the most prestigious media outlets in the nation, and a talented print, radio or television personality. Regardless of how these game notes came into your possession, welcome to year 8 of the Las Vegas Aces.

These Game Notes are designed to simplify your coverage of the Aces, but in a society that now likes to communicate in 140 280 characters or less and 30-second Tik Tok videos, even a modest-sized set of Game Notes like this one can be intimidating.

Over the rest of this page, we will walk you through the complexities of this document to further enhance your ability to cover the most entertaining team in the WNBA.

Before we begin, we want you to know that we've gone interactive with notes again this year. Embedded links will take you to the interweb page that contains more information on each note or tidbit of information. Click through to your heart's content!

# Aces, Stars & Starzz Franchise History

For a robust franchise history, including yearly team recaps dating to 1997, the league's inaugural season, award winners, transactions, draft picks, season statistical leaders, etc., see the <u>Franchise History & Records page online</u>.

### **Aces Media Central**

For quick links to the Aces credential portal, past game notes, WNBA media policies, 2025 Year in Review (as it happens) and other media-centric information, be sure to check out the **Aces Media Central page**.

### Statistics

If all you need are our season statistics, just flip to the end of these notes. Both teams' stats are always located on the second to last page. We have decided not to include any box scores because we are lazy in an effort to rid the planet of unnecessary paper waste. All WNBA box scores (PDFs) are located online and can be downloaded here.

# **Frequently Asked Questions**

1) "I have found several typos in this document. Would you like to know about them?"

Yes, we would, but you should know that there are many people in the world who are not happy unless they find fault in the work of others. In an effort to boost their self-confidence, we have intentionally sprinkled several tpyos in this document to assist them, so we may already be aware of the typos of which you speak.

2) "I wish you would include [insert statistical note wish here] in your game notes."

Send us an email request and we'll try to add it to the notes package. After all, we are here to help you cover the Aces, and if there's something missing that will better help you do your job, please let us know!

# **Epilogue**

If you have any additional questions, please don't hesitate to reach out to the Aces media relations duo listed on Page 1. Thanks again for your interest in covering the Las Vegas Aces.

Your dedicated media relations team, Caroline & Carly

# TABLE OF CONTENTS 1 ........ Schedule/Results, Media Relations Contacts, Quick Hits 2 ...... Welcome! 3 ..... Aces Roster & Pronunciation Guide and Opponent Roster 4-5....... Aces History vs. Today's Opponent 6-13 ..... Season Notes 14 ..... Head Coach Becky Hammon 16-37 .... Aces Player Bios 38-39 .... Player-by-Player last five games stat lines 40 ..... Aces Game-by-Game Team Statistics 43 .... Aces & Opponent Cumulative Statistics OBC..... Media Cheat Sheet Roster

FRANCHISE HISTORY	
All-Time Record	459-481 (.489)
Utah Starzz (1997-2002)	87-99 (.444)
San Antonio Stars (2003-2017)	204-306 (.400)
Las Vegas Aces (2018-2024)	168-76 (.688)
Postseason Appearances	12
All-Time Postseason Record	36-40 (.474)
Utah Starzz (2001-2002)	2-5 (.286)
San Antonio Stars (2007-2009, 2011)	8-18 (.308)
Las Vegas Aces (2019-2024)	26-17 (.605)
WNBA Finals Appearances	4
WNBA Championships	2 (2022, 2023)
All-Time WNBA Finals Record	6-8 (.429)
San Antonio Stars (2008)	0-3 (.000)
Las Vegas Aces (2020, 2022-2023)	6-5 (.545)
Commissioner's Cup Championships	1 (2022)
Commissioner's Cup Record (2021-2024)	26-9 (.743)

# **THEME NIGHTS**

Opening Night: May 23 vs. Washington

**Kids Day:** June 15 vs. Phoenix **PRIDE**: June 26 vs. Washington

Throwback/Alumni Celebration: July 12 vs. Golden State

Cancer Awareness: August 17 vs. Dallas

Heroes of the House: September 4 vs. Minnesota

Fan Appreciation presented by Ally: September 9 vs. Chicago

# **GIVEAWAYS**

2025 Aces Collectible Pin No. 1 (Kiah Stokes): May 23 vs.

Washington

**BUCKET\$ Squish:** June 15 vs. Phoenix

2025 Aces Collectible Pin No. 2: June 25 vs. Connecticut

Love flag: June 26 vs. Washington

Aces bucket hat: July 12 vs. Golden State

2025 Aces Collectible Pin No. 3: July 22 vs. Atlanta

A'ja Wilson Bobblehead: August 19 vs. Atlanta

2025 Aces Collectible Pin No. 4: August 21 vs. Phoenix

Challenge Coin: September 4 vs. Minnesota

2025 Aces Collectible Pin No. 5: September 7 vs. Chicago

**TBA**: September 9 vs. Chicago

# 2025 LAS VEGAS ACES • ALPHABETICAL ROSTER

NO	NAME	POS	HGT	WGT	DOB	YEAR	COLLEGE	HOMETOWN
1	Kierstan Bell	F	6-1	176	03/16/2000	4th	Florida Gulf Coast	Alliance, OH
8	Crystal Bradford	F	6-0	170	11/01/1993	3rd	Central Michigan	Detroit, MI
11	Dana Evans	G	5-6	145	08/01/1998	5th	Louisville	Gary, IN
12	Chelsea Gray	G	5-11	170	10/08/1992	11th	Duke	Manteca, CA
17	Megan Gustafson	C	6-4	195	12/13/1996	7th	Iowa	Port Wing, WI
33	Elizabeth Kitley	С	6-6	195	09/17/2001	R	Virginia Tech	Summerfield, NC
24	Jewell Loyd	G	5-11	175	10/05/1993	11th	Notre Dame	Lincolnwood, IL
3	Tiffany Mitchell	G	5-9	169	09/23/1994	10th	South Carolina	Charlotte, NC
13	Aaliyah Nye	G/F	6-0	n/a	08/14/2002	R	Alabama	East Lansing, MI
32	Cheyenne Parker-Tyus	F	6-4	193	08/22/1992	11th	Middle Tennessee	Queens, NY
41	Kiah Stokes	С	6-3	191	03/30/1993	10th	Connecticut	Cedar Rapids, IA
22	A'ja Wilson	С	6-4	195	08/08/1996	8th	South Carolina	Hopkins, SC
0	Jackie Young	G	6-0	165	09/16/1997	7th	Notre Dame	Princeton, IN

# 2025 LAS VEGAS ACES · NUMERICAL ROSTER

NO	NAME	POS	HGT	WGT	DOB	YEAR	COLLEGE	HOMETOWN
0	Jackie Young	G	6-0	165	09/16/1997	7th	Notre Dame	Princeton, IN
1	Kierstan Bell	F	6-1	176	03/16/2000	4th	Florida Gulf Coast	Alliance, OH
3	Tiffany Mitchell	G	5-9	169	09/23/1994	10th	South Carolina	Charlotte, NC
8	Crystal Bradford	F	6-0	170	11/01/1993	3rd	Central Michigan	Detroit, MI
11	Dana Evans	G	5-6	145	08/01/1998	5th	Louisville	Gary, IN
12	Chelsea Gray	G	5-11	170	10/08/1992	11th	Duke	Manteca, CA
13	Aaliyah Nye	G/F	6-0	n/a	08/14/2002	R	Alabama	East Lansing, MI
17	Megan Gustafson	C	6-4	195	12/13/1996	7th	lowa	Port Wing, WI
22	A'ja Wilson	С	6-4	195	08/08/1996	8th	South Carolina	Hopkins, SC
24	Jewell Loyd	G	5-11	175	10/05/1993	11th	Notre Dame	Lincolnwood, IL
32	Cheyenne Parker-Tyus	F	6-4	193	08/22/1992	11th	Middle Tennessee	Queens, NY
33	Elizabeth Kitley	С	6-6	195	09/17/2001	R	Virginia Tech	Summerfield, NC
41	Kiah Stokes	C	6-3	191	03/30/1993	10th	Connecticut	Cedar Rapids, IA

Head Coach: Becky Hammon

Assistant Coach: Charlene Thomas-Swinson

Assistant Coach: Ty Ellis

Assistant Coach: Larry Lewis

Player Development Coach: John Lucas III Director of Health and Performance: Ciara Burgi Lead Rehabilitation Specialist: Jerrica Thomas Lead Performance Coach: Stephanie Sharpe

Lead Athletic Trainer: Bryson Creer

# PRO-NUN-C-A-SHUN GUYD

Kierstan Bell KEER-stin

Megan Gustafson GUST-uff-sun

Kiah Stokes KEE-uh

A'ja Wilson A-zhuh (like the continent, Asia)

Ciara Burgi c-AIR-uh BURR-g (like the Sierra mountains)

# 2025 LOS ANGELES SPARKS · NUMERICAL ROSTER

No.	Player	POS	EXP	College/Country
0	Odyssey Sims	G	11	Baylor/USA
1	Sania Feagin	F	R	South Carolina/USA
2	Rickea Jackson	F	1	Tennessee/USA
4	Liatu King	F	R	Notre Dame/USA
5	Dearica Hamby	F	10	Wake Forest/USA
10	Kelsey Plum	G	7	Washington/USA
12	Rae Burrell	G-F	3	Tennessee/USA
13	Sarah Ashlee Barker	G	R	Alabama/USA
20	Julie Allemand	G	2	Belgium
21	Mercedes Russell	С	7	Tennessee/USA
22	Cameron Brink	F	1	Stanford/USA
23	Azurá Stevens	F-C	7	Connecticut/USA
32	Emma Cannon	F	6	Florida Southern/USA

**Head Coach:** Lynne Roberts

Assistant Coach, Basketball Integration Manager: Danielle Robinson

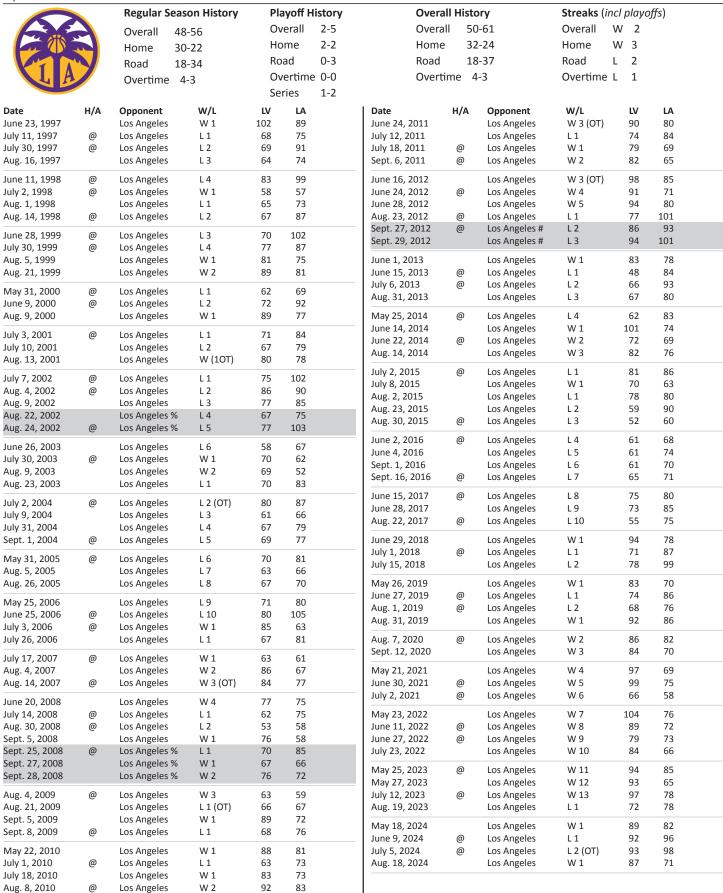
Assistant Coaches: Zak Buncik, Mike Neighbors

# PRO-NUN-C-A-SHUN GUYD

Julie Allemand - AL-leh-mawn Rae Burrell – BURR-El Sania Feagin – Suh-NYE-uh FAY-ghin Dearica Hamby – Dee-ERIC-uh Ham-bee Rickea Jackson – Rih-KEY-uh Liatu King – LEE-uh-too Mercedes Russell - Mer-Say-Deez Odyssey Sims – Aw-dih-see Azurá Stevens – AZZ-er-ray

Zak Buncik - BUN-sick







# 2025 ACES VS. SPARKS HEAD-TO-HEAD STATISTICS

# **2025 ACES VS. SPARKS (1-0)**

				3-POINT						REBOUNDS							
PLAYER	GP-GS	MIN	FGM-FGA	FG%	FGM-FGA	FG%	FTM-FTA	FT%	OFF	DEF	TOT/AVG	AST	PF-DQ	STL	TO	BLK	PTS/AVG
Wilson, A	1-1	35:46	12 - 18	66.7	1-3	33.3	10 - 10	100	3	10	13/13.0	6	1-0	3	1	3	35/35.0
Young, J	1-1	36:27	11 - 22	50.0	3-8	37.5	1 - 2	50.0	0	1	1/1.0	3	4-0	2	2	0	26/26.0
Gray, C	1-1	31:54	4 - 11	36.4	4-7	57.1	3 - 3	100	1	3	4/4.0	4	3-0	4	3	2	15/15.0
Stokes, K	1-1	18:23	2 - 2	100	1-1	100	2 - 2	100	1	3	4/4.0	1	1-0	2	0	1	7/7.0
Evans, D	1-0	14:39	1 - 5	20.0	1-3	33.3	2 - 2	100	0	0	0/0.0	2	0-0	1	1	0	5/5.0
Mitchell, T	1-0	13:42	1 - 2	50.0	1-1	100	2 - 2	100	1	0	1/1.0	2	2-0	0	2	0	5/5.0
Loyd, J	1-1	33:01	1 - 8	12.5	1-2	50.0	0 - 2	0.0	0	6	6/6.0	4	2-0	0	0	0	3/3.0
Kitley, E	1-0	10:37	0 - 2	0.0	0-0	0.0	0 - 0	0.0	0	1	1/1.0	0	3-0	0	1	1	0/0.0
Nye, A	1-0	05:32	0 - 0	0.0	0-0	0.0	0 - 0	0.0	0	0	0/0.0	0	0-0	0	0	0	0/0.0
Bradford, C	0-0	0	0 - 0	0.0	0-0	0.0	0 - 0	0.0	0	0	0/0.0	0	0-0	0	0	0	0/0.0
ACES	1-5	200:00	32 - 70	45.7	12-25	48.0	20 - 23	87.0	6	24	36/36	22	16-0	12	11	7	96/96
SPARKS	1-5	200:00	31 - 66	47.0	7-24	29.2	12 - 19	63.2	10	28	47/47	18	19-0	6	18	0	81/81

# **2025 SPARKS VS. ACES (0-1)**

					3-POIN	Т				RE	BOUNDS -						
PLAYER	GP-GS	MIN	FGM-FGA	FG%	FGM-FGA	FG%	FTM-FTA	FT%	OFF	DEF	TOT/AVG	AST	PF-DQ	STL	TO	BLK	PTS/AVG
Plum, K	1-1	34:27	6 - 19	31.6	1-7	14.3	4 - 4	100	0	0	0/0.0	3	4-0	1	5	0	17/17.0
Sims, O	1-1	36:07	6 - 8	75.0	0-2	0.0	3 - 4	75.0	0	4	4/4.0	2	1-0	0	2	0	15/15.0
Hamby, D	1-1	32:59	6 - 13	46.2	0-1	0.0	2 - 7	28.6	4	6	10/10.0	6	4-0	2	3	0	14/14.0
Stevens, A	1-1	29:19	5 - 11	45.5	0-4	0.0	0 - 0	0.0	2	8	10/10.0	1	4-0	1	0	0	10/10.0
Allemand, J	1-0	16:52	2 - 3	66.7	2-3	66.7	0 - 0	0.0	1	3	4/4.0	4	2-0	0	2	0	6/6.0
King, L	1-0	14:22	2 - 2	100	1-1	100	1 - 2	50.0	0	2	2/2.0	0	1-0	1	2	0	6/6.0
Cannon, E	1-0	10:41	2 - 3	66.7	2-2	100	0 - 0	0.0	0	1	1/1.0	0	1-0	0	0	0	6/6.0
Russell, M	1-0	07:01	1 - 2	50.0	0-0	0.0	2 - 2	100	1	0	1/1.0	2	0-0	1	0	0	4/4.0
Barker, S	1-1	18:12	1 - 5	20.0	1-4	25.0	0 - 0	0.0	2	4	6/6.0	0	2-0	0	4	0	3/3.0
Feagin, S	0-0	0	0 - 0	0.0	0-0	0.0	0 - 0	0.0	0	0	0/0.0	0	0-0	0	0	0	0/0.0
SPARKS	1-5	200:00	31 - 66	47.0	7-24	29.2	12 - 19	63.2	10	28	47/47	18	19-0	6	18	0	81/81
ACES	1-5	200:00	32 - 70	45.7	12-25	48.0	20 - 23	87.0	6	24	36/36	22	16-0	12	11	7	96/96

ACES	1-5	20	0:00		32	- 4	/0		4	5./			12	z	5		40	.0	
Friday, May 30, 2025 Mich Officials: #11 Randy Ri						lare A	Aubry										F	INAL	. BO
																			n: 1:58
		/a =\												Atte	nda	nce	105	04 (S	ellout
VISITOR: Los Angele	s Sparks					۵.				٥.	-				^-				пто
40 O		POS		_	FGA	-	-		FTA	2 2	<b>И</b> К	TOT			-	-	-	+/-	PTS
13 Sarah Ashlee Barker		F F	18:12 32:59	1	5 13	1	4	0	0 7	4	6	6 10	0	2	0	3	0	-18 -16	3 14
5 Dearica Hamby			29:19	-		-	-				8				1		-	-10	
23 Azurá Stevens		C		5	11	0	4	0	0	2	-	10	1	4		0	0		10
10 Kelsey Plum		G	34:27	6	19	1	7	4	4	0	0	0	3	4	1	5	0	-21	17
0 Odyssey Sims		G	36:07	6	8	0	2	3	4	0	4	4	2	1	0	2	0	-13	15
4 Liatu King			14:22	2	2	1	1	1	2	0	2	2	0	1	1	2	0	-1	6
32 Emma Cannon			10:41	2	3	2	2	0	0	0	1	1	0	1	0	0	0	5	6
20 Julie Allemand			16:52	2	3	2	3	0	0	1	3	4	4	2	0	2	0	8	6
21 Mercedes Russell			07:01	1	2	0	0	2	2	1	0	1	2	0	1	0	0	1	4
1 Sania Feagin			DNP - 0	Coac	h's De	cisio	on												
			200:00		66	7	24	12	19	10	28	38	18	19	6	18	0	-15	81
				4	7%	29	.2%	63	.2%	ΤN	IREE	3: 9		TO	r to	: 18	(28 P	TS)	
HOME: LAS VEGAS	ACES (3-2	)																	
	(-	POS	MIN	FG	FGA	3P	3PA	FT	FTA	OR	DR	TOT	Α	PF	ST	TO	BS	+/-	PTS
0 Jackie Young		F	36:27	11	22	3	8	1	2	0	1	1	3	4	2	2	0	20	26
22 A'ja Wilson		F	35:45	12	18	1	3	10	10	3	10	13	6	1	3	1	3	23	35
41 Kiah Stokes		С	18:23	2	2	1	1	2	2	1	3	4	1	1	2	0	1	23	7
24 Jewell Lovd		G	33:00	1	8	1	2	0	2	0	6	6	4	2	0	0	0	30	3
12 Chelsea Gray		G	31:54	4	11	4	7	3	3	1	3	4	4	3	4	3	2	21	15
11 Dana Evans			14:39	1	5	1	3	2	2	0	0	0	2	0	1	1	0	-22	5
33 Elizabeth Kitley			10:37	Ö	2	Ö	Ö	0	ō	Ö	1	1	ō	3	ò	i	1	-14	ő
3 Tiffany Mitchell			13:43	1	2	1	1	2	2	1	ò	i	2	2	Ö	2	ò	-2	5
13 Aaliyah Nye			05:32	Ö	0	Ö	Ö	0	0	Ö	0	Ö	0	0	0	0	0	-4	0
1 Kierstan Bell			DNP - (					U	U	U	U	U	U	٠	U	U	U	7	٠
8 Crystal Bradford			DNP-																
o Ciystai Diadioid			200:00		70	12	25	20	23	6	24	30	22	16	12	10	7	15	96
			200.00		.7%		8%		7%		IREE						, (18 P		50
SCORE BY PERIOD 1	2 3	4	FINAL																
Sparks 21	21 17	22	81																
ACES 28 Inactive: Sparks - Brink (Injury)	29 23	16	96					-1	AN/-	D-/		^		- P				D	1)
Inactive: Sparks - Brink (Injury/ Inactive: Aces - Gustafson (Inju				y/IIIne	SS - HIG	jnt kn	iee), Ja	CKSOI	1 (IAMA I	- Helu	rn 10	Comp	euuc	on ne	cond	iluon	ing -	Perso	nai)
Points in the Paint: Sparks 46 (	23/40), ACES	32 (16/33)	3,						: Spark	s 4, Al	CES 2	4							
2nd Chance Points: Sparks 14   Fast Break Points: Sparks 7 (2/	(0/9), ACES 17 5), ACES 12 (4	(0//) /10)					ead Ch imes T												
Technical fouls - Individual Sparks (2): Roberts 1:55 2nd , F ACES (0): NONE		110)					111163 1	iou. c	,										
Date	н	/Δ	Or	nno	ner	nt			W	/1					ıv			ΙΔ	. 1

ĺ	Date	H/A	Opponent	W/L	LV	LA
ı	May 30, 2025		Los Angeles	W 2	96	81
ı	June 11, 2025		Los Angeles			
ı	July 29, 2025	@	Los Angeles			
ı	Sept. 11, 2025	@	Los Angeles			
ı						
ı	#—WNBA PLayoffs	, Wester	n Conference Semi	ifinals		
ı	%-WNRA Playoffs	Mosta	n Conference Eina	lc		



FEELING RANK (TOP 30-ISH)												
	PPG	RPG	APG	SPG	BPG	MPG	FG%	3P%	FT%			
Dana Evans								4				
Chelsea Gray	28		24	20		24		13*	11			
Liz Kitley					17*							
Jewell Loyd				23		29		19				
Tiffany Mitchell									17*			
Aaliyah Nye								32*				
Kiah Stokes		25										
A'ja Wilson	2	3	19	3	1	10	27		6*			
Jackie Young	15		30	29		20			26*			
Aces Team	8	8	13	5	4		12	4	1			

\*tie

# **COMMISSIONER'S CUP TIME**

Today's game marks the third Commissioner's Cup game for the Aces, who are 1-1 so far in CC games. The in-season 'tournament' eventually pits the Eastern and Western Conferences against each other and runs from June 1-17. Launched in 2021, the Aces won it in 2022 and advanced to the CC Finals in 2023.

# **Commissioner Cup Standings**

Team	W	L
Minnesota	3	0
Seattle	2	1
Phoenix	2	2
Golden State	2	2
Las Vegas	1	1
Los Angeles	1	2
Dallas	0	3

# **LUCKY NO. 8**

On June 7 Chelsea Gray became the <u>8th player in WNBA history</u> to tally at least 4,000 points, 1,000 rebounds and 1,500 assists. She was the second-fastest (332 games) and second-youngest (32 years, 242 days) to ever reach the milestone. Lindsay Whalen holds both No. 1 slots after achieving the mark in her 328th game at 31 years and 114 days.

### **NECK AND NECK**

A'ja Wilson (4,936) and Skylar Diggins (4,982) are neck and neck to become the **27th player in WNBA history to score 5,000 or more points**.

However, Wilson (234 games, 28 years and 307 days on June 11, 2025) could reach the goal in the fewest games played and could be the second youngest to achieve the feat (Diggins is almost 35 and has played in 300 games as of June 6, 2025).

Breanna Stewart, who scored her 5,000th career point in **242 games**, is currently the fastest to the mark and is one of only two players in league history to score her 5,000th point in fewer than 250 games.

Lauren Jackson (**28 years**, **96 days**) and Diana Taurasi (29 years, 34 days) hold the top two youngest spots.

Rk Player	Milestone Game	Age at 5K Points (rank)
1. Breanna Stewart	242	29 years, 308 days (4)
<ol><li>Diana Taurasi</li></ol>	243	29 years, 34 days (2)
3. Angel McCoughtry	257	31 years, 252 days (7)
<ol><li>Lauren Jackson</li></ol>	259	28 years, 96 days (1)

# 30/10 IN 2025 & BEYOND

Only <u>three 30/10 double-doubles</u> have been recorded in 2025. A'ja Wilson has posted two of those three.

With 18 (and counting) Wilson also has recorded the <u>most double-doubles with 30+ points in league history</u>. Tina Charles and Breanna Stewart have 15 apiece.

# **PAY TO PLAY**

Over her 233-game WNBA career, A'ja Wilson has missed out on a trip to the free throw line just 5 times. The first came in her 145th game on Aug. 4, 2022; in 2023 she experienced a void in free throw attempts on June 18 and Aug. 24; in 2024 her lone non-free throw attempted game was on July 4 and her 5th career game not stepping to the line was on June 1, 2025.

# THE QUICKENING CONTINUES

Lisa Leslie and Candace Parker hold the league record for fastest to compile <u>5,000 points</u>, <u>2,000 rebounds</u>, <u>500 assists</u>, <u>400 blocked shots and <u>200 steals</u>, having done so in 287 games. Parker was the youngest to achieve that milestone, at 32 years and 108 days.</u>

At 28 years and 307 days (age on June 11) and needing 64 points to reach 5,000, A'ja Wilson is on the verge of shattering those records to become the youngest and fastest to the milestone.

Player	Milestone Game	Milestone Age
<ol> <li>Candace Parker</li> </ol>	287	32 years, 108 days (No. 1)
Lisa Leslie	287	33 years, 252 days (No. 2)
<ol><li>Tina Charles</li></ol>	414	35 years, 222 days (No. 4)
4. Taj McWilliams-Fra	anklin 439	41 years, 336 days (No. 5)
5. Tangela Smith	448	34 years, 163 days (No. 3)

Needs 64 Points (career games played/age, as of June 11)
A'ja Wilson 234 28 years, 307 days

After dishing out 5 assists versus Washington on May 23, 2025, Wilson became the <u>6th player in WNBA history</u> to have at least **4,500 points**, **2,000 rebounds**, **500 assists**, **400 blocked shots** and **200 steals**. Not only that, but she did in 230 games, 28 games faster than the previous fastest, Lisa Leslie (258 games), and at 28 years and 288 days, was the youngest on the list to reach the milestone (Candace Parker, 31 years, 127 days).

Player	Milestone Game	Milestone Age
<ol> <li>A'ja Wilson</li> </ol>	230	28 years, 288 days
2/3 Lisa Leslie	258	33 years, 12 days
3/2 Candace Par	rker 259	31 years, 127 days

# A'JA DOUBLES THE MONTHS

Wilson became the first player in WNBA history to average at least 25 points and 10 rebounds in two consecutive months, after doing so in May and June 2024. She then upped the streak to 5, through September of 2024.

While she didn't make it 6 in a row, Wilson still holds the high-water mark for most consecutive months with 20+ points and 10+ rebounds. As of the start of June 2025, Napheesa Collier ranks 2nd with 3 (Sept. 2023, May 2024, June 2024).

Month	PPG	RPG
May 2024	26.5	12.5
June 2024	27.2	10.3
July 2024	27.8	13.6
Aug. 2024	26.4	11.4
Sept. 2024	26.1	12.0
May 2025	23.5	11.2
June 2025	18.0	6.5



# **DOUBLE THE FUN**

A'ja Wilson has tallied 103 double-doubles in her 7 years in the league, which is 6th-most in WNBA history and third among current players.

Player	Dub-Dub
1. Tina Charles	195
<ol><li>Sylvia Fowles</li></ol>	193
3. Lisa Leslie	157
4. Candace Parker	154
5. Nneka Ogwumike	110
6. A'ja Wilson	103

# **ONE GOOD TURNOVER DESERVES ANOTHER**

The Aces took care of the basketball better than anybody in the WNBA in each of the past 4 seasons, which rank as the top four lowest TO seasons in league history. If the 2025 Aces keep pace, they'll again finish among the tops in league history.

# **Aces Turnovers Per Game**

	2020	2021	2022	2023	2024	2025
Las Vegas	12.5	11.8	11.7	11.8	11.7	12.6
Rank	2nd	1st	1st	1st	1st	1st

The Aces also ranked first four of the past five seasons in fewest points allowed off their own miscues, and are among the tops in 2025.

# **Opponents Points Off Turnovers**

	2020	2021	2022	2023	2024	2025
Las Vegas	11.8	13.3	13.0	12.8	12.4	13.4
Rank	1st	2nd	1st	1st	1st	3rd

# MOVIN' ON UP

Chelsea Gray, Jewell Loyd and A'ja Wilson are moving up the league's alltime career lists in some key categories.

	key categories.
Rk Player  1. Diana Taurasi ~~	<u>Points</u> 10,646
18. Brittney Griner 19. Jewell Loyd	5,660 5,602
28. Skylar Diggins 29. A'ja Wilson	4,982 4,936
Rk Player Scorin	g Average
1. A'ja Wilson	21.094
15. Kelsey Mitchell	16.831
16. Jewell Loyd	16.773
Rk Player	Assists
1. Sue Bird	3,234
6. Becky Hammon	1.708
7. Chelsea Gray	1,655
7. Chelsea Gray	
	1,655 <b>30+ Point Games</b> 54

# GONE STREAKING ...

<u>Kierstan Bell</u>—Was sidelined most of 2024 and averaged 7.2 minutes in 6 regular season games ... has seen action in 5 games this year and averaged 6.9 minutes per game...Did not play 2 of the last 3 games (coach's decision)

<u>Crystal Bradford</u>—Had not seen WNBA action since Aug. 4, 2021, before checking in at Connecticut on May 20, 2025 (1,386 days) ... averaged 5.5 ppg and 7.0 rpg over the two preseason games...dropped to 1.0 ppg and 1.3 rpg in the 4 games played.

<u>Dana Evans</u>—Scored at least 5 points in each outing in 2025, including 10 in the opener...did not see action in the Aces two preseason games (injured)...dished out 2+ assists in all 7 games this year after doing so in just 5 of her last 10 of 2024...Shot 57.1% (4-7 FGs) from the field on May 17, but has made just 29.3% (12-41 FGs) of her attempts since then.

<u>Chelsea Gray</u>—Hit 57.1% (8-14 3pt FGs) of her 3-point shots over the past 3 games after shooting 21.4% (3-14 3pt FGs) from distance over the previous 3 games...Shooting a career second-best 42.4% of 3s this season (career 3-point shooting is 38.3%)... Scored 10 or more points in 6 of 7 games of 2025...

<u>Liz Kitley</u>— Got the first bucket of her career in 1:14 of playing time against New York and her first rebound against Connecticut...Did not play on May 23 against Washington (coach's decision), then notched the only double-digit scoring game of her career with 11 on May 25 ... has not scored a point over the past 3 games...

Jewell Loyd—Scored in double figures in 35 of 37 regular season games in 2024 and averaged 17.9 ppg in her final 10 games, but was held to single digits in 4 of 7 games this season...A career 40.1% field goal shooter, has hit just 29.4% from the field in 2025, the worst shooting year of her career... After not being sent to the line in the first 2 games, went 11-of-16 over the last 5 games...Shot 20% or worse from the field in 36 of 334 career games, 3 of which were in 2025

<u>Tiffany Mitchell</u>—Saw her first W action since July 16, 2024, against the Liberty on May 17... Made 11 of 12 from the line in 2025.

<u>Aaliyah Nye</u>—Scored her first WNBA points, a 3-pointer, against Connecticut on May 20...Shot 1-of-7 over the first 3 games and was 2-of-2, both from distance, againt Seattle on May 25...Did not attempt a single basket on May 30, but scored in double figures in each of the past 2 games...After going 1 of 2 from the line over her first 5 games, has shot 5 of 6 over her last 2.

<u>Kiah Stokes</u>—Grabbed at least 4 boards in each game this year after hauling in 5 or more in just 4 of her last 10 regular season games in 2024...Went scoreless in her first 4 games in 2025 before scoring 3.3 ppg over her last 3 games ... Started 2025 making 0-of-6 from the field over a four-game span but has made 3-of-4 over the past 3 games.

A'ja Wilson—Has made 61 of her last 81 shots from the line (.753)... Scored in double figures in each of her past 58 regular season games, which ranks 7th for double-digit scoring streaks in WNBA history, and is the longest among active streaks, which dates to Aug. 8, 2023... Is shooting a career-high 91.7% (44-48 FTs) from the line in 2025...Has attempted at least 3 3-point field goals 4 of 7 games after attempting 3 or more from distance just 6 times last year...Did not take a single free throw attempt for just the 5th game in her career (out of 233 games) against Seattle on June 1.

<u>Jackie Young</u>—After shooting just 26.3% in the opening game at New York, has combined for 47.3% shooting over the past 6 games...Scored at least 12 points in her first 6 games before scoring just 4 in her last game.

<u>Las Vegas Aces</u>—Shot below 40% in 4 of 7 games in 2025 after shooting lower than 40% in just 6 regular season games in 2024...Grabbed 12 O-boards in each of their first 2 games but averaged 6.2 over the past 5 games ... After committing 10 turnovers to New York's 6 on May 17, has averaged 11.5 turnovers per game to opponents' 15.2 per game.



# **SCORING DIP**

Since 2020, the Aces have topped the league's scoring charts every year, including averaging 92.8 points in 2023, the second-highest scoring output in league history. In fact, the past five seasons are the top five scoring years in franchise history, which should come as no surprise with A'ja Wilson finishing among the top six in the league each of those years -- including a league-record 26.9 ppg in 2024.

However, the Aces scoring this year has dropped.

	2019	2020	2021	2022	2023	2024	2025
PPG	82.2	88.7	89.3	90.4	92.8	86.4	80.1
Rank	3rd	1st	1st	1st	1st	1st	8th

# **LOCK, STOCKS & TWO SMOKING BARRELS**

Last year, A'ja Wilson became the league's all-time single season 'stocks' leader, which combines steals and blocks.

Player	Year	Stocks	Steals	Blocks
1. A'ja Wilson	2024	166	68	98
2. Brittney Griner	2014	151	22	129
3. Lisa Leslie	2004	148	50	98

Additionally, Wilson has racked up over 100 stocks more than anyone else since entering the league in 2018.

### Stocks Since 2018

Player	Stocks	Steals	Blocks
<ol> <li>A'ja Wilson</li> </ol>	744	288	458
2. Breanna Stewart	577	299	278
<ol><li>Natasha Howard</li></ol>	564	311	253

Wilson is currently leading the league in stocks in 2025.

# Stocks Averaged in 2025

Player	Stocks	Steals	Blocks
<ol> <li>A'ja Wilson</li> </ol>	4.43	2.00	2.43
2. Napheesa Collier	3.63	2.25	1.38
3. Alanna Smith	3.50	1.13	2.38

# **SCORING MACHINES**

Since entering the W in 2015, Jewell Loyd has scored more points and produced the second-most double-digit scoring games than any other player in the league. A'ja Wilson lists among the top 10 in both categories, despite having played fewer seasons, and Chelsea Gray is in the top 10 for double-digit scoring games.

### **Points Scored Since 2015**

Player	Points	W Seasons Played Since 2015
<ol> <li>Jewell Loyd</li> </ol>	5,602	10+
2. Breanna Stewart	5,590	8+
<ol><li>Nneka Ogwumike</li></ol>	5,169	10+
<ol><li>Tina Charles</li></ol>	5,012	8+
<ol><li>A'ja Wilson</li></ol>	4,936	7+
6. DeWanna Bonner	4,912	9+

# **Double-Digit Scoring Games Since 2015**

Player	10+ Point Games Since 2015	
1. Nneka Ogwumike	274	
<ol><li>Jewell Loyd</li></ol>	272	
~~		
7. Brittney Griner	232	
8. A'ja Wilson	225	
<ol><li>Chelsea Gray</li></ol>	215	

# PICK UP THE PACE

The Aces played at one of the fastest paces in the league since moving to Las Vegas as measured by possessions per 40 minutes. However, the Aces in 2025 are playing at their slowest pace since arriving in the Entertainment and Sports Capital of the World.

	2018	2019	2020	2021	2022	2023	2024	2025
Pos/40	82.4	82.3	82.6	82.5	82.2	82.2	81.1	80.6
Rank	1st	2nd	1st	1st	1st	2nd	4th	5th

# **CAROM CHALLENGE**

A'ja Wilson set a new single-season standard for the league's **defensive** rebounds per game record in 2024, becoming the first player in league history to average more than 9 in the process.

Player	Year	Team	DRPG DR	Rebs	Gms
<ol> <li>A'ja Wilson</li> </ol>	2024	Las Vegas	9.79	372	38
2. C. Holdsclaw	2002	Washington	8.90	178	20
3. Jonquel Jones	2021	Connecticut	8.74	236	27

She's currently No. 2 this season in defensive boards per game.

	Player	DRPG
1.	Jonquel Jones	8.4
2.	A'ja Wilson	7.7
3.	Azurá Stevens	7.5
1.	Nneka Ogwumike	7.2

# **NEVER GONNA GIVE YOU UP**

Through the 2024 season, only 5 players in WNBA history averaged more than 20 points and fewer than 2.0 turnovers over the course of a season. A'ja Wilson has now accomplished the feat 4 times (2018, 2020, 2023 and 2024), which ranks 2nd behind Breanna Stewart (5). Elena Delle Donne and Lauren Jackson are 3rd with 3 such seasons apiece and Tina Charles joined the list in 2016. Wilson's 26.9 points a game in 2024 tops the chart and her 1.26 turnovers per game ranks No. 4.

# **CAN'T TOUCH THIS**

Entering the 2025 season, there had been 104 different occasions where a player averaged 15 or more shots per game while playing in at least 20 games—the very definition of a team's go-to offensive player.

Of those 104 instances, 65 shot 45% or worse from the field. Only 7 times has a player shot better than 50% from the field. Wilson became the first player to do it twice in her career after first doing so in 2023.

Of those who have previously accomplished this feat, most took fewer than 16 shots. Wilson in 2024 took 19.6 shots per game—more than 2 shots more per game than the next person on the list, Seimone Augustus.

Player	Year	FGA/G	FG%
A'ja Wilson	2024	19.55	.518
Seimone Augustus	2007	17.15	.508
Lauren Jackson	2007	16.03	.519
Sheryl Swoopes	2000	15.61	.506
Brittney Griner	2019	15.45	.537
A'ja Wilson	2023	15.03	.557
Breanna Stewart	2018	15.00	.529

So far in 2025, 9 players have attempted more than 15 field goals a game, and only 1 is shooting above 50% from the field. Wilson is attempting 16.4 per game (4th) and shooting 46.1% (2nd) from the field.



# I'LL TAKE ANOTHER DOUBLE-DOUBLE FOR 30, ALEX

<u>Per Her Hoops Stats</u>, a total of 16 double-doubles with 30+ points were recorded in the 2024 season. <u>Half of them were by A'ja Wilson</u>. She is one of <u>only two players have done so</u> in 2025.

Player	Team	2024 30+ Point Dub-Dubs
A'ja Wilson	Las Vegas	8
Breanna Stewart	New York	3
5 different players		1

Player Team 2025 30+ Point Dub-Dubs

A'ja Wilson Las Vegas 2 Napheesa Collier Minnesota 1

# YAWN, JUST ANOTHER 20/10

Wilson started 2024 by recording 5 straight 20-point, 10-rebound games, which broke the WNBA record of 4 consecutive 20/10 games, previously held by Sylvia Fowles (twice), Tina Charles and Glory Johnson.

She then wiped out her own record in upping the W record to 8.

<b>0 Games</b> July 5 - Aug. 18, 2024	Averages 29.3 ppg, 14.4 rpg
0 Games	Averages
May 14-29, 2024	26.2 ppg, 13.2 rpg
0 Games	
June 19-26, 2021	29.0 ppg, 12.8 rpg
Aug. 6-19, 2017	22.8 ppg, 13.3 rpg
Sept. 11, 2011-May 30-2012	24.3 ppg, 11.8 rpg
Aug. 12-23, 2011	25.3 ppg, 13.3 rpg
	July 5 - Aug. 18, 2024  O Games  May 14-29, 2024  G Games  June 19-26, 2021  Aug. 6-19, 2017  Sept. 11, 2011-May 30-2012

# **BLOCK PARTY**

Wilson, who ranks 10th on the league's all-time career blocked shots list and 2nd among active players, has blocked more shots than anyone else since entering the league in 2018.

# **All-time WNBA Career Blocked Shots Leaders**

	Player	Blocks
1.	Margo Dydek	877
2.	Lisa Leslie	822
3.	Brittney Griner	820
	Ruth Riley	505
10.	A'ja Wilson	458
	Player	Blocks Since 2018
1.	A'ja Wilson	458
2.	Brittney Griner	333
3.	Jonquel Jones	292

# **GOOD GAWD!**

Point Gawd Chelsea Gray, who is known for her magician-like no-look passes, ranks <u>7th on the WNBA's career assist chart</u> with 1,655 assists. She could surpass No. 6 Becky Hammon (1,708) in the second half of the season.

Gray also became the 8th player in WNBA history with at least 3,500 points and 1,500 assists, and is the 4th-fastest to accomplish the feat, doing so in 299 games (Sue Bird, 279; Skylar Diggins, 291; Lindsay Whalen, 294).

# **RAREFIED AIR**

Wilson has recorded 77 games of 20+ points and 10+ rebounds, which ranks tied for 2nd in WNBA history.

Player	20P/10R Dub-Dubs
1. Tina Charles	103
<ol><li>Sylvia Fowles</li></ol>	77
A'ja Wilson	77

Among her 20/10 games are 40 with at least 25 points and 10 rebounds, which is the **2nd-most in WNBA history**.

Player	25Pt/10Reb Dub-Dubs
1. Tina Charles	41
<ol><li>A'ja Wilson</li></ol>	40
<ol><li>Sylvia Fowles</li></ol>	29

And 9 of those 25/10 double-double games came without a single turnover, tops in WNBA history (5 of which were produced in 2024).

Player	25P/10R/0TO Dub-Dubs
1. A'ja Wilson	9
<ol><li>Lauren Jackson</li></ol>	6
<b>Breanna Stewart</b>	6

# **HOLD ON TIGHTLY**

Wilson <u>led the league in 2024 in turnover percentage</u>, producing <u>one</u> <u>of the best turnover percentage rates in WNBA single season history</u> (minimum of 500 minutes played), while playing 374 more minutes than TO% leader Elena Delle Donne played in 2018. Further, Wilson <u>ranks second</u> <u>on the all-time league turnover percentage chart.</u>

In 2025, however, Jewell Loyd is in the No. 2 spot in turnover percentage (minimum 150 minutes).

# **2025 Turnover Percentage Leaders**

Player	Team	TO%	TOs
<ol> <li>Maddy Siegrist</li> </ol>	Dallas	3.817	4
2. Jewell Loyd	Las Vegas	3.844	3
3. Azurá Stevens	Los Angeles	6.618	8

# **2024 Turnover Percentage Leaders**

	Player	Team	TO%	TOs	Minutes
1.	A'ja Wilson	Las Vegas	5.263	48	1307:37
2.	Maddy Siegrist	Dallas	6.150	15	643:45
3.	Nneka Ogwumike	Seattle	8.381	49	1177:05

# **WNBA Single-Season Turnover Percentage Leaders**

Player	Team	Year	TO%	TOs	Minutes
1. E. Delle Donne	Washington	2018	4.891	26	933:31
2. A'ja Wilson	Las Vegas	2024	5.263	48	1307:37
3. E. Delle Donne	Chicago	2015	5.548	36	1031:35

# **WNBA Career Turnover Percentage Leaders**

Player	Team	TO%	TOs	Minutes
1. E. Delle Donne	Chicago/DC	6.523	275	7279:21
<ol><li>A'ja Wilson</li></ol>	Las Vegas	7.980	375	7309:28
3 Shekinna Stricklen	Atlanta/CT/Seattle	9 423	219	6146:12



# A NEW LOW

The Aces finished among the top 3 teams in the league for shooting percentage over the past 4 seasons, including an all-time league third-best 48.6% last season. However, in 2025 the Aces are connecting on the fewest shot attempts since moving to Las Vegas.

# **Field Goal Percentage**

	2018	2019	2020	2021	2022	2023	2024	2025
Las Vegas	.442	.427	.476	.472	.460	.486	.454	.392
Rank	8th	5th	3rd	1st	3rd	1st	2nd	12th

# M'ST 4.5K/4K

Wilson became the 8th player in WNBA history with 4,000 points and 400 blocked shots after swatting her 400th against Seattle on July 10, 2024. She is <a href="thesecond-youngest">the second-youngest</a> (27 years, 337 days) and second-fastest (210 games) to accomplish the feat, behind Lauren Jackson.

She then became the <u>quickest, and second-youngest, player to reach</u> **4,500** <u>points and 400 blocked shots</u>, doing so in 217 games at 28 years and 15 days.

Player	4,000 Points/400 Blocks Milestone Game
<ol> <li>Lauren Jackson</li> </ol>	209
<ol><li>A'ja Wilson</li></ol>	210
<ol><li>Candace Parker</li></ol>	229
Player	4,500 Points/400 Blocks Milestone Game
Player  1. A'ja Wilson	4,500 Points/400 Blocks Milestone Game 217
•	, .

# SILENT BUT DEADLY ASSASSIN

Jackie Young may be quiet off the court, but she is a deadly assassin on it. She connected on a league second-best 44.9% of her 3-pointers in 2023, and now ranks No. 3 in league history for highest 3-point percentage in a season when attempting at least 150 from distance.

# WNBA All-Time Single-Season 3-Point % (Minimum 150 Attempts)

Player	Year	Team	3PM	3PA	3P%
1. Stefanie Dolson	2024	Washington	72	155	44.45
2. Maya Moore	2013	Minnesota	72	159	45.28
3. Jackie Young	2023	Las Vegas	89	198	44.95

# SILENT(ER) AND DEADLIER

Since the start of the 2022 season, Jackie Young ranks 2nd in 3-point field goal percentage among players with a minimum of 200 made 3-pointers.

Player	3P%	3PM	3PA
1. Kelsey Mitchell	39.759	297	747
2. Jackie Young	39.394	221	561
3. Kelsey Plum	39.038	349	894

# **QUAD A**

A'ja Wilson established the fanchise record for scoring average in a season as a rookie and after resetting the record in 2023 and again in 2024, owns the top 4 and 5 of the top 6 season scoring averages in franchise history. She also is the only player in franchise history to average 20+ points in a season on more than one occasion.

Year	PPG
2024	26.9
2025	22.8
2023	22.0
2018	20.7
2020	20.5
2022	20.2
2022	19.5
	2024 2025 2023 2018 2020

### M'ST 4K

A'ja Wilson scored her 4,000th career point in her 198th career game on June 9, 2024, against LA. <u>Only five players in league history have now scored 4,000 points in fewer than 200 games</u> after Arike Ogunbowale hit the milestone three months later. Wilson, who was 27 years and 306 days old on June 9, also became the <u>fourth-youngest</u> to hit the 4K mark (she was later bumped to 5th by Ogunbowale).

Player	4K Points Milestone Game
Arike Ogunbowale	195
Breanna Stewart	196
Diana Taurasi	197
A'ja Wilson	198
Elena Delle Donne	199
Player	Age at 4,000th Point
Lauren Jackson	26 years, 77 days
	27 years, 86 days
•	27 years, 197 days
	27 years, 273 days
A'ja Wilson	27 years, 306 days
	Arike Ogunbowale Breanna Stewart Diana Taurasi A'ja Wilson Elena Delle Donne Player

# **LOW ON RESERVES?**

In the first four years in Las Vegas, in the Bill Laimbeer era, the Aces turned to their bench for points production more than most other teams in the league. And in fact, in 2020 the Aces bench averaged a league-record 35.0 points per game.

Only 7 other teams in WNBA history averaged more than 30 points per game from their reserves.

Two years later, in the Aces first championship season, the bench averaged a league-low 12.9 points. En route to their second championship the 2024 reserves averaged 13.5 points a game, again the fewest in the league. The Aces bench in 2024 scored 15.0 points a game, which was the 4th-fewest in the league and this year's reserves are contributing a league 4th-lowest 18.3 points.

Year	2018	2019	2020	2021	2022	2023	2024	2025
Bench Pts.	23.1	24.2	35.0	25.7	12.9	13.5	15.0	18.3
W Rank	6th	3rd	1st	2nd	12th	12th	9th	10th

# ALL SHE DOES IS WIN, WIN, WIN

Having won the second-most games in league history before turning 25 and shattering the record for most wins before turning 26, Jackie Young last season set a new standard for W victories before age 27 with <u>145 victories</u> <u>before turning 27</u> on September 16, 2024

Looking towards the next milestone, <u>Maya Moore holds the record for wins (164) before turning 28</u>, a number well within Young's reach before September. Young currently ranks 3rd on that list.

	Player	Wins Before 28th Birthday
1.	Maya Moore	164
2.	Mwadi Mabika	158
3.	Jackie Young	150

# THAT'S OFFENSIVE

The Aces have had one of the best offenses in the W since making the move to Vegas. In 2020 they ranked 2nd in the WNBA in OER, and in each of the past 3 seasons they finished 1st, including a league-record 113.0 OER in 2023, and were 2nd in 2024. This year's team has the lowest ranking since moving to Las Vegas.

Year	OER	Rank
2018	102.0	6th
2019	99.1	5th
2020	107.3	2nd
2021	107.1	1st
2022	109.6	1st
2023	113.0	1st
2024	106.1	2nd
2025	99.6	8th



# **ALL RIGHT NOW**

A'ja Wilson has made a living at the free throw line, leading the league in attempts in each of her first 3 seasons in the league, while finishing 2nd in 2021 and 2023 and 3rd in 2022, ranked 1st again last year and is among the tops in the league again in 2025, despite not making a trip to the line in game No. 7.

After finishing no higher than 10th among league leaders over her first eight years in the league, Jewell Loyd jumped from No. 18 in 2022 to first by more than doubling her trips to the line in 2023 and finished second in 2024. However, her attempts from the line have dropped this season.

	2018	2019	2020	2021	2022	2023	2024	<u>2025</u>
Wilson FTA/G							7.2 1st	
	2018	2019	2020	2021	2022	2023	2024	2025

# R-E, R-E-B, R-E-B-O-U-N-D, RE-BOUND

From 2019 through 2023, the Aces recorded 4 of the 5 highest defensive rebounds per game averages in WNBA history. The 2024 Aces moved into the top 10, with the 6th-best average in league history.

This year's team is currently ranked 8th among 2025 teams with a 25.1 defensive rebounds per game average.

Year	Team	DRPG
1. 2021	Las Vegas	31.281
2. 2019	Las Vegas	29.618
3. 2020	Las Vegas	29.273
4. 2023	New York	29.200
5. 2023	Las Vegas	28.675
6. 2024	Las Vegas	28.525

# **HAVE A LITTLE CHARITY**

Since the start of the 2018 season, A'ja Wilson has attempted more than 300 more free throws than her nearest competitor and is trailed in the No. 3 spot by teammate Jewell Loyd.

FTAs Since 201
1,533
1,176
1,054

Wilson is ranked 19th in league history for career free throws attempted and Loyd ranks No. 23 on the all-time list.

Player	Career FTAs
<ol> <li>Diana Taurasi</li> </ol>	2,893
18. Monique Currie	1,546
19. A'ja Wilson	1,533
21. Nneka Ogwumike	1,480
22. Jewell Loyd	1,469

Among all players in league history, Wilson ranks 2nd for trips to the line per game, while Loyd is No. 22

Player	Career FTA/G	FTA	Games
1. Cynthia Cooper-Dyke	7.016	870	124
2. A'ja Wilson	6.551	1533	234
21. Sophia Young-Malcolm	4.422	1331	301
22. Jewell Loyd	4.398	1469	334

# **ALL SHE DOES IS WIN (MORE)**

While it's still early in her WNBA coaching career, not only did Becky Hammon lead the Aces to the their first championship during her inaugural season at the helm and follow that up with back-to-back titles in 2023, but she also boasts the highest winning percentage of any coach in WNBA history for those who have coached at least 75 games.

# Highest Winning %, minimum 50 games coached

Coach	W	L	PCT
Becky Hammon	91	32	.740
Van Chancellor	211	111	.655
Cheryl Reeve	339	180	.653
Carol Ross	58	32	.644
Stephanie White	96	61	.612

Against Atlanta on July 12, 2024, Hammon became the 3rd-fastest in WNBA history to reach 75 wins.

Coach	Games to 75 Wins
<ol> <li>Michael Cooper</li> </ol>	87 (July 24, 2002)
<ol><li>Van Chancellor</li></ol>	95 (June 6, 2000)
3. Becky Hammon	98 (July 12, 2024)

# WNBA 1'K

Before becoming the first player in league history to score 1,000 points in a single season in 2024, A'ja Wilson became the first player in league history to score 1,000 points in a single year when combining regular season and postseason points. She hit the mark against Dallas in the 2023 WNBA Semifinals (9/26/2023). Breanna Stewart got to 1,000 points after that date, and Wilson bumped it up a notch in 2024.

Player	Year	Team(s)	Reg. & Playoff Points
<ol> <li>A'ja Wilson</li> </ol>	2024	Las Vegas	1,149
<ol><li>A'ja Wilson</li></ol>	2023	Las Vegas	1,126
3. Breanna Stewart	2023	New York	1,103
<ol><li>Breanna Stewart</li></ol>	2024	New York	990
<ol><li>Napheesa Collier</li></ol>	2024	Minnesota	979

# **DOUBLE SAWBUCKS**

Keeping with the theme of combining regular season and playoff games, A'ja Wilson in 2023 produced more 20+ point games in a single year than any WNBA player in history. She then upped that record in 2024 after posting 34 games with 20 or more points during the regular season and 4 in playoff games.

Player	Year	Team(s)	20+ Pt Games
1. A'ja Wilson	2024	Las Vegas	38
<ol><li>A'ja Wilson</li></ol>	2023	Las Vegas	34
3. Breanna Stewart	2023	New York	31

A'ja Wilson not only led the WNBA in scoring in 2024, she broke the WNBA record for season scoring average and points scored, while becoming the first W player in history to score 1'000 points in a single season.

Player	Year	Team	PPG
<ol> <li>A'ja Wilson</li> </ol>	2024	Las Vegas	26.9
12. Diana Taurasi	2006	Phoenix	25.3
3. Jewell Loyd	2023	Seattle	24.7
Player	Year	Team	Points
Player 1. A'ja Wilson		Team Las Vegas	Points 1'021
•	2024		



# **IN USE**

A'ja Wilson's 2024 usage rating (the percentage of a team's possessions that a player impacts) of 32.16 was the <u>9th highest in league history</u>. None of the 8 players ahead of her had amazingly efficient offensive seasons. Most of the offensive efficiency ratings (OER) and offensive win shares (OWS) listed are above average to good, but there is nothing great about these performances.

A'ja Wilson's OER and OWS <u>lapped the field on the chart</u>. She impacted an ungodly amount of her team's possessions, and did it at an M'VP level that had never been seen before.

Player	Team(s)	Year	UR	OER	ows
1. Angel McCoughtry	Atlanta	2011	35.7	104	2.8
2. Angel McCoughtry	Atlanta	2013	35.0	99	2.3
3. Angel McCoughty	Atlanta	2012	34.9	102	1.8
4. Betty Lennox	Miami/Minn.	2002	33.6	84	-1.1
5. Chamique Holdsclaw	Washington	2002	33.3	108	2.9
6. Jewell Loyd	Seattle	2023	32.9	104	2.6
7. Angel McCoughtry	Atlanta	2015	32.8	103	3.0
8. Riquna Williams	Tulsa	2013	32.3	108	2.5
9. A'ja Wilson	Las Vegas	2024	32.2	119	7.0

**OER**: an estimate of points produced per 100 possessions **OWS**: an estimate of the number of wins contributed by a player due to offense

# **NEVER BEEN DONE BEFORE**

A'ja Wilson wrapped her 2024 season as the first player in WNBA or NBA history to to lead the league in total points, rebounds and blocked shots in a single season (blocks became an official NBA stat in 1973-74).

Only 3 times in WNBA history has the same player led in 2 of the 3 categories (including Wilson with rebounds and blocked shots in 2022).

# **CALCIUM EFFICIENT**

A'ja Wilson shattered the league-record with 20 consecutive games of 20 or more points from Aug. 28, 2023, through June 27, 2024.

# **WNBA Record 20-Point Game Streaks**

Player	Games	Streak Start	Streak End
<ol> <li>A'ja Wilson</li> </ol>	20	Aug. 28, 2023	June 27, 2024
2. Diana Taurasi	13	July 22, 2006	May 19, 2007
3. Breanna Stewart	12	June 29, 2017	Aug. 5, 2017
Arike Ogunbowale	12	Sept. 10, 2023	June 13, 2024

# ON HER A'GAME

Per <u>Her Hoops Stats</u>, A'ja Wilson scored 20 or more points 34 times in 2024, or 89.5% of her games, finishing with the highest percentage of 20-point games in a season in league history.

		20	0+ Point	Total	
Player	Team	Year	Games	Games	PCT
<ol> <li>A'ja Wilson</li> </ol>	Las Vegas	2024	34	38	89.5
<ol><li>Diana Taurasi</li></ol>	Phoenix	2008	26	34	76.5
<ol><li>Diana Taurasi</li></ol>	Phoenix	2006	26	34	76.5
4. Arike Ogunbowale	Dallas	2024	28	38	73.7
<ol><li>A'ja Wilson</li></ol>	Las Vegas	2023	29	40	72.5

# FOR THE RECORD

A few of the WNBA single-season records Wilson rewrote in 2024...

Player	Team	Year	Points
1. A'ja Wilson	Las Vegas	2024	1'021
2. Jewell Loyd	Seattle	2023	939
Player	Team	Year	PPG
1. A'ja Wilson	Las Vegas	2024	26.868
2. Diana Taurasi	Phoenix	2006	25.294
Player	Team	Year	Rebounds
1. A'ja Wilson	Las Vegas	2024	451
2. Angel Reese	Chicago	2024	446
12 Las Vagas val es	Angolog Llung 11 2	025	

# LOOK AT ALL THE PEOPLE HERE TONIGHT

Over the past two seasons, the Aces have been rewriting their home attendance record books, and in 2024 made WNBA history by becoming the first team in the league to sell out 100% of their home games in a season. The Aces sold out their entire season ticket membership inventory for the 2025 season last August—the earliest any team had ever done so.

- The Aces have sold out 28 straight home games, dating to Game 1 of the 2023 WNBA Finals.
- On July 2, 2024, there were 20,366 in attendance at T-Mobile Arena, which was the fifth-most attended game in WNBA regular season history and the most since 1999.
- The franchise-high 20,366 fans at T-Mobile Arena against Indiana on July 2 eclipsed the previous regular season record of 17,406, set on Sept. 10, 2023, when the Aces played host to the Mercury.
- Prior to this season, the top 10 attendance marks for Las Vegas Aces games played at Michelob ULTRA Arena came in 2024. However, the first two games at MUA in 2025 have jumped to the top of the MUA list.
- After seeing attendance averages hit no higher than 5,606 over their first four seasons in Las Vegas, the Aces upped their average to 9,551 fans per game in 2023, and surpassed that number in 2024 with an average of 11,283 over their 20 regular season home games.
- The Aces sold out of their 2024 season-ticket memberships in early March and had 7 full sellouts by the third week in April, breaking the Las Vegas record of 6 regular season sellouts set in 2023.
- The Aces sold out of their 2025 season-ticket memberships in August 2024, the earliest any W team had ever done so.
- The attendance mark of 10,431 against Connecticut on Sept. 15 is the largest crowd ever for an Aces game at Michelob ULTRA Arena.
- The Las Vegas Aces have welcomed 10,000 or more fans at 35 home games since arriving in the Valley in 2018—3 of which came in 2022, 9 were in 2023 and 23 in 2024.
- On Sept. 13, 2023, the Aces rewrote their playoff attendance record since arriving in Las Vegas with 12,927 fans at T-Mobile Arena for their first game of the First Round against the Sky. The franchise high for a playoff game is 16,012, set Oct. 3, 2008, when the San Antonio Stars hosted the Detroit Shock in the Finals.
- On Oct 8, 2023, against New York, the Aces welcomed the most fans ever to attend a playoff game in Michelob ULTRA Arena (10,300). That mark has since been eclipsed numerous times.
- The Aces ranked 1st in the W in attendance in 2023 with the help of 6 sold out games and 3rd in 2024 after 20 sellouts. The Aces also sold out 2 playoff games in 2024.

**Top 10 Attended Games Since Moving to Las Vegas** 

Date	Opponent	Attendance
1. July 2, 2024	Indiana#	20,366
2. Sept. 3, 2024	Chicago#	18,394
3. Sept. 10, 2023	Phoenix#	17,406
4. Sept. 13, 2023	Chicago#*	12,927
5. May 23, 2025	Washington	10,509
6. May 30, 2025	Los Angeles	10,504
7. Sept. 15, 2024	Connecticut	10,431
8. Aug. 21, 2024	Minnesota	10,429
9. June 15, 2024	New York	10,424
10. May 14, 2024	Phoenix	10,419

<sup>\*</sup> Playoff Game # Played in T-Mobile Arena



DATE	OPP	H/A	W/L	SCORE	HOME REC	ROAD REC	Overall Record	ACES HIGH	PTS	ACES HIGH	REB	ACES HIGH	AST	OPP HIGH	PTS	ATTEND
5/17	NYL	А	L	92-78	0-0	0-1	0-1	Wilson	31	Wilson	16	Young	5	Stewart	25	17,344
5/20	CON	А	W	87-62	0-0	1-1	1-1	Wilson	22	Wilson	10	Gray, Wilson	4	Charles	20	8,179
5/23	WAS	Н	W	75-72	1-0	1-1	2-1	Young	25	Wilson	12	Wilson	5	Citron	19	10,509
5/25	SEA	А	L	102-82	1-0	1-2	2-2	Wilson	15	Kitley, Wilson	5	Wilson	4	Ogwumike	23	10,634
5/30	WAS	Н	W	96-81	2-0	1-2	3-2	Wilson	35	Wilson	13	Wilson	6	Plum	17	10,504
6/1	SEA	А	W	75-70	2-0	2-2	4-2	Wilson	19	Loyd, Stokes, Wilson	7	Gray	6	Williams	20	10,201
6/7	GSV	А	L	95-68	2-0	2-3	4-3	Wilson	17	Loyd, Wilson	6	Young	3	Thornton	22	18,064
6/11	LAS	Н														
6/13	DAL	Н														
6/15	PHX	Н														
6/17	MIN	А														
6/20	SEA	Н														
6/22	IND	Н														
6/25	CON	Н														
6/26	WAS	Н														
6/29	PHX	А														



# **HEAD COACH BECKY HAMMON**



Las Vegas Aces President Nikki Fargas announced on December 31, 2021, that the team hired San Antonio Spurs assistant and 6-time WNBA All-Star Becky Hammon as the team's head coach.

Hammon rewarded the Aces less than nine months later with the fanchise's first WNBA Championship.

She repeated that feat in her second season, helping the Aces become the first team to claim back-to-back WNBA titles in more than 20 years.

While the Aces 3-peat bid fell short in Hammon's third season, the injury-hampered team still advanced to the

WNBA Semifinals and finished fourth in league play.

In her first three years with the Aces, Las Vegas tallied a 77-29 (.726) mark in the regular season, 19-6 (.760) in playoff games and also captured the 2022 Commissioner's Cup crown.

The seeds for Hammon's hiring were originally sewn when the Aces retired her jersey on September 13, 2021. That ceremony served as the culmination of the franchise's 25th anniversary alumni initiative, which saw the Aces embrace their Utah and San Antonio roots, and celebrate the players who helped build the franchise and the league from the ground up. Las Vegas owner Mark Davis spent time with Hammon and her family that week, and walked away understandably impressed.

Hammon played 16 seasons in the WNBA, including her final eight in San Antonio, where she led the franchise to its first finals appearance in 2008.

On August 5, 2014, Spurs head coach Gregg Popovich hired Hammon as a full-time assistant making her the first woman in NBA history to hold that position.

Since that time, Hammon continued to accumulate coaching 'firsts' in the NBA. On July 3, 2015, she became the first woman to serve as head coach in the NBA's Summer League where she led the Spurs to the league title.

Less than a year later, Hammon became the first woman to be part of an All-Star coaching staff, and on December 30, 2020, following Popovich's ejection in San Antonio's game against Los Angeles, Hammon took over on the bench, becoming the first woman acting head coach in the history of the NBA.

A member of the league's 15th, 20th and 25th anniversary teams, Hammon went undrafted in 1999 following her All-American career at Colorado State. She signed with New York as a free agent that same year, helping the team to WNBA Finals appearances in three of her first four years in the Big Apple.




The Rapid City, South Dakota native earned her first All-Star nod in 2003, and represented New York on the Eastern Conference squad in 2005 and 2006 as well.

Following the 2006 season, New York traded Hammon to San Antonio. In her first year in silver and black, she posted what were then career highs in scoring (18.8 ppg), and assists (5.0) while earning another trip to the WNBA All-Star Game. As a team, the Silver Stars made their first appearance in the postseason since 2002, falling to Phoenix in the Western Conference Finals.

In 2008, Hammon led San Antonio to its first trip to the WNBA Finals where they fell to Detroit. The Silver Stars made the playoffs in each of her seven full seasons with the team, and Hammon once again was named to the All-Star team in 2009 and 2011.

She retired as the franchise leader in assists per game (5.1) and scoring average (15.6), and the WNBA leader in career free throw percentage (89.7).

Hammon, who was inducted into the Naismith Memorial Hall of Fame on Aug. 12, 2023, was inducted into the Women's Basketball Hall of Fame in 2022, the Colorado Sports Hall of Fame in 2015 and the San Antonio Sports Hall of Fame in 2018.



# **HEAD COACH BECKY HAMMON**



Colorado State (1995-99)		WNBA (1999-2014)	
All-American	1997, 1998, 1999	New York Liberty	1999-2006
NCAA Sweet Sixteen	1999	San Antonio Stars	2007-14
NCAA Second Round	1996, 1998		
WAC Mountain Division Player of the Year	1997-98, 1998-99	All-Star	2003, 2005-07, 2009, 2011
WAC Pacific Division Player of the Year	1996-97	All-WNBA First Team	2007, 2009
WAC Tournament MVP	1996	All-WNBA Second Team	2005, 2008
WAC Freshman of the Year	1995-96	WNBA Assists Leader	2007
WAC All-Time Leading Scorer	2,740 points, 1995-99	WNBA 15th Anniversary Team	2011
WAC Single-Season Scoring Leader	824 points, 1998-99	WNBA 20th Anniversary Team	2016
WAC Single-Season Made 3-Pointers Leader	114, 1998-99	WNBA 25th Anniversary Team	2021
No. 25 Retired by Colorado State	January 22, 2005	WNBA Finals	1999, 2000, 2002, 2008
Coaching Career (2014-present)		No. 25 Retired by San Antonio	June 25, 2016
San Antonio Spurs Assistant (NBA)	2014-22	No. 25 Retired by Las Vegas	September 13, 2021
Las Vegas Aces (WNBA)	2022-present		
		Halls of Fame	
WNBA Champion	2022, 2023	Naismith Memorial Basketball Hall of Fame	2023
Coach of the Year	2022	San Antonio Sports Hall of Fame	2018
Coach of the Month	Sept. 2024, June 2023, May 2022	Colorado Sports Hall of Fame	2015
Commissioner's Cup Champion	2022		

# **WNBA HEAD COACH RECORD**


		REG SE	ASON	WNBA	PLAYO	OFFS	
TEAM	YEAR	W-L	PCT	FINISH	W-L	PCT	NOTES
Las Vegas Aces	2022	26-10	.722	1st	8-2	.800	WNBA Champion, Commissioner's Cup Champion, regular season No. 1
Las Vegas Aces	2023	34- 6	.850	1st	8-1	.875	WNBA Champion, regular season No. 1
Las Vegas Aces	2024	27-13	.675	4th	3-3	.500	WNBA Semifinals
Las Vegas Aces	2025	4-3	.571				
Totals	4 Seasons	91-32	.739		19-6	.760	2 WNBA championships, 1 Commissioner's Cup championship

# **NBA ASSISTANT COACH RECORD**

	REG SEAS	ON		NBA F	PLAYOFF	S	
TEAM	YEAR	W-L	PCT	CONF	W-L	PCT	NOTES
San Antonio	2014-15	55-27	.671	6th	3-4	.429	Western Conference First Round
San Antonio	2015-16	67-15	.817	2nd	6-4	.600	Western Conference Semifinals
San Antonio	2016-17	61-21	.744	2nd	8-8	.500	Western Conference Finals
San Antonio	2017-18	47-35	.573	7th	1-4	.250	Western Conference First Round
San Antonio	2018-19	48-34	.585	7th	3-4	.429	Western Conference First Round
San Antonio	2019-20	32-39	.451	11th	-		-
San Antonio	2020-21	33-39	.458	10th	-		-
San Antonio	2021-22	34-48	.415	10th	-		-
Totals	8 Years	377-258	.594		21-24	.467	

	WNBA STATISTICS																											
											V	NDF	1 3 17	41131	163													
YEAR	TM	G	GS	MP	FG	FGA	FG%	3P	3PA	3P%	2P	2PA	2P%	eFG%	FT	FTA	FT%	OR	DR	REB	RPG	Α	S	В	TO	PF	PTS	PPG
1999	NYL	30	0	202	27	64	.422	11	38	.289	16	26	.615	.508	15	17	.882	2	17	19	0.6	17	6	0	24	27	80	2.7
2000	NYL	32	16	835	119	252	.472	52	141	.369	67	111	.604	.575	61	69	.884	19	45	64	2.0	58	29	1	62	55	351	11.0
2001	NYL	32	0	619	90	197	.457	42	111	.378	48	86	.558	.563	40	51	.784	10	42	52	1.6	51	27	1	48	46	262	8.2
2002	NYL	32	1	659	87	197	.442	44	114	.386	43	83	.518	.553	38	56	.679	18	50	68	2.1	54	25	0	55	49	256	8.0
2003	NYL	11	2	257	50	87	.575	23	49	.469	27	38	.711	.707	39	41	.951	1	20	21	1.9	18	10	1	27	13	162	14.7
2004	NYL	34	34	1130	153	354	.432	57	170	.335	96	184	.522	.513	97	116	.836	17	101	118	3.5	150	58	2	118	73	460	13.5
2005	NYL	34	34	1165	145	336	.432	65	178	.365	80	158	.506	.528	118	131	.901	20	94	114	3.4	146	60	2	107	77	473	13.9
2006	NYL	22	20	674	107	252	.425	37	108	.343	70	144	.486	.498	72	75	.960	6	60	66	3.0	81	29	3	65	46	323	14.7
2007	SAS	28	27	934	179	402	.445	74	183	.404	105	219	.479	.537	95	102	.931	8	69	77	2.8	140	23	5	114	51	527	18.8
2008	SAS	33	33	1101	171	438	.390	77	220	.350	94	218	.431	.478	163	174	.937	13	78	91	2.8	161	43	7	104	60	582	17.6
2009	SAS	31	31	1049	200	447	.447	76	206	.369	124	241	.515	.532	128	142	.901	25	78	103	3.3	156	49	12	111	54	604	19.5
2010	SAS	32	32	1075	159	360	.442	69	177	.390	90	183	.492	.538	97	101	.960	16	77	93	2.9	172	36	8	108	61	484	15.1
2011	SAS	33	33	1050	176	400	.440	75	193	.389	101	207	.488	.534	99	111	.892	5	91	96	2.9	192	49	7	119	51	526	15.9
2012	SAS	33	33	998	160	363	.441	80	184	.435	80	179	.447	.551	85	97	.876	9	74	83	2.5	176	31	6	106	37	485	14.7
2013	SAS	1	1	12	1	3	.333	0	1	.000	1	2	.500	.333	0	0		0	1	1	1.0	1	0	0	3	0	2	2.0

# **KIERSTAN BELL • No. 1**



# Forward • 6-1 • Florida Gulf Coast '22 • 4th Year

# **2023 (LAS VEGAS)**

- Won WNBA Championship.
- Scored in double figures 3 times, including a career-high 15 points on Aug. 1.
- Saw action in 8 playoff contests and scored a high of 4 points vs. Dallas on Sept. 29.

# **2022 (LAS VEGAS)**

- Won WNBA Championship
- In the playoffs, scored a career playoff-high 11 vs. Phoenix on Aug. 20.

# **COLLEGIATE HIGHLIGHTS** (FLORIDA GULF COAST/OHIO STATE)

- Named ASUN Player of the Year as a sophomore.
- First player in program history to record a 20-20 game (24 points, 20 rebounds) in FGCU debut vs Davidson on Nov. 30, 2020.
- 2021, 2022 All-American honorable mention.
- 2-time Becky Hammon Mid-Major Player of the

Transferred to Florida Gulf Coast after playing as a freshman for Ohio State, where she listed as an All-Big Ten honorable mention and named to the Big Ten All-Freshmen Team.

# **GO TO KIERSTAN BELL'S COMPLETE BIO ONLINE**

Online bio includes items such as expanded WNBA statistics, more notes, college and international statistics, and more!

RECORD WITHOUT													
	Games	Record	Record										
Year	Missed	With	Without										
2022	15	18-3	8-7										
2023	4	31-5	3-1										
2024	34	6-0	21-13										
2025	1	2-3	2-0										
Totals	54	57-11	34-21										

# WNBA CAREER HIGHLIGHTS 2022 & 2023 WNBA Champion.

# **2025 (LAS VEGAS)**

# **2024 (LAS VEGAS)**

Was injured early on and played in just 6 games during the regular season and saw action in one game in the postseason.

	WNBA RANKINGS												2025 REGULAR SEASON HIGHS						
	PPG	RPG	APG	SPG	BPG	MPG	FG%	3G%	FT%	PTS	3	2x,		May 23					
2022										REBS	2	@	New York	May 17					
2023										ASTS	1	3х,	last at Golden State	June 7					
2024										STLS	1	@	Connecticut	May 20					
2025					35*					BLKS	1	@	Connecticut	May 20					
										MINS	12:36	@	Connecticut	May 20					

					SFA	SON H	IGHS						C	AREE	R REGULAR SE	ASON HIGHS
	PTS	REBS	ASTS	STLS	BLKS	MIN	FGM	FGA	3PM	ЗРА	FTM	FTA	PTS	15	Atlanta	Aug. 1, 2023
2022	12	5	2	1	1	15:48	4	6	2	4	2	2	REBS ASTS	5	<ul><li>@ Connecticut</li><li>Dallas</li></ul>	June 8, 2023 Sept. 19, 2024
2023	15	5	2	2	2	19:24	5	9	3	6	2	2	STLS	2	2x. Last vs. New Yor	' '
2024 2025	12	4	5	0	0	24:12 12:36	4	11	3	6	1	2	BLKS	2	Los Angeles	May 27, 2023
2025	3	2	1	1	1	12:30	1	3	1	3	U	U	MINS	24:12	Dallas	Sept. 19, 2024

N	MILESTONES F	REACHED			UPCOMING	MILESTONE	S	
Mark	Opponent	Date	Game #	Mark	Category	Current	Needs	
1st Point	Phoenix	5/21/2022	5	200	Points	184	16	
				100	Rebounds	86	14	

•	10+ RE	BOUND	S & ASSISTS GAMES			10+ POINT GAMES
	REB	ASTS	DUB-DUBS	SCORIN	NG	
YEAR	10+	10+	PT/REB	YEAR	10+	20+
2022	0	0	0	2022	1	0
2023	0	0	0	2023	3	0
2024	0	0	0	2024	1	0
2025	0	0	0	2025	0	0
Totals	0	0	0	Totals	4	0

									CA	REER	REG	:UL/	AR S	EASO	N S	ΤΑΤ	ISTIC	CS										
YEAR	TM	G	GS	MP	FGM	FGA	FG%	3PM	3PA	3P%	2PM	2PA	2P%	eFG%	FT	FTA	FT%	OR	DR	REB	RPG	Α	S	В	то	PF	PTS	PPG
2022	LVA	21	1	121	10	33	.303	3	22	.136	7	11	.636	.348	4	4	1.000	4	15	19	0.9	7	2	3	5	10	27	1.3
2023	LVA	36	0	424	53	153	.346	20	82	.244	33	71	.465	.412	6	10	.600	14	42	56	1.6	18	15	5	14	47	132	3.7
2024	LVA	6	0	43	6	16	.375	4	8	.500	2	8	.250	.500	1	2	.500	1	5	6	1.0	5	0	0	1	5	17	2.8
2025	LVA	5	0	35	3	11	.273	2	9	.222	1	2	.500	.364	0	0		0	5	5	1.0	3	1	2	0	0	8	1.6
Career		68	1	623	72	213	.338	29	121	.240	43	92	.467	.406	11	16	.688	19	67	86	1.3	33	18	10	20	62	184	2.7

# **CRYSTAL BRADFORD • No. 8**



# Forward • 6-0 • Central Michigan '15 • 3rd Year

# 2021 (ATLANTA)

Contributed 8.8 ppg and 3.8 rpg, while shooting 42.9% from the field over 24 games before being sidelined by a right foot injury on Aug. 24, 2021.

# 2015 (LOS ANGELES)

Saw action in 15 games as a rookie and averaged 2.7 ppg and 1.3 rpg.

# **OFFSEASON PLAY**

- Has extensive international experience competing in China, Finland, Israel, Poland and Turkey.
- Finished in third place in the 2025 AU overall standings; set an AU single-game record with 10 3-pointers (10-20 3pt FGs).
- Before returning to the United States to play in the 2025 AU season, she competed in China for the 2024-25 Shanghai Sharks, for whom she posted averages of 17.7 ppg, 12.4 rpg and shot 56.5% from the field over 18 games.

# **COLLEGIATE HIGHLIGHTS**

- Left Central Michigan as CMU's all-time leader in points (2,006), rebounds (1,140), field goals made (805) and blocked shots (177).
- Was the first CMU player to be drafted into the
- Earned 2013 Mid-American Conference Tournament MVP honors after leading Central Michigan to the championship and its first NCAA Tournament berth since 1984.

# **USA BASKETBALL**

Earned a gold medal with the 2013 USA World University Games Team in Kazan, Russia.

### PERSONAL

Hails from Detroit, Michigan.

# WNBA CAREER HIGHLIGHTS

Selected No. 7 by the Los Angeles Sparks in the 2015 WNBA Draft.

# **2025 (LAS VEGAS)**

2023 (LOS ANGELES - PRESEASON)

Played in one preseason game for Los Angeles in 2023 and was waived prior to the start of the season.

					WNB	A RANI	KINGS	}						2025	RE	GULAR SEASO	N HIGHS
	PPG	RPG	Al	PG	SPG	BPG	i N	/IPG	FG%	3	3G%	FT%	PTS	2	2x,	last vs Washington	May 25
2015			-										REBS	3	@	Golden State	June 7
2021			-		16						29		ASTS	1	@	Golden State	June 7
2025			-										STLS	2	@	Connecticut	May 20
													BLKS	0			
													MINS	8:23	@	Connecticut	May 20
					SEA	SON H	IGHS						С	AREE	R R	EGULAR SEAS	ON HIGHS
	PTS	REBS	ASTS	STLS	BLKS	MIN	FGM	FGA	3PM	3PA	FTM	FTA	PTS	17	@	Seattle	July 2, 2021
2015	9	5	2	2	2	25:38	3	10	2	5	2	3	REBS	8	@	Los Angeles	Aug. 17, 2021
2021	17	8	7	4	2	32:55	7	15	4	7	4	7	ASTS	7	@	Seattle	July 2, 2021
2025	2	3	1	1	0	8:23	1	2	0	1	0	0	STLS	4	2x,		July 2, 2021

M	<b>ILESTONES</b> R	EACHED			UPCOMING	MILESTONE	S
Mark	Opponent	Date	Game #	Mark	Category	Current	Needs
1st Point	New York	7/22/2015	1	300	Points	256	44
100th Point	@ Minnesota	6/6/2021	23	200	Rebounds	116	84
100th Rebound	@ Los Angeles	8/19/2021	37	50	Assists	44	6

•	10+ RE	BOUND	S & ASSI	STS GAMES
	REB	ASTS	DUB-DUBS	
YEAR	10+	10+	PT/REB	
2015	0	0	0	
2021	0	0	0	
2025	0	0	0	
Totals	0	0	0	

		10+ P	DINT GAMES
SCORIN	IG		
YEAR	10+	20+	
2015	0	0	
2021	9	0	
2025	0	0	
Totals	9	0	

2

3x, Last vs. Phoenix

32:55 @ Los Angeles

BLKS

MINS

									CA	REER	REG	:UL	AR S	EASO	N ST	TAT	ISTI	cs										
YEAR	TM	G	GS	MP	FGM	FGA	FG%	3РМ	3PA	3P%	2PM	2PA	2P%	eFG%	FTM	FTA	FT%	OR	DR	REB	RPG	Α	S	В	то	PF	PTS	PPG
2015	LAS	15	1	142	15	54	.278	6	26	.231	9	28	.321	.333	5	7	.714	4	16	20	1.3	7	6	2	5	20	41	2.7
2021	ATL	24	9	440	82	191	.429	29	81	.358	53	110	.482	.505	18	39	.462	31	60	91	3.8	36	28	9	23	56	211	8.8
2025	LVA	4	0	24	2	6	.333	0	2	.000	2	4	.500	.333	0	0		2	3	5	1.3	1	2	0	1	3	4	1.0
Career		43	10	606	99	251	.394	35	109	.321	64	142	.451	.464	23	46	.500	37	79	116	2.7	44	36	11	29	79	256	6.0

Aug. 21, 2021 Aug. 17, 2021

# **DANA EVANS • No. 11**



# Guard • 5-6 • Louisville 2021 • 5th Year

# 2023 (CHICAGO)

 Checked in for 38 of 39 games played and contributed 9.0 ppg and 3.0 apg en route to finishing third in the 2023 WNBA Sixth Player of the Year voting.

# 2022 (CHICAGO)

• Scored her career-high 24 points in her first career start to open the 2022 campaign.

# 2021 (DALLAS & CHICAGO)

- Traded to Chicago on 6/2/21, after averaging 4 minutes a game, more than doubled her playing time after the move to Chicago to 8.6 minutes and went from 0.8 ppg to 3.9 ppg and 0.5 apg to 1.2 apg.
- Saw action in 6 games for Dallas, 22 for Chicago.

# **OFFSEASON**

 Spent her first WNBA offseason playing in Hungary and since then has competed for Besiktas in the Turkish Super League, as well as the EuroCup (2022-23 through 2023-24).

# COLLEGIATE HIGHLIGHTS (LOUIS-VILLE)

- A two-time All-American
- 2020 and 2021 ACC Player of the Year
- 2019 ACC Sixth Player of the Year
- 2018 ACC All-Freshman Team
- Averaged 12.7 ppg, 2.4 rpg and 3.9 apg over 135 games.

# **PERSONAL**

Hails from Gary, Indiana.

R	ECORD	WITH	OUT
	Games	Record	Record
Year	Missed	With	Without
2021	2	14-15	2-0
2022	3	24-9	2-1
2023	1	17-22	1-0
2024	1	12-27	1-0
2025	0	4-3	0
Totals	7	71-76	6-1

# **WNBA CAREER HIGHLIGHTS**

- 2021 WNBA Champion
- 2021 WNBA All-Rookie Team.
- Selected No. 13 overall (first in the second round) by Dallas in the 2021 WNBA Draft.

# **2025 (LAS VEGAS)**

•

# 2024 (CHICAGO)

 Saw 12 starts in 2024 and posted 7.2 ppg and 2.4 apg

# DANA EVANS • No. 11

				<b>WNBA</b>	RANKIN	NGS					2025	REG	SULAR SEAS	ON HIGHS
	PPG	RPG	APG	SPG	BPG	MPG	FG%	3G%	FT%	PTS	10	@	New York	May 17
2021										REBS	2		Washington	May 23
2022										ASTS	3	3x,	last @ Seattle	June 1
2023			25						19	STLS	1	2x,	last @ Seattle	June 1
2024			33					19		BLKS	1	@	New York	May 17
2025								4		MINS	22:49	@	Connecticut	May 20

					SEA	SON HI	GHS					
	PTS	REBS	ASTS	STIS	BLKS	MIN	FGM	FGA	3PM	3PA	FTM	FTA
2021	14	3	4	2	1	18:43	4	7	2	3	4	4
2022	24	4	5	4	1	35:15	9	17	3	7	4	5
2023	23	4	8	3	2	33:47	8	16	4	6	9	9
2024	15	4	6	5	1	34:44	7	16	4	6	10	10
2025	10	2	3	1	1	22:49	4	9	2	5	2	4

C	AREE	R RI	EGULAR SE	ASON HIGHS
PTS	24		Los Angeles	May 6, 2022
REBS	4	6x,	last vs Dallas	Sept. 8, 2024
ASTS	8	2x,	last vs Seattle	Aug. 22, 2023
STLS	5		Los Angeles	May 30, 2024
BLKS	2		Indiana	June 15, 2023
MINS	35:15		Los Angeles	May 6, 2022

MILESTONES REACHED									
Mark	Opponent	Date	Game #						
1st Point	Seattle	5/22/2021	2						
100th Point	Los Angeles	5/6/2022	30						
500th Point	Seattle	8/22/2023	94						
100th Assist	@ Los Angeles	6/9/2023	70						
100th Rebound	New York	6/4/2024	109						

UPCOMING MILESTONES									
Mark	Category	Current	Needs						
1,000	Points	913	87						
300	Assists	298	2						

•	10+ RE	BOUND	S & ASSI	STS GAMES
	REB	ASTS	DUB-DUBS	
YEAR	10+	10+	PT/REB	
2021	0	0	0	
2022	0	0	0	
2023	0	0	0	
2024	0	0	0	
2025	0	0	0	
Totals	0	0	0	

10+ POINT GAMES								
SCORING								
YEAR	10+	20+						
2021	1	0						
2022	4	1						
2023	14	3						
2024	17	0						
2025	1	0						
Totals	37	4						

									CA	REER	REG	ULA	AR S	EASO	N S	ΤΑΤ	ISTIC	CS										
YEAR	TM	G	GS	MP	FGM	FGA	FG%	3PM	3PA	3P%	2PM	2PA	2P%	eFG%	FT	FTA	FT%	OR	DR	REB	RPG	Α	S	В	то	PF	PTS	PPG
2021	TOT	29	0	221	27	79	.342	18	45	.400	9	34	.265	.456	23	26	.885	1	10	11	0.4	30	5	1	17	21	95	3.3
2021	DAL	6	0	24	1	6	.167	1	3	.333	0	3	.000	.250	2	2	1.000	0	0	0	0.0	3	0	0	4	3	5	0.8
2021	CHI	23	0	197	26	73	.356	17	42	.405	9	31	.290	.473	21	24	.875	1	10	11	0.5	27	5	1	13	18	90	3.9
2022	CHI	33	1	378	49	130	.377	22	67	.328	27	63	.429	462	22	25	.880	5	22	27	0.8	41	10	3	27	29	142	4.3
2023	CHI	39	1	837	116	322	.360	42	143	.294	74	179	.413	.425	76	89	.854	7	40	47	1.2	118	27	4	61	45	350	9.0
2024	CHI	39	12	743	95	252	.377	41	109	.376	54	143	.378	.458	48	50	.960	5	38	43	1.1	94	26	5	53	48	279	7.2
2025	LVA	7	0	134	16	48	.333	9	18	.500	7	30	.233	.427	6	10	.600	3	1	4	0.6	15	2	1	4	9	47	6.7
Career		147	14	2313	303	831	.365	132	382	.346	171	449	.381	.444	175	200	.875	21	111	132	0.9	298	70	14	162	152	913	6.2

# **CHELSEA GRAY • No. 12**



# Point Gawd • 5-11 • Duke '13 • 10th Year

- Averaged 13.1 ppg and 7.3 apg in the first 3 Finals games.
- Recorded the franchise's 2nd triple-double, the 1st for points-rebounds-assists, with 22 points, 11 rebounds and 11 assists against New York on Aug. 17.
- Notched a franchise-record 10 points-assists double-doubles on the year.

# **2023 (LAS VEGAS)**

- Won her 2nd WNBA Championship.
- Won WNBA Championship
- Named WNBA Finals MVP (18.3 ppg, 3.0 rpg, 6.0 apg, 58.5 FG%, 45.0 3G%)
- Named WNBA Commissioner's Cup MVP (19 points, 4 rebounds, 5 assists)
- Finished 21st in the league in scoring, 4th in assists, 17th in field goal percentage, 4th in free throw percentage, 4th in steals, and 22nd in minutes)

# **2021 (LAS VEGAS)**

Set or tied 3 franchise assist records—14 in a game vs. Lynx, Sept. 8; 10 in a half and 7 in a quarter vs. Fever, May 28

# 2019 (LOS ANGELES)

- Recorded the 8th triple-double in WNBA regular season history, July 7 (13-pt, 10-reb, 13-asst vs. Washington).
- Set franchise mark with 20 points in a quarter, August 29 vs. Indiana-2nd most points scored in a quarter in W history

# 2017 (LOS ANGELES)

3-point field goal percentage (.482) was highest in team history and 7th highest in WNBA history for players with 50+ attempts

# 2014 (CONNECTICUT)

Sat out season rehabbing right knee injury suffered senior year at Duke.

### INTERNATIONAL HIGHLIGHTS

- 2024 Olympic gold medalist; led the USA and ranked 8th among the 12-team field for assists (5.2 apg).
- 2020 Olympic gold medalist
- 2022 World Cup gold medalist

# **COLLEGIATE HIGHLIGHTS**

- 2-time All-American
- 2013 ACC Co-Player of the Year
- Set program record for assists in a season (201) as a sophomore

# **HIGH SCHOOL HIGHLIGHTS**

- 2010 California Miss Basketball
- 2010 Gatorade Player of the Year selection

# **GO TO CHELSEA GRAY'S COMPLETE BIO ONLINE**

Online bio includes items such as expanded WNBA statistics, more notes, college, international and USA Basketball statistics, and

# **RECORD WITHOUT**

	Games	Record	Record
Year	Missed	With	Without
2014	34	0-0	13-21
2015	0	15-19	0-0
2016	1	25-8	1-0
2017	0	26-8	0-0
2018	0	19-15	0-0
2019	0	22-12	0-0
2020	0	15-7	0-0
2021	0	24-8	0-0
2022	1	25-10	1-0
2023	0	34- 6	0-0
2024	13	20- 7	7-6
2025	0	4-3	0-0
Totals	48	229-103	22-27

### **SEASON HIGHS** PTS RERS ASTS STIS BLKS MIN **FGM** FGΔ **3PM** FTM FΤΔ 3PA 2015 16 9 7 3 25:48 6 11 4 5 5 6 2 2016 23 6 8 3 1 36:30 8 10 2 3 6 7 47:51 2017 25 10 9 18 10 8 4 1 5 8 8 2018 26 7 11 38:36 11 20 8 11 2019 30 10 13 5 2 41:03 11 21 7 9 7 7 2020 27 8 11 3 39:06 10 19 4 7 5 5 1 2021 21 6 14 5 2 37:14 8 19 6 5 5 2022 33 7 12 5 2 39:56 11 17 8 11 11 2023 27 11 12 3 37:23 22 7 12 10 2024 22 3 2 33:53 14 3 8 5 10 8 4 2025 6 35:02

# WNBA CAREER HIGHLIGHTS

- 2023, 2022 & 2016 WNBA Champion
- 2022 WNBA Finals MVP
- 2024, 2023, 2021, 2019, 2018, 2017 WNBA All-Star
- 2019 All-WNBA First Team
- 2023 and 2017 All-WNBA Second Team
- 2022 WNBA Commissioner's Cup MVP
- Two-time WNBA Western Conference Player of the Week (Aug. 1, 2023; May 27, 2018)
- 2023 All-Star Skills Contest winner

# **2025 (LAS VEGAS)**

# **2024 (LAS VEGAS)**

Missed the first 12 games of the season while recovering from the foot injury sustained in Game 3 of the 2023 WNBA Finals.

# **2023 (LAS VEGAS)**

- Won her 3rd WNBA Championship.
- Named to the AP All-League First Team and All-WNBA Second Team.
- Finished 3rd among league leaders for assists (7.3 apg).
- Named an All-Star starter.
- Teamed with Kelsey Plum to win the WNBA All-Star Skills Contest.
- Western Conference Player of the Week for games played July 24-30 (24.5 ppg, 5.5 rpg, 8.5
- Had 20 points and 7 assists to open the playoffs against Chicago on Sept. 13.
- Injured (left foot) and was sidelined for Game 4 of the Finals

# CHELSEA GRAY • No. 12

	WNBA RANKINGS											RE	GULAR SEAS	ON HIGHS
	PPG	RPG	APG	SPG	BPG	MPG	FG%	3G%	FT%	PTS	17		Washington	May 23
2015			18th							REBS	6	@	Connecticut	May 20
2016										ASTS	6	@	Seattle	June 1
2017	19th		6th			3rd	10th	1st	22nd	STLS	4		Los Angeles	May 30
2018	19th		6th	6th		5th	16th	14th	18th	BLKS	2 35:02	2 @	Los Angeles	May 30
2019	13th		2nd			4th		13th	5th	MINS			New York	May 17
2020	21st		5th	11th		14th			2nd	C	ΔRFFI	D D	EGULAR SEA	SUN HIGHS
2021			4th	20th			16th	16th						
2022	21st		4th	4th		22nd	17th		4th	PTS	33		Seattle	Aug. 14, 2022
2023	21st		3rd	9th	24th	15th	14th	7th	5th	REBS	11		New York	Aug. 17, 2023
2024								33rd		- ASTS			Minnesota	Sept. 8, 2021
2025	28		24	20		24		13*	11	- STLS	6	@	Minnesota	May 20, 2018
										- BLKS	3	2x,		Aug. 24, 2023
										MINS	48	@	Chicago	Aug. 18, 2017

MILESTONES REACHED									
Mark	Opponent	Date	Game #						
1st Point	Washington	June 5, 2015	1						
1,000th Point	Phoenix	May 27, 2018	105						
2,000th Point	Las Vegas	Aug. 7, 2020	175						
3,000th Point	@ Seattle	Aug. 7, 2022	255						
4,000th Point	@ Golden State	June 7, 2025	332						
1,000th Assist	@ Phoenix	May 6, 2022	234						
1,5000th Assist	Seattle	June 19, 2024	299						
1,000th Rebound	@ Connecticut	Sept. 6, 2024	320						

UPCOMING MILESTONES								
Vlark	Category	Current	Needs					
1,000	Points	4,006	-					
400	Steals	384	16					

	10+	REBOUND	S & ASSISTS (	SAMES	
	REB	ASTS	DOUBLE-DO	UBLES	
YEAR	10+	10+	PT/REB P	T/AST	
2015-16	0	0	0	0	
2017	0	1	1	0	
2018	0	1	1	0	
2019	1	2	1	1	
2020	0	1	0	0	
2021	0	3	1	0	
2022	0	1	1	0	
2023	1	10	10	1	
2024	0	1	0	1	
2025	0	0	0	0	
Totals	2	20	15	3	

	10+ POINT GAMES										
SCORIN	SCORING										
YEAR	10+	20+	30 +								
2015	9	0	0								
2016	7	2	0								
2017	28	6	0								
2018	28	9	0								
2019	28	7	1								
2020	18	4	0								
2021	19	1	0								
2022	25	5	0								
2023	35	8	0								
2024	11	1	0								
2025	6	0	0								
Totals	214	43	1								

	CAREER REGULAR SEASON STATISTICS																											
YEAR	TM	G	GS	MP	FGM	FGA	FG%	3PM	3PA	3P%	2PM	2PA	2P%	eFG%	FT	FTA	FT%	OR	DR	REB	RPG	Α	S	В	то	PF	PTS	PPG
2015	CON	34	0	543	86	203	.424	23	66	.348	63	137	.460	.480	40	49	.816	18	60	78	2.3	92	22	5	59	43	235	6.9
2016	LAS	33	1	540	71	157	.452	14	46	.304	57	111	.514	.497	39	50	.780	8	50	58	1.8	71	16	4	40	38	195	5.9
2017	LAS	34	34	1125	184	363	.507	53	110	.482	131	253	.518	.580	81	98	.827	21	92	113	3.3	151	36	8	65	74	502	14.8
2018 *	LAS	34	34	1111	193	399	.484	38	97	.392	155	302	.513	.531	81	97	.835	17	99	116	3.4	175	48	6	79	65	505	14.9
2019 *	LAS	34	34	1108	188	452	.416	50	131	.382	138	321	.430	.471	66	72	.917	14	114	128	3.8	202	33	3	108	49	492	14.5
2020	LAS	22	22	679	122	276	.442	18	59	.305	104	217	.479	.475	46	49	.939	15	66	81	3.7	116	34	2	60	38	308	14.0
2021 *	LVA	32	32	926	148	326	.454	27	71	.380	121	255	.475	.495	32	36	.889	15	77	92	2.9	189	37	9	88	43	355	11.1
2022	LVA	35	35	1039	183	373	.491	34	100	.340	149	273	.546	.536	81	89	.910	10	102	112	3.2	212	57	10	80	54	481	13.7
2023	LVA	40	40	1288	225	459	.490	64	152	.421	161	307	.524	.560	96	107	.897	12	146	158	4.0	291	57	25	101	73	610	15.3
2024	LVA	27	25	702	84	206	.408	26	77	.338	58	129	.450	.471	39	48	.813	5	74	79	2.9	132	34	19	64	37	233	8.6
2025	LVA	7	7	208	30	72	.417	14	33	.424	16	39	.410	.514	16	18	.889	6	20	26	3.7	24	10	2	22	15	90	12.9
Career		332	264	9269	1514	3286	.461	361	942	.383	1153	2344	.492	.516	617	713	.865	141	900	1041	3.1	1655	384	93	767	529	4006	12.1

# **MEGAN GUSTAFSON • No. 17**



camp and is out indefinitely

points and added 5 rebounds.

Connecticut on August 31.

against the Aces on June 21.

WNBA Draft.

3-point range.

in 2023

(.564, 7th).

WNBA HIGHLIGHTS

**2025 (LAS VEGAS)** 

Suffered a lower left leg injury during training

**2024 (LAS VEGAS)** 

2023 (PHOENIX, 9-31)

Started 4 of 34 contests, the most starts and most

games in her W career, and connected on 52.6%

of her shots from the field, which ranked 6th

Shot 4-of-4 from the field, 1-of-1 from afar

Scored a career-high 19 points and grabbed

8 rebounds against Atlanta in fewer than 22

Pulled down a season-high 10 boards to go with

10 points, her lone double-double of the season,

After averaging no more than 4.0 ppg and 3.6

rpg in each of her first four seasons, upped her

averages to career-bests of 7.9 ppg and 3.9 rpg

Ranked among the top 10 league leaders for

field goal percentage (6th), 2-point field goal

percentage (.576, 4th), true shooting percentage

(.608, 10th) and effective field goal percentage

among league leaders, and also hit 34.9% from

and 1-of-1 from the line in 14 minutes against

Chicago on Aug. 26; scored a then-season-high 13

Notched her first start with the Aces against

Selected No. 17 overall by Dallas in the 2019

# Center • 6-4 • Iowa '19 • 6th Year

# 2022 (PHOENIX, 15-21) ed in 33 games off the bench, the man

- Played in 33 games off the bench, the most games in a season over her first four years in the league.
- Scored a season-high 15 points on 6-of-10 shooting from the field against Minnesota on August 10.
- Posted one double-double, 12 points and 10 boards, against Chicago on Aug. 14.

# 2021 (WASHINGTON, 19-21)

 Had season-highs of 12 points at Seattle on Sept. 7 and 9 rebounds at Chicago on July 10.

# 2020 (DALLAS, 8-14)

 Dallas had a 4-6 record in the 10 games she played from July 26-September 13.

# 2019 (DALLAS, 10-24)

- Twice scored 11 points and three times hauled in 8 rebounds as a rookie for Dallas.
- Went 7-of-7 from the line against New York on August 1 and shot a career-best 90.0% from the line on the year.

# **INTERNATIONAL (SPAIN)**

- Averaged team-highs of 18.0 points, 9.3 rebounds and 1.8 steals per game as Spain finished in 5th place with a 3-1 record; among the 12-team field she <u>ranked 5th for scoring and field goal</u> <u>percentage (.577), 2nd for 2-point percentage (.667) and 3rd for rebounding</u>
- The naturalized Spaniard helped Spain earn its 2024 Olympic berth at the 2024 Olympic Qualifying Tournament in Sopron, Hungary. It was her debut in a Spanish jersey.

# **COLLEGIATE CAREER HIGHLIGHTS**

- In her four years at lowa, the Hawkeyes posted a 92-43 (.682) record, advanced to postseason play all four years, including the 2019 NCAA Elite Eight, and captured the 2019 Big 10 Tournament and regular season crowns.
- Averaged 20.8 points, 10.8 rebounds and 1.7 blocks per game over her four-year collegiate career, helping lowa increase its win total from 19 in her freshman season, to 29 as a senior.
- Her No. 10 jersey was retired by the Hawkeyes on January 26, 2020.

- Before being passed in 2023-24 by Caitlin Clark, Gustafson was lowa's all-time leading scorer (2,804 points), remains as the all-time leading rebounder (1,460) and lists among the top 10 in numerous lowa single game, single season and all-time career records.
- Her 1,460 rebounds is a Big Ten career record.
- 2019 Naismith, Associated Press, ESPNw and USBWA Player of the Year
- 2019 Senior CLASS Award and Lisa Leslie Award winner.
- Associated Press and USBWA All-America first team (2019) and second team (2018).
- WBCA All-America first team (2019) and honorable mention (2018)
- 2018 (media) and 2019 (media and coaches) Big 10 Player of the Year.
- Unanimous three-time All-Big Ten first team (2017, 2018 and 2019) and was on the 2016 Big Ten All-Freshman Team.
- 2019 Big Ten All-Defensive Team.
- MVP of the 2019 Big Ten Tournament and 2018 and 2019 All-Big Ten Tournament first team selection.

# **PERSONAL**

- Parents are Eva and Clendon Gustafson.
- Has one sister, Emily, who played basketball at Upper lowa.
- Father played basketball at UW-Superior and mother played basketball and volleyball at St. Scholastica

# GO TO MEGAN GUSTAFSON'S BIO ONLINE

Online bio includes items such as expanded WNBA statistics, more notes, college, international and Spain Basketball Federation statistics, and more!

### ping Iowa increase its win total from 19

Year	Games Missed	Record With	Record Without
2019	5	8-14	2-3
2020	12	4-6	4-8
2021	7	5-6	1-6
2022	3	13-20	2-1
2023	6	7-27	2-4
2024	2	25-13	2-0
2025	6	0-0	4-3
Totals	39	62-86	17-25

**RECORD WITHOUT** 

# **MEGAN GUSTAFSON • No. 17**

				WNBA	RANKI	IGS				2025 REGULAR SEASON HIGHS
	PPG	RPG	APG	SPG	BPG	MPG	FG%	3G%	FT%	PTS
2019										REBS
2020										ASTS
2021										STLS
2022										BLKS
2023							6th			MINS

					SEA	SON HI	GHS					
	PTS	REBS	ASTS	STLS	BLKS	MIN	FGM	FGA	3PM	3PA	FTM	FTA
2019	11	8	1	1	1	27:10	4	7	1	3	7	7
2020	8	3	1	0	1	16:16	2	5	0	1	4	4
2021	12	9	0	1	1	20:40	6	9	0	1	3	5
2022	15	10	3	2	1	26:14	6	10	2	3	3	5
2023	19	10	3	2	3	27:37	7	15	2	4	5	6
2024	24	7	2	2	2	29:00	9	16	3	6	4	5
2025												

C.	AREE	R RI	EGULAR SEAS	ON HIGHS
PTS	24		Dallas	Sept. 19, 2024
REBS	10	2x,	Last vs Las Vegas	Aug. 23, 2023
ASTS	3	4x,	Last vs Washington	Sept. 5, 2023
STLS	2	5x,	Last vs Indiana	July 2, 2024
BLKS	3	@	Atlanta	July 25, 2023
MINS	29:00		Dallas	Sept. 19, 2024

MIL	ESTONES R	EACHED	
Mark	Opponent	Date	Game #
1st Point	Phoenix	June 20, 2019	1
500th Point	Washington	Sept. 5, 2023	110
300th Rebound	Las Vegas	Sept. 8, 2023	111

	UPCOMING MILESTONES													
Mark	Category	Current	Needs											
1000	Points	666	334											
400	Rebounds	382	18											

	10+ RE	BOUND	S & ASS	ISTS GAMES	
	REB	ASTS	DOUBLE-I	DOUBLES	
YEAR	10+	10+	PT/REB	PT/AST	
2019	0	0	0	0	
2020	0	0	0	0	
2021	0	0	0	0	
2022	1	0	1	0	
2023	1	0	1	0	
2024	0	0	0	0	
2025	0	0	0	0	
Totals	2	0	2	0	

10+ POINT GAMES												
SCORIN	IG											
YEAR	10+	20+										
2019	2	0										
2020	0	0										
2021	1	0										
2022	2	0										
2023	14	0										
2024	3	1										
2025	0	0										
Totals	22	1										

	CAREER REGULAR SEASON STATISTICS																											
YEAR	TM	G	GS	MP	FGM	FGA	FG%	3РМ	3PA	3P%	2PM	2PA	2P%	eFG%	FT	FTA	FT%	OR	DR	REB	RPG	Α	S	В	то	PF	PTS	PPG
2019	DAL	25	0	238	27	55	.491	1	9	.111	26	46	.565	.500	18	20	.900	20	43	63	2.5	7	4	6	10	26	73	2.9
2020	DAL	10	0	48	4	14	.286	0	1	.000	4	13	.308	.286	6	9	.667	6	5	11	1.1	1	0	1	2	9	14	1.4
2021	WAS	11	1	109	19	32	.594	0	2	.000	19	30	.633	.594	6	9	.667	11	29	40	3.6	0	2	1	9	10	44	4.0
2022	PHO	33	0	318	50	91	.549	12	26	.462	38	65	.585	.615	13	17	.765	17	47	64	1.9	17	6	5	24	62	125	3.8
2023	PHO	34	4	514	102	194	.526	15	43	.349	87	151	.576	.564	50	62	.806	46	85	131	3.9	25	13	14	37	65	269	7.9
2024	LVA	38	7	405	53	106	.500	22	57	.386	31	49	.633	.604	13	17	.765	23	50	73	1.9	9	13	5	14	59	141	3.7
2025	LVA																											
Career		151	12	1632	255	492	.518	50	138	.362	205	354	.579	.569	106	134	.791	123	259	382	2.5	59	38	32	96	231	666	4.4

# **ELIZABETH KITLEY** • No. 33



# Center · 6-6 · Virginia Tech '24 · Rookie

# **COLLEGIATE CAREER HIGHLIGHTS**

- Had her No. 33 jersey retired by Virginia Tech
- Three-time WBCA All-American, 2023 and 2024 AP and USBWA All-American second team and 2022 third team.
- Three-time ACC Player of the Year and four-time All-ACC first team selection.
- Three-time ACC All-Defensive Team honoree.
- 2020 ACC Rookie of the Year.
- Capped her five-year career in Blacksburg as the ACC's all-time leading scorer (2,709) and rebounder (1,506), while connecting on 55.2% of her field goal attempts.
- Averaged 17.9 points and 11.4 rebounds in 151 career games, scored 20 or more points 60 times and 10 or more boards on 81 occasions with 76 double-doubles.
- During her five years in Blacksburg, the Hokies posted a 115-42 (.732) record, competed in four NCAA Tournaments, advanced to the 2023 Final Four, earned the 2023 ACC Tournament crown and the 2024 ACC regular season championship.

# **PERSONAL:**

- Hails from Summerfield, North Carolina
- Two-time state champion and state tournament MVP with Guilford High School.
- Father played basketbal professionally in Brazil and Germany following his collegiate career at Wake Forest.

# **RECORD WITHOUT**

	Games	Record	Record
Year	Missed	With	Without
2025	1	3-3	1-0

Noode

 Selected at No. 24 in the second round of the 2024 WNBA Draft by Las Vegas.

# **2025 (LAS VEGAS)**

WNBA CAREER HIGHLIGHTS

•

### 2024

 Spent the past year rehabilitating a torn ACL suffered at the end of the 2023-24 season

	WNBA RANKINGS														2025 REGULAR SEASON / CAREER								
	PPG	RPG	Α	PG	SPG	BPG	N	1PG	FG%	;	3G%	FT%				HIGHS							
2025			-			17							PTS	11	@	Seattle	May 23						
													REBS ASTS	5	@	Seattle	May 23						
					SEAS	SON HI	GHS						STLS BLKS	2 2	@	Seattle Seattle	May 23 May 23						
2025	<b>PTS</b> 11	REBS 5	<b>ASTS</b> 0	STLS 2	BLKS 2	MIN 16:17	<b>FGM</b> 5	<b>FGA</b> 8	<b>3PM</b> 0	<b>3PA</b> 1	<b>FTM</b> 1	FTA 2	MINS	16:17	@	Seattle	May 23						

Mark

	11	IILLS I	OINE 3 K	LACITLE	•
<b>Mark</b> 1st Point			<b>oponent</b> ew York	<b>Game #</b> 25 1	
	10+ RE	BOUNI	DS & AS	SISTS G	AMES
	REB	ASTS	DOUBLE-D	OUBLES	
YEAR	10 +	10+	PT/REE	3	
		0	0		

MII ESTONES DEVONED

iviark Category		Category	Current	iveeus				
100		Points	13	77				
10+ POINT GAMES								
SCORIN	NG							
YEAR	10 +	20+						
2025	1	0						

**UPCOMING MILESTONES** 

CAREER REGULA	AR SEASON	STATISTI	CS
---------------	-----------	----------	----

YEAR TM G GS MP FGM FGA FG% 3PM 3PA 3P% 2PM 2PA 2P% eFG% FT FTA FT% OR DR REB RPG A S B TO PF PTS PPG 2025 LVA 6 0 52 6 14 .429 0 1 .000 6 13 .462 .429 1 2 .500 3 7 10 1.7 0 3 4 3 12 13 2.2

### AALIYAH NYE • No. 13



WNBA Draft by Las Vegas.

# Guard/Forward • 6-0 • Alabama '24 • Rookie

- 2024 Second Team All-SEC
- SEC Player of the Week (12/31/24)
- Set the program single-game record with nine made three pointers on 2/6/25
- Ranked fourth in the NCAA for made three pointers (109)
- Started all 33 games and averaged 33.4 minutes per game
- Finished with 1,739 career points
- Recorded a career-high 32 points on 1/12/25

# **PERSONAL:**

- Hails from East Lansing, MI
- Born on Aug. 14, 2002
- A proud tribal citizen of the Match-E-Be-Nash-She-Wish Band of Pottawatomi Indians (Gun Lake
- Daughter of James Nye and LaQueena Douglas
- Has two sisters, older sister, Aazhenii, and a twin sister Aashawnti
- Father played football at Albion College

# **RECORD WITHOUT**

Games Record Record Missed With Without Year 2025 0 4-3 0-0

# **2025 (LAS VEGAS) COLLEGIATE CAREER HIGHLIGHTS**

WNBA CAREER HIGHLIGHTS

Selected at No. 13 in the first round of the 2025

- Set the Alabama record for 3-pointers made in a single season with 109 in 2024-25, breaking her own record of 108 set the previous season.
- Transferred to Alabama after spending two years at the University of Illinois

	WNBA RANKINGS									
	PPG	RPG	APG	SPG	BPG	MPG	FG%	3G%	FT%	
2025								32*		

SEASON HIGHS												
2025						MIN						
2025	13	2	1	1	1	26:12	4	9	3	8	3	4

2025 REGULAR SEASON / CAREER
HIGHS

PTS	13	@	Golden State	June 7
REBS	2	@	Golden State	June 7
ASTS	1	2x,	last at Golden State	June 7
STLS	1	2x,	last at Golden State	June 7
BLKS	1	@	Connecticut	May 20
MINS	26:12	@	Golden State	June 7

MILESTONES REACHED									
Mark	Opponent	Date	Game #						
1st Point	Connecticut	May 20, 2025	2						

	-					_
Opponent	Date	Game #	Mark	Category	Current	
Connecticut	May 20, 2025	2	100	Points	33	

	10+ REBOUNDS & ASSISTS GAMES											
	REB	ASTS	DOUBLE-DOUBLES									
YEAR	10 +	10 +	PT/REB									
2025	0	0	0									

		10+ P	OINT GAMES
SCORI	NG		
YEAR	10 +	20 +	
2025	2	0	

**UPCOMING MILESTONES** 

# CAREER REGULAR SEASON STATISTICS

YEAR FGM FGA FG% 3PM 3PA 3P% 2PM 2PA 2P% eFG% FT FTA FT% OR REB RPG PPG 24 .417 7 20 .350 4 .750

Needs 67

# JEWELL LOYD • NO. 24



WNBA CAREER HIGHLIGHTS

No. 1 pick by Seattle in the 2015 WNBA Draft

Two-time Western Conference Player of the Week

**2025 (LAS VEGAS)** 

career point total ranks No. 21 on the league's

Scored in double figures in 269 games through

**2024 (SEATTLE)** 

Tallied 5,000th career point on June 7, 2024,

becoming 25th player and fifth-youngest in

Recorded 1,000th career assists on July 10 vs Las

Vegas, becoming third WNBA player with 5,000+

points and 1,000+ assists, and third youngest in

**2023 (SEATTLE)** 

Finished the season as the league's top scorer,

Scored a career-high 41 points (15-35 FGs) on

June 29 against Minnesota.

averaged 24.7 ppg, which was the second-highest

scoring average in league history at the time (now

Scored 31 points in the All-Star Game en route to

Set then-WNBA single-season scoring record with

WNBA history to reach the milestone.

the 2024 season, the most in the WNBA since she

Heading into the 2025 season, Loyd's 5,536

2018 and 2020 WNBA champion.

2015 WNBA Rookie of the Year.

(June 7, 2021 and June 20, 2023)

July 2015 Rookie of the Month

Three-time All-WNBA

Six-time WNBA All-Star.

2023 All-Star Game MVP

all-time scoring chart.

entered the league.

the group

third).

MVP honors.

939 points

2021 Commissioner's Cup champion.

# Guard • 5-11 • Notre Dame '15 • 11th Year

- Scored 25+ points in 21 games and had 12 games with 30+ points
- · Made franchise-record 115 3-pointers.

# **2022 (SEATTLE)**

- Reached the 3,500-point plateau on June 10 at Dallas, becoming the 10th youngest WNBA player to reach that mark
- Set career-high with eight 3-pointers made, connecting on 13-of-23 from the field, on Aug. 14 at Las Vegas.

# **2021 (SEATTLE)**

- Averaged 17.9 points, 3.8 assists and 1.5 steals per game—all career-highs en route to earning 2021 All-WNBA first team honors.
- Scored season-high 37 points on Sept. 17 vs PHX—the most by a WNBA player during the 2021 season.

# **2020 (SEATTLE)**

- Won the 2020 WNBA Championship.
- Scored 2,000th career point on Aug. 12 vs Atlanta, becoming the fifth-youngest player to reach the milestone (24 years, 305 days).

# **2019 (SEATTLE)**

 Missed seven games after suffering ankle injury on June 23 at Las Vegas.

# **2018 (SEATTLE)**

- Won her first WNBA championship.
- Named to first WNBA All-Star Team

# **2017 (SEATTLE)**

 Ranked ninth in scoring, 11th in minutes played (31.1 mpg), 13th in steals, and 17th in assists.

# **2016 (SEATTLE)**

Named to All-WNBA Second Team.

# **2015 (SEATTLE)**

- Led all WNBA rookies in scoring, minutes (25.9 mpg), and ranked fourth in rebounds and fifth in assists.
- Recorded first career game in double-figures with 10 points against Los Angeles (June 14)
- Was a 14-of-14 from the line to finish with 18 points against Washington on Aug. 30.

# INTERNATIONAL

- 2020 and 2024 Olympic gold medalist
- 2018 and 2022 FIBA World Cup gold medalist.
- First person in history to claim golds at both the 3x3 and 5x5 FIBA World Cups.
- 2014 FIBA 3x3 World Cup gold medalist, was the second-leading scorer among all players in the 24-team tournament (7.3 ppg), and added a bronze in the individual skills competition at the event

# **OFFSEASON**

- Played five seasons (2025-19) overseas in China, South Korea, Spain and Turkey.
- Competed for Mist BC in the 2025 Unrivaled season

# **COLLEGIATE HIGHLIGHTS**

- A three-year standout at the University of Notre Dame, led the Fighting Irish to three-straight NCAA Final Fours, while also claiming conference regular season and tournament titles all three years.
- 2014 and 2015 All-American
- 2015 espnW National and ACC Player of the Year
- 2014 ACC Tournament MVP.
- 2013 USBWA National and Big East Freshman of the Year
- Her 772 points in 2014-15 were just four points shy of the single-season school record (776) set by Katryna Gaither in 1996-97.
- As a junior, tied the single-season program record with 20, 20-point games (set by Gaither in 1996-97).

# **PERSONAL**

- · Hails from Lincolnwood, Illinois.
- Daughter of Gwendolyn Davis-Loyd and Calvin Loyd.
- Had her number retired by Niles West High School, the first number retired in school history.
- Older brother, Jarryd, played pro basketball overseas.
- Enjoys playing tennis, piano, cooking and watching soccer.

# SEASON/CAREER HIGHS

	PTS	REBS	ASTS	STLS	BLKS	MIN	FGM	FGA	3PM	3PA	FTM	FTA	
2015	21	7	6	2	1	34:35	7	16	2	4	14	14	
2016	32	10	10	5	2	37:38	12	20	4	7	9	10	
2017	33	7	7	4	2	38:15	12	22	4	8	14	16	
2018	31	10	9	4	2	38:32	11	21	5	9	10	10	
2019	23	7	5	4	1	36:23	8	21	5	10	7	7	
2020	35	7	7	4	1	34:56	12	21	5	9	10	12	
2021	37	8	9	5	1	41:32	13	30	7	12	10	11	
2022	38	5	7	4	2	42:33	13	23	8	14	8	9	
2023	41	10	8	4	3	40:26	15	35	9	16	13	14	
2024	34	11	7	4	2	38:29	12	27	6	10	16	17	
2025	20	7	4	4	1	33:53	7	15	6	9	3	5	

R	ECORD	WITH	OUT
	Games	Record	Record
Year	Missed	With	Without
2015	0	10-24	0-0
2016	0	16-18	0-0
2017	0	15-19	0-0
2018	0	26-8	0-0
2019	7	14-13	4-3
2020	0	18-4	0-0
2021	1	20-11	1-0
2022	0	22-14	0-0
2023	2	11-27	0-2
2024	3	23-14	2-1
2025	0	4-3	0-0
Totals	13	179-155	7-6

# JEWELL LOYD • NO. 24

				WNBA	RANKIN	IGS					<b>2025</b>	REC	GULAR SEAS	SON HIGHS
	PPG	RPG	APG	SPG	BPG	MPG	FG%	3G%	FT%	PTS	20	@	Connecticut	May 20
2015	28					31	29		4	REBS	7	@	Seattle	June 1
2016	8		19	16		8	33	31	9	ASTS	4	2x,	last @ Seattle	June 1
2017	9		17	13		11	30	12	17	STLS	4	@	Seattle	June 1
2018	16	30	14	15		19		20	13	BLKS	1	@	Seattle	May 25
2019	23			14				34	4	MINS	33:53	@	Seattle	May 25
2020	14		21	16		27	33	20	13	_	A DEEL	, D		A CONTINUE
2021	7		12	7		17	34	19	6	C.	AKEEI	KK	EGULAR SE	ASON HIGHS
2022	10		22	28		16		12	8	PTS	41		Minnesota	June 29, 2023
2023	1	32	20	30	34	3		26	7	REBS	11		Indiana	May 22, 2024
2024	6	31	14	13		7			7	ASTS	10		Chicago	July 17, 2016
2025				23		29		19		STLS	5	2x,	last @ Chicago	Aug. 15, 2021
										BLKS	3		Dallas	May 26, 2023
										MINS	42:33		New York	May 27, 2022

MILESTONES REACHED											
Mark	Opponent	Date	Game #								
1st Point	Los Angeles	June 6, 2015	1								
100th Point	@ Atlanta	July 5, 2015	12								
1,000th Point	Washington	May 21, 2017	71								
5,000th Point	@ Las Vegas	June 7, 2024	300								
100th Rebound	San Antonio	Aug. 28, 2015	28								
1,000th Rebound	@ Los Angeles	Aug. 31, 2023	286								
100th Assist	Minnesota	June 19, 2016	47								
500th Assist	Chicago	Aug. 10, 2020	171								
1,000th Assist	Las Vegas	July 10, 2024	312								

UPCOMING MILESTONES									
Mark	Category	Current	Needs						
6,000	Points	5,602	298						
400	Steals	398	2						

	10+ RE	BOUND	S & ASS	ISTS GAMES	S
	REB	ASTS	DUB-D	JBS	
YEAR	10+	10+	PT/REB	PT/AST	
2015	0	0	0	0	
2016	1	1	1	1	
2017	0	0	0	0	
2018	1	0	1	0	
2019	0	0	0	0	
2020	0	0	0	0	
2021	0	0	0	0	
2022	0	0	0	0	
2023	1	0	1	0	
2024	2	0	2	0	
2025	0	0	0	0	
Totals	5	1	5	1	

	10+ POINT GAMES									
SCORIN	IG									
YEAR	10+	20+	30+	40+						
2015	18	2	0	0						
2016	29	13	2	0						
2017	30	13	1	0						
2018	28	10	1	0						
2019	19	3	0	0						
2020	18	7	2	0						
2021	26	12	2	0						
2022	28	11	1	0						
2023	38	25	12	1						
2024	35	19	4	0						
2025	3	1	0	0						
Totals	272	116	25	1						

									CA	REEF	REC	<b>SUL</b>	AR S	EASC	N S	TAT	ISTI	CS										
YEAR	TM	G	GS	MP	FGM	FGA	FG%	3PM	3PA	3P%	2PM	2PA	2P%	eFG%	FT	FTA	FT%	OR	DR	REB	RPG	Α	S	В	то	PF	PTS	PPG
2015	SEA	34	23	882	125	304	.411	10	48	.208	115	256	.449	.428	104	115	.904	33	86	119	3.5	66	19	8	68	53	364	10.7
2016	SEA	34	34	1075	195	452	.431	40	132	.303	155	320	.484	.476	131	147	.891	33	84	117	3.4	115	42	10	76	58	561	16.5
2017	SEA	34	34	1059	208	483	.431	54	140	.386	154	343	.449	.487	132	153	.863	32	76	108	3.2	117	43	12	85	62	602	17.7
2018	SEA	34	34	1010	182	430	.423	67	181	.370	115	249	.462	.501	97	114	.851	42	113	155	4.6	126	43	5	65	61	528	15.5
2019	SEA	27	21	686	117	299	.391	34	101	.337	83	198	.419	.448	64	69	.928	11	63	74	2.7	54	35	3	52	33	332	12.3
2020	SEA	22	22	613	112	253	.443	39	100	.390	73	153	.477	.520	77	88	.875	14	38	52	2.4	70	32	6	41	34	340	15.5
2021	SEA	31	31	962	193	459	.420	65	173	.376	128	286	.448	.491	104	117	.889	24	101	125	4.0	117	46	6	71	64	555	17.9
2022	SEA	36	36	1090	201	508	.396	84	218	.385	117	290	.403	.478	100	112	.893	20	75	95	2.6	121	39	7	78	64	586	16.3
2023	SEA	38	38	1344	285	770	.370	115	323	.356	170	447	.380	.445	254	286	.888	41	137	178	4.7	131	38	16	105	63	939	24.7
2024	SEA	37	37	1246	224	622	.360	59	215	.274	165	407	.405	.408	222	252	.881	26	140	166	4.5	135	52	8	85	67	729	19.7
2025	LVA	7	7	202	20	68	.294	15	39	.385	5	29	.172	.404	11	16	.688	8	25	33	4.7	16	9	1	3	14	66	9.4
Career		334	317	10169	1862	4648	.401	582	1670	.349	1280	2978	.430	.463	1296	1469	.882	284	938	1222	3.7	1068	398	82	729	573	5602	16.8

# **TIFFANY MITCHELL • No. 3**



2016 All-Rookie Team

# Guard • 5-9 • South Carolina '16 • 10th Year

# **2021 (INDIANA)**

Capped the 2021 season with a 10-game streak of 10+ point games.

# 2020 (INDIANA)

- Led the Fever in scoring four times
- Tallied a career-high 24 points against Phoenix on July 29.
- Ended the season as the league-leader in free throw shooting percentage (.951).

# **2019 (INDIANA)**

Ended the season as the ninth leading scorer in franchise history with 1,197 points.

# **2018 (INDIANA)**

Registered a season-best seven assists three times

# 2017 (INDIANA)

Earned Sixth Player of the Year votes in her sophomore campaign, which saw her increase her scoring production to 10.3 ppg.

# 2016 (INDIANA)

Earned 2016 WNBA All-Rookie Team honors after posting 8.6 ppg and 1.4 apg.

# **INTERNATIONAL**

- Has been a member of numerous USA Basketball teams dating to 2014.
- Claimed gold at the inaugural FIBA 3x3 World Championship in 2014 alongside Aces teammate Jewell Loyd.
- Won silver at the 2015 Pan American Games.
- After competing for the 2016 USA Select Team that played an exhibition game against the U.S. Olympic Team, Mitchell was named as a member of the USA National Team program from 2017-21. During that time, she was a finalist for the 2018 USA World Cup Team and helped the USA to a 3-0 mark in the 2020 FIBA Olympic Qualifying Tournament.

# **OFFSEASON**

- Has spent her offseasons playing for teams in Australia, Israel, Rawanda, Russia and Turkey.
- Captured the 2022 Australia WNBL title and the 2019 Israeli crown and Israeli State Cup championship.

# **COLLEGIATE HIGHLIGHTS**

- When Mitchell wrapped her collegiate career at South Carolina in 2016, she was the most decorated player in program history as a threetime All-American, two-time SEC Player of the Year and three-time All-SEC first team selection.
- In 2015, led SC to its first NCAA Final Four appearance.

### **PERSONAL**

Hails from Charlotte, North Carolina.

# 2024 (CONNECTICUT)

**WNBA CAREER HIGHLIGHTS** 

**2025 (LAS VEGAS)** 

Selected No. 9 by Indiana in the 2016 WNBA Draft

Missed the second half of the 2024 season recovering from sepsis and six abdominal abscess.

# 2023 (MINNESOTA)

- Appeared in 33 regular season games for the Lynx, starting in 21.
- Averaged 7.3 points, 2.3 rebounds and 2.3 assists per game.
- Tallied her 2,000th career-point against Chicago on May 19.
- Recorded a season-high 17 points twice, once against Dallas on May 30 and once against Los Angeles on June 11.
- Tied her career-high with seven assists against Dallas on August 24.

# **2022 (INDIANA)**

- Shot career-highs of 45.1% from the field and 38.7% from 3-point range.
- Surpassed 200 career regular season games played, 600 made field goals and 500 rebounds.

RI	RECORD WITHOUT										
	Games	Record	Record								
Year	Missed	With	Without								
2016	0	17-17	0-0								
2017	7	9-18	0-7								
2018	0	6-28	0-0								
2019	1	12-21	1-0								
2020	3	5-14	1-2								
2021	4	5-23	1-3								
2022	2	5-29	0-2								
2023	7	14-19	5-2								
2024	16	18-6	10-6								
2025	0	4-3	0-0								
Totals	40	95-178	18-22								

	SEASON HIGHS											
	PTS	REBS	ASTS	STLS	BLKS	MIN	FGM	FGA	3PM	3PA	FTM	FTA
2016	21	5	4	4	1	35:19	7	15	4	6	8	8
2017	19	8	5	4	1	32:39	7	12	2	6	8	8
2018	17	9	7	3	2	44:13	7	14	3	5	7	9
2019	22	8	6	3	1	37:15	7	15	3	5	13	14
2020	24	8	5	2	1	37:14	8	17	2	8	11	12
2021	20	8	6	3	1	36:04	7	14	2	5	10	11
2022	22	4	7	5	1	27:59	9	13	2	3	4	6
2023	17	7	7	5	1	37:58	6	12	2	4	7	8
2024	13	5	3	3	1	26:00	5	9	1	2	5	6
2025	5	4	2	1	1	17:14	2	4	1	2	4	4

# TIFFANY MITCHELL • No. 3

				<b>WNBA</b>	RANKIN	IGS					2025	RE	GULAR SEASON	HIGHS
	PPG	RPG	APG	SPG	BPG	MPG	FG%	3G%	FT%	PTS	5	2x,	last @ Golden State	June 7
2016								34	4	REBS	4	2x,	last at Seattle	May 25
2017				22					4	ASTS	2	3x,	last vs Los Angeles	May 30
2018									17	STLS	1	3x,	last @ Golden State	June 7
2019									9	BLKS	1	@	Seattle	May 25
2020	30		31			34			1	MINS	17:14	@	New York	May 17
2021	26					32	33		9	_	A DEEL	- n		AL LUOLIO
2022										C	AKEEI	KK	EGULAR SEASO	N HIGHS
2023									25	PTS	24		Phoenix	July 29, 2020
2024										REBS	9	@	Phoenix	Aug. 10, 2018
2025									17	ASTS	7	5x,	last @ Dallas	Aug. 24, 2023
										STLS	5	2x,	last @ Los Angeles	June 20, 2023
										BLKS	2		Dallas	June 8, 2018
										MINS	44:13		Las Vegas	lune 12, 2018

MILESTONES REACHED										
Mark	Opponent	Date	Game #							
1st Point	Dallas	5/14/2016	1							
500th Point	@ San Antonio	7/20/2017	55							
1,000th Point	Minnesota	6/25/2019	107							
100th Assist	New York	6/2/2018	67							

UPCOMING MILESTONES							
Mark	Category	Current	Needs				
200	Steals	198	2				
500	Assists	482	18				
2,500	Points	2,377	123				

	10+ RE	BOUND	S & ASSI	STS GAMES
	REB	ASTS	DUB-DUBS	
YEAR	10+	10+	PT/REB	
2016	0	0	0	
2017	0	0	0	
2018	0	0	0	
2019	0	0	0	
2020	0	0	0	
2021	0	0	0	
2022	0	0	0	
2023	0	0	0	
2024	0	0	0	
2025	0	0	0	
Totals	0	0	0	

		10+ P	OINT GAMES
SCORIN	IG		
YEAR	10+	20+	
2016	14	2	
2017	16	0	
2018	17	0	
2019	15	1	
2020	15	1	
2021	23	1	
2022	5	1	
2023	11	0	
2024	3	0	
2025	0	0	
Totals	119	6	

									~ 4	DEED	DE		D 0	- 4 0 0	NI 0:		OTI	^^										
									CA	KEEK	KEC	JULA	AK S	<b>EASO</b>	N S	IAI	1511	US										
YEAR	TM	G	GS	MP	FGM	FGA	FG%	3PM	3PA	3P%	2PM	2PA	2P%	eFG%	FT	FTA	FT%	OR	DR	REB	RPG	Α	S	В	то	PF	PTS	PPG
2016	IND	34	8	681	87	241	.361	25	85	.294	62	156	.397	.413	92	101	.911	15	43	58	1.7	48	30	3	55	85	291	8.6
2017	IND	27	9	671	83	238	.349	17	69	.246	66	169	.391	.384	94	102	.922	16	70	86	3.2	39	31	5	40	60	277	10.3
2018	IND	34	20	871	108	291	.371	16	60	.267	92	231	.398	.399	76	91	.835	25	80	105	3.1	78	30	8	49	59	308	9.1
2019	IND	33	14	831	109	286	.381	20	69	.290	89	217	.410	.416	83	93	.892	22	73	95	2.9	71	19	3	55	83	321	9.7
2020	IND	19	11	502	74	214	.346	17	73	.233	57	141	.404	.386	77	81	.951	15	50	65	3.4	49	12	2	45	49	242	12.7
2021	IND	28	25	765	107	254	.421	12	47	.255	95	207	.459	.445	110	125	.880	25	55	80	2.9	56	18	1	54	53	336	12.0
2022	IND	34	8	553	82	182	.451	12	31	.387	70	151	.464	.484	45	52	.865	20	21	41	1.2	40	28	2	30	46	221	6.5
2023	MIN	33	21	763	86	213	.404	13	45	.289	73	168	.435	.434	55	66	.833	18	58	76	2.3	76	16	3	70	88	240	7.3
2024	CON	24	0	392	38	109	.349	6	24	.250	32	85	.376	.376	36	46	.783	11	26	37	1.5	19	11	1	15	29	118	4.9
2025	LVA	7	0	96	5	19	.263	2	7	.286	3	12	.250	.316	11	13	.846	3	10	13	1.9	6	3	1	5	12	23	3.3
Career		273	116	6125	779	2047	.381	140	510	.275	639	1537	.416	.415	679	770	.882	170	486	656	2.4	482	197	29	418	564	2377	8.7

# **CHEYENNE PARKER-TYUS • No. 32**

# Forward • 6-4 • Middle Tennessee '15 • 11th Year



# **WNBA CAREER HIGHLIGHTS**

- Selected No. 5 by Chicago in the 2015 WNBA Draft
- 2023 WNBA All-Star

# **2025 (LAS VEGAS)**

Will sit out for the start of the 2025 due to pregnancy

# **2024 (ATLANTA)**

Started 11 of 25 games while posting 9.2 ppg and 4.8 rpg prior to suffering a left ankle injury against Connecticut on Aug. 18. She was sidelined the remainder of the season.

# **2023 (ATLANTA)**

- Averaged career-bests of 15.0 ppg and
- Competed in her first All-Star Game.
- Scored a career-high 29 points against Seattle on Aug. 18.

# **2021 (ATLANTA)**

Missed the first six games of the season after testing positive for COVID-19 and was out the final 13 games after announcing her pregnancy on July 14 in The Players' Tribune.

# 2020 (CHICAGO)

Grabbed a career-best 15 rebounds against Minnesota on Sept. 2.

# 2017 (CHICAGO)

Missed the final 11 games of the season due to a right ankle injury.

# **OFFSEASON**

- Competed professionally overseas in China, France, Italy, Poland and South Korea.
- Spent the 2024-25 season playing for Bejing Great Wall and averaged 16.3 ppg and 6.8 rpg over 34 games.

# **COLLEGIATE HIGHLIGHTS**

- Played her first three years at High Point University before transferring to Middle Tennessee State University
- Averaged 18.6 ppg, 11.0 rpg and 4.0 bpg as a senior in 2014-15.
- 2012 and 2013 Big South Player of the Year
- 2013 All-Big South first team
- 2011 Big South All-Freshman Team.

# **PERSONAL**

- Married to Keevin Tyus, the couple have one daughter, Naomi, born in December 2021.
- Originally from New York, moved to High Point, North Carolina, in elementary school.

R	ECORD	WITH	TUO
	Games	Record	Record
Year	Missed	With	Without
2015	4	17-13	4-0
2016	9	14-11	4-5
2017	11	8-15	4-7
2018	0	13-21	0-0
2019	0	20-14	0-0
2020	2	10-10	2-0
2021	19	2-11	6-13
2022	0	14-22	0-0
2023	0	19-21	0-0
2024	15	9-16	6-9
2025	0	0-0	0-0
Totals	60	126-154	26-34

					SEA	SON HI	GHS					
	PTS	REBS	ASTS	STLS	BLKS	MIN	FGM	FGA	3PM	3PA	FTM	FTA
2015	8	7	2	1	4	22:31	4	6	0	0	2	3
2016	15	10	2	2	2	30:44	6	10	0	1	3	6
2017	11	7	3	2	3	22:30	4	7	0	2	5	6
2018	20	13	3	3	4	30:03	9	15	2	3	10	12
2019	22	12	3	3	6	29:41	9	16	2	2	8	9
2020	24	15	3	4	4	31:21	10	17	3	4	12	12
2021	18	7	5	5	2	28:12	7	14	3	4	6	6
2022	21	13	5	4	4	34:38	10	17	2	5	8	9
2023	29	14	4	4	4	37:58	10	20	3	4	11	12
2024	18	9	5	3	2	29:21	7	13	1	4	7	8
2025												

# **CHEYENNE PARKER-TYUS • No. 32**

				WNBA	RANKIN	IGS					2025	RE(	GULAR SEA	ASON H	GHS
	PPG	RPG	APG	SPG	BPG	MPG	FG%	3G%	FT%	PTS					
2015					22					REBS					
2016										ASTS					
2017										STLS					
2018		22			14		9			BLKS					
2019		21			12		21		15	MINS					
2020	24	17		22	11		5		19	_	A DEE	- n		FACON	1110110
2021										C	AKEE	КК	EGULAR S	EASON	HIGHS
2022	33	18			14		13		32	PTS	29		Chicago	A	ug. 18, 2023
2023	22	13		25	6		17		26	REBS	15		Minnesota		Sept. 2, 2020
2024									6	ASTS	5	7x,	last @ Dallas		July 5, 2024
2025										STLS	5		Minnesota	J	une 23, 2021
										BLKS	6	@	Minnesota	A	ug. 27, 2019
										MINS	37:58	@	Los Angeles	A	ug. 12. 2023

MILESTONES REACHED							
Mark	Opponent	Date	Game #				
1st Point	Indiana	6/5/2015	1				
1,000th Point	Seattle	8/10/2020	154				
2,000th Point	Seattle	7/12/2023	234				
100th Assist	Seattle	8/29/2020	160				
500th Rebound	@ Los Angeles	6/30/2019	124				
1,000th Rebound	Dallas	7/30/2022	209				

	UPCOMING MILESTONES								
Mark	Category	Current	Needs						
3,000	Points	2,548	452						
1,500	Rebounds	1,422	78						
1,000	Field Goals Made	975	25						
250	Blocked Shots	249	1						

	10+ RE	BOUND	S & ASSI	STS GAMES
	REB	ASTS	DUB-DUBS	
YEAR	10+	10+	PT/REB	
2015	0	0	0	
2016	1	0	1	
2017	0	0	0	
2018	4	0	3	
2019	6	0	3	
2020	3	0	3	
2021	0	0	0	
2022	5	0	5	
2023	8	0	7	
2024	0	0	0	
2025	0	0	0	
Totals	0	0	0	

		10+ P	DINT GAMES
SCORIN	IG		
YEAR	10+	20+	
2015	0	0	
2016	3	0	
2017	2	0	
2018	18	3	
2019	12	2	
2020	12	4	
2021	8	0	
2022	25	3	
2023	32	10	
2024	11	0	
2025	0	0	
Totals	123	22	

									CA	REER	RE	GULA	AR S	EASO	N S	TAT	ISTI	CS										
YEAR	TM	G	GS	MP	FGM	FGA	FG%	3РМ	3PA	3P%	2PM	2PA	2P%	eFG%	FT	FTA	FT%	OR	DR	REB	RPG	Α	S	В	то	PF	PTS	PPG
2015	CHI	30	0	279	28	70	.400	0	0	0	28	70	.400	.400	10	26	.385	30	44	74	2.5	6	7	21	16	40	66	2.2
2016	CHI	25	7	315	42	83	.506	0	1	.000	42	82	.512	.506	17	32	.531	35	46	81	3.2	6	12	5	19	42	101	4.0
2017	CHI	23	0	286	32	69	.464	0	3	.000	32	66	.485	.464	23	36	.639	31	47	78	3.4	13	8	15	21	38	87	3.8
2018	CHI	34	5	670	128	241	.531	6	19	.316	122	222	.550	.544	77	108	.713	60	136	196	5.8	23	19	36	48	94	339	10.0
2019	CHI	34	0	670	107	233	.459	5	18	.278	102	215	.474	.470	80	95	.842	62	135	197	5.8	30	25	42	45	81	299	8.8
2020	CHI	20	13	497	97	175	.554	15	32	.469	82	143	.573	.597	58	68	.853	47	81	128	6.4	30	26	18	55	63	267	13.4
2021	ATL	13	11	270	50	110	.455	10	30	.333	40	80	.500	.500	22	28	.786	13	45	58	4.5	16	15	12	17	28	132	10.2
2022	ATL	36	35	942	176	352	.500	12	55	.218	164	297	.552	.517	62	78	.795	59	163	222	6.2	71	37	32	72	98	426	11.8
2023	ATL	40	38	1066	232	481	.482	15	54	.278	217	427	.508	.498	121	146	.829	87	180	267	6.7	71	43	59	90	114	600	15.0
2024	ATL	25	11	492	83	187	.444	3	14	.214	80	173	.462	.452	62	70	.886	31	90	121	4.8	37	21	9	52	60	231	9.2
2025	LVA																											
Career		280	120	5487	975	2001	.487	66	226	.292	909	1775	.512	.504	532	687	.774	455	967	1422	5.1	303	213	249	435	658	2548	9.1

# KIAH STOKES • No. 41



2022 & 2023 WNBA Champion

2015 WNBA All-Defensive 2nd Team

# Center • 6-3 • Connecticut '15 • 10th Year

# **2022 (LAS VEGAS)**

- Missed first 4 games of year (overseas) .
- Led or tied for team lead in rebounds 3 times

# **2021 (LAS VEGAS)**

- Signed on July 2 but did not play that day.
- Averaged 9.0 rpg. in 8 starts

# **2016 (NEW YORK)**

- Missed the final 7 games of the regular season with a hip injury.
- Set a WNBA record for highest
- rebound aveage by a player who didn't start a game.

# **2019 (NEW YORK)**

Did Not Play (personal reasons)

# **2017 (NEW YORK)**

 Led the team in blocked shots and ranked second in rebounding.

# **COLLEGIATE HIGHLIGHTS**

- During her four years, UConn posted a 146-10
   (.936) record, claimed the 2013, 2014 and 2015
   NCAA Championships, advanced to the 2012 Final Four and claimed two conference regular season titles and three conference tournament crowns.
- 2015 American Athletic Conference Defensive Player of the Year.
- Set a UConn single-season blocked shots record (147) as a senior and capped her career ranked
   No. 3 among all-time UConn blocks leaders (325).

# **PERSONAL**

- Father Greg was an All-American basketball player at Iowa who played for the Philadelphia 76ers and won gold with the 1983 USA Pan Ameri-can Games Team.
- Majored in psychology

# GO TO KIAH STOKES' COMPLETE BIO ONLINE

 Online bio includes items such as expanded WNBA statistics, more notes, college, international and USA Basketball statistics, and more!

# 2015 All-Rookie Team 2025 (LAS VEGAS)

WNBA CAREER HIGHLIGHTS

•

# **2024 (LAS VEGAS)**

 Suffered a potential concussion with 9.5 seconds remaining in the 3rd quarter of the Aces Semifinal Game 2 against the New York Liberty and did not return. She missed the final two games.

# **2023 (LAS VEGAS)**

- Won the WNBA Championship.
- Opened the playoffs with a 15-rebound performance, which at the time was the secondhighest in Aces playoff history, and also is her playoff career high.
- Grabbed 10 boards on Sept. 17, her first back-toback games with double-digit rebounding since 2021
- Missed Game 4 of the Finals (right foot).
- Hauled in a career- high-tying 17 rebounds at Chicago on July 25.
- Had 4 double-digit re-bounding games...Moved into the starting line-up for the final 22 games after Candace Parker was sidelined (left foot).

R	ECORD	WITH	OUT
	Games	Record	Record
Year	Missed	With	Without
2015	0	23-11	0-0
2016	7	19- 8	2- 5
2017	0	22-12	0- 0
2018	4	6-24	1- 3
2019	34	0- 0	10-24
2020	0	2-20	0- 0
2021	9	14-10	6- 3
2022	5	22- 9	4- 1
2023	0	34- 6	0- 0
2024	1	26- 13	1- 0
2025	0	4-3	0-0
Totals	60	<b>172-116</b>	24-36

# KIAH STOKES • No. 41

	WNBA RANKINGS												GULAR SEASOI	N HIGHS
	PPG	RPG	APG	SPG	BPG	MPG	FG%	3G%	FT%	PTS	7		Los Angeles	May 30
2015		12th			4th					REBS	7	3x,	last at Seattle	June 1
2016		7th			6th					ASTS	1	4x,	last vs Los Angeles	May 30
2017		17th			11th					STLS	2		Los Angeles	May 30
2018					18th					BLKS	1	3x,	last vs Los Angeles	May 30
2019	D	NP Persor	nal							MINS	22:41	@	Connexticut	May 20
2020		16th			9th					•	ADEE	ם ם	ECIII AD CEAC	ON LUCUS
2021		22nd								C	AKEEI	KK	EGULAR SEAS	UN HIGHS
2022					18th					PTS	23		Phoenix	June 4, 2017
2023		21st			16th					REBS	17	2x,	Last @ Chicago	July 25, 2023
2024		26th			15th					ASTS	7	@	Chicago	Sept. 17, 2021
2025		25								STLS	4		Atlanta	Sept. 1, 2015
										BLKS	8		Connecticut	July 16, 2015
	OF A CONTINOUS										38		Atlanta	June 22, 2016

					SEA	SON HI	GHS						
	PTS	REBS	ASTS	STLS	BLKS	MIN	FGM	FGA	3PM	3PA	FTM	FTA	
2015	13	11	4	4	8	35:33	6	8	0	1	5	6	
2016	12	14	2	2	4	37:46	6	8	0	0	5	8	
2017	23	17	4	2	3	30:47	6	10	0	1	11	12	
2018	12	15	3	2	3	33:38	5	7	0	0	2	4	
2019	DN	IPPerso	nal										
2020	15	12	4	2	3	36:29	6	12	5	8	2	2	
2021	5	13	7	2	3	34:53	2	3	1	2	2	2	
2022	9	10	3	2	3	28:45	4	5	1	3	2	4	
2023	7	17	2	3	4	31:21	3	6	1	3	2	2	
2024	11	12	3	2	6	27:32	4	6	3	4	2	4	
2025	7	7	1	2	1	22:41	2	2	1	2	2	2	

MILESTONES REACHED										
Mark	Opponent	Date	Game #							
1st Point 1,000th Point	<ul><li>@ Los Angeles</li><li>@ Los Angeles</li></ul>	5/21/2015 7/7/2024	1 261							
1,000th Rebound	Chicago	9/2/2021	166							
1,500th Rebound	Connecticut	6/21/2024	256							

1,50011111000110	connecticat	0/21/2021	230
200th Assist	@ Chicago	8/25/2024	270
10+ REB	OUNDS & AS	SISTS GAM	ES

	. •		<b>U U</b> 7 1 <b>U U</b> 1	0.0 0/0
	REB	ASTS	DUB-DUBS	
YEAR	10+	10+	PT/REB	
2015	7	0	3	
2016	6	0	0	
2017	8	0	4	
2018	5	0	1	
2019		DNPPersor	nal	
2020	2	0	0	
2021	5	0	0	
2022	1	0	0	
2023	4	0	0	
2024	3	0	0	
2025	0	0	0	
Totals	41	0	8	

# **UPCOMING MILESTONES**

<b>Mark</b> n/a	Category	Current	Needs

	10+ POINT GAMES											
SCORIN	SCORING											
YEAR	10+	20+										
2015	5	0										
2016	5	0										
2017	5	1										
2018	2	0										
2019		DNPPersona										
2020	5	0										
2021	0	0										
2022	0	0										
2023	1	0										
2024	1	0										
2025	0	0										
Totals	23	1										

	CAREER REGULAR SEASON STATISTICS																											
YEAR	TM	G	GS	MP	FGM	FGA	FG%	3РМ	3PA	3P%	2PM	2PA	2P%	eFG%	FT	FTA	FT%	OR	DR	REB	RPG	Α	S	В	то	PF	PTS	PPG
2015	NYL	34	6	862	82	150	.547	0	2	.000	82	148	.554	.547	33	48	.688	60	159	219	6.4	26	24	67	37	76	197	5.8
2016	NYL	27	0	650	75	117	.641	0	0		75	117	.641	.641	37	59	.627	63	138	201	7.5	20	18	38	30	77	187	6.9
2017	NYL	34	12	666	60	113	.531	0	1	.000	60	112	.536	.531	43	54	.796	77	137	214	6.3	30	12	39	40	94	163	4.8
2018	NYL	30	4	427	42	77	.545	0	0		42	77	.545	.545	8	15	.533	43	91	134	4.5	12	11	19	21	56	92	3.1
2019		D	NPP	ersona	I																							
2020	NYL	22	22	601	51	137	.372	20	85	.235	31	52	.596	.445	4	7	.571	28	119	147	6.7	26	11	26	28	45	126	5.7
2021	NYL	9	0	135	6	11	.545	1	2	.500	5	9	.556	.591	2	2	1.000	8	30	38	4.2	5	4	6	6	14	15	1.7
2021	LVA	15	8	308	10	17	.588	0	0		10	17	.588	.588	2	4	.500	27	65	92	6.1	15	6	10	7	19	22	1.5
2021	TOT	24	8	443	16	28	.571	1	2	.500	15	26	.577	.589	4	6	.667	35	95	130	5.4	20	10	16	13	33	37	1.5
2022	LVA	31	4	475	26	61	.426	5	24	.208	21	37	.568	.467	13	16	.813	29	107	136	4.4	20	14	25	18	39	70	2.3
2023	LVA	40	22	792	36	83	.434	5	27	.185	31	56	.554	.464	9	18	.500	45	189	234	5.9	23	26	39	17	70	86	2.2
2024	LVA	39	29	717	20	62	.323	9	40	.225	11	22	.500	.395	6	9	.667	23	161	184	4.7	28	21	33	15	68	55	1.4
2025	LVA	7	7	124	3	10	.300	1	7	.143	2	3	.667	.350	3	4	.750	11	27	38	5.4	4	3	3	0	11	10	1.4
Career		288	114	5756	411	838	.490	41	188	.218	370	650	.569	.515	160	236	.678	413	1223	1636	5.7	209	150	305	220	569	1023	3.6

# A'JA WILSON • No. 22



# Center/Forward • 6-4 • South Carolina '18 • 7th Year

# **2023 (LAS VEGAS)**

- Won the WNBA Championship and earned WNBA Finals M'VP after averaging 21.3 ppg, 12.5 rpg and 1.3 bpg in the Finals.
- Grabbed a league Finals-record 16 defensive rebounds in Game 4.
- Scored 30 or more points in a WNBA playoff record 3-straight games (38 points vs Chicago in Game 1 of the First Round, 34 points vs Dallas in Game 2 of the Semifinals and 30 points vs Dallas in Game 3) WNBA and Associated Press Defensive Player of the Year and WNBA All-Defensive First Team.
- WNBA All-Star leading vote-getter.
- 3-time Western Conference Player of the Month and 5-time Western Conference Player of the Week.
- Scored 30 or more points 9 times, 6 in the regular season and 3 in the playoffs.
- Tied a then-franchise scoring record with 40 points vs. the Mystics on Aug. 11; rewrote the record with a WNBA record-tying 53 points on Aug. 22 at Atlanta.

# **2022 (LAS VEGAS)**

 Named WNBA MVP for 2nd time (7th player with multiple MVPs).

# **2020 (LAS VEGAS)**

Named WNBA MVP (5th youngest in history)

# **2019 (LAS VEGAS)**

- Led or tied for the team lead in scoring on 11 occasions, in rebounding on 9 occasions, and in assists 1 time.
- Reached double figures in scoring on 23 occasions and in rebounding on 3 occasions.
- · Missed 8 games due to injury (ankle).

# **2018 (LAS VEGAS)**

• Scored the second most points by a rookie (35) in franchise history at Indiana on June 12.

# **INTERNATIONAL (USA)**

- Led the USA to the gold medal and a 6-0 record at the 2024 Olympics; averaged team-highs of 18.7 ppg, 10.2 rpg, 1.5 spg and 2.7 bpg, while finishing ranked 3rd for scoring, 2nd for rebounding and 1st for blocked shots among the 12-team
- 2020 Olympic gold medalist
- 2022, 2018 FIBA World Cup gold medalist & 2022 FIBA World Cup M'VP.
- 2013 & 2015 FIBA U19 World Cup gold medalist & 2015 FIBA U19 M'VP
- 2014 FIBA Americas U18 gold medalist

# **COLLEGIATE HIGHLIGHTS**

- 2017 NCAA Champion
- · 2017 Final Four Most Outstanding Player
- 2018 National Player of the Year (consensus)
- 4-time All-American
- 2-time SEC Defensive Player of the Year

# **PERSONAL**

- Authored the New York Times bestselling book "Dear Black Girls: How to Be True to You."
- Announced her Nike signature shoe, the A'ONE, on May 11, 2024, in South Carolina.
- Named to the TIME100 as one of the 100 most influential people of 2024.
- Enjoys eating Chipotle and Chik-fil-A
- Father, Roscoe, played professional basketball internationally for 10 years.
- Is a member of the WNBA and WNBPA Social Justice Council.
- First WNBA player to partner with Mountain Dew.

# GO TO A'JA WILSON'S COMPLETE BIO ONLINE

 Online bio includes items such as expanded WNBA statistics, more notes, college, international and USA Basketball statistics, and more!

# WNBA CAREER HIGHLIGHTS

- 2022 & 2023 WNBA Champion
- 2023 WNBA Finals M'VP
- 2024, 2022 & 2020 WNBA M'VP
- 2023 & 2022 WNBA Defensive Player of the Year
- 2023, 2022 & 2020 All-WNBA First Team
- 2021 All-WNBA Second Team
- 2024, 2023 & 2022 WNBA All-Defensive First
- 2020 WNBA All-Defensive Second Team
- 2024, 2023, 2022, 2021, 2019 & 2018 All-Star
- 2023, 2022 & 2019 All-Star Team Captain
- 2023 & 2022 WNBA All-Star Leading Vote-Getter
- 2018 WNBA Rookie of the Year (unanimous)
- 2018 WNBA All-Rookie Team
- 12-time Western Conference Player of the Month (May, June, July and Sept. 2024; June, July and Aug. 2023; May and July 2022; June 2021; Aug. and Sept. 2020)
- 22-time Western Conference Player of the Week (6 times in 2024, 5 times in 2023, 5 times in 2022, 2 times each in 2019 and 2020, 1 time each in 2018 and 2021)
- 3-time WNBA Rookie of the Month (2018).

# **2025 (LAS VEGAS)**

# **2024 (LAS VEGAS)**

- Became the first player in WNBA history to score 1'000 points in a single season.
- Named M'VP for the 3rd time (4th player with three MVPs)
- Is the first player in league history to lead the W in points, rebounds and blocked shots in the same season.
- Opened the year with five-straight 20-point, 10-rebound performances.
- Named May, June and July Western Conference Player of the Month.
- Became the franchise's leading scorer on July 7 and leading rebounder on June 29.

RI	ECORD	WITH	OUT
Year	Games Missed	Record With	Record Without
2018	0	14-19	0-0
2019	8	15-11	6-2
2020	0	18- 4	0-0
2021	0	24- 8	0-0
2022	0	26-10	0-0
2023	0	34- 6	0-0
2024	2	25- 12	1-1
2025	0	4-3	0-0
Totals	10	160-73	7-3

# A'JA WILSON • NO. 22

	WNBA RANKINGS												
	PPG	RPG	APG	SPG	BPG	MPG	FG%	3G%	FT%	P			
2018	3rd	6th			6th	16th	24th			R			
2019	7th	17th			4th					A			
2020	2nd	6th		24th	1st	10th	21st			S			
2021	6th	8th	21st		11th	10th	21st		10th	B			
2022	5th	2nd		12th	1st	19th	12th	16th		_ N			
2023	3rd	2nd		10th	1st	23rd	3rd		30th				
2024	1st	2nd	36th	5th	1st	4th	7th		17th				
2025	2	3	19	3	1	10	27		6*	_ P			

					SEA	SON HI	GHS					
	PTS	REBS	ASTS	STLS	BLKS	MIN	FGM	FGA	3PM	3PA	FTM	FTA
2018	35	16	8	3	7	39:32	16	24	0	0	14	18
2019	39	12	5	3	7	40:52	14	20	0	1	11	14
2020	31	16	4	4	5	38:52	11	21	0	0	12	12
2021	30	15	8	4	3	43:18	10	24	1	1	12	12
2022	35	16	5	4	5	37:56	13	24	3	5	13	15
2023	53	15	5	5	6	36:27	17	25	1	3	20	21
2024	42	20	6	6	6	41:28	16	28	3	6	13	14
2025	35	16	6	3	4	37:41	12	22	1	3	10	12

		2025	REG	SULAR SEAS	SON HIGHS
	PTS	35		Los Angeles	May 30
	REBS	16	@	New York	May 17
	ASTS	6		Los Angeles	May 30
	STLS	3	3x,	last at Seattle	June 1
	BLKS	4	@	Seattle	June 1
	MINS	37:41		Washington	May 23
_	C	V DEE	D DI	ECIII AD SE	V CUN FIGHE

PTS	53	@	Atlanta	Aug. 22, 2023
REBS	20	@	Seattle	July 10, 2024
ASTS	8	2x,	Last @ Dallas	July 11, 2021
STLS	6	V	Dallas	June 5, 2024
BLKS	7	2x,	Last @ Atlanta	Sept. 5, 2019
MINS	43:18	@	Minnesota	June 25, 2021

MI	LESTONES R	EACHED	
Mark	Opponent	Date	Game #
1st Point	@ Connecticut	5/20/2018	1
1,000th Point	Phoenix	8/20/2019	53
2,000th Point	Washington	8/17/2021	104
3,000th Point	@ Connecticut	6/8/2023	157
4,000th Point	@ Los Angeles	6/9/2024	198
1,000th Rebound	@ Chicago	5/28/2022	122
2,000th Rebound	Atlanta	8/30/2024	220
500th Assist	Washington	5/23/2025	230
200th Steal	Phoenix	9/10/2023	189
100th Block	@ Phoenix	9/8/2019	59
400th Block	@ Seattle	7/10/2024	210

	10+ RE	BOUND	S & ASS	SISTS G	AMES
	REB	REB	ASTS	DUB-DU	BS
YEAR	10+	20+	10+	PT/REB	PT/AST
2018	10	0	0	10	0
2019	3	0	0	3	0
2020	7	0	0	7	0
2021	17	0	0	17	0
2022	17	0	0	17	0
2023	22	0	0	22	0
2024	23	1	0	23	0
2025	4	0	0	3	0
Totals	103	1	0	102	0

OMING CAREER	MILESTON	IES
Category	Current	Needs
Points	4,936	64
Steals	285	15
	Category Points	Points 4,936

	10+ POINT GAMES										
SCORIN	SCORING										
YEAR	10+	20+	30+	40+	50+						
2018	33	18	3	0	0						
2019	23	7	1	0	0						
2020	22	15	1	0	0						
2021	30	14	1	0	0						
2022	34	20	1	0	0						
2023	38	29	6	2	1						
2024	38	34	11	2	0						
2025	7	3	2	0	0						
Totals	225	140	26	4	1						

									CA	REEF	RE	GUL/	AR S	EASC	)N S	TAT	ISTI	cs										
YEAR	TM	G	GS	MP	FG	FGA	FG%	3P	3PA	3P%	2P	2PA	2P%	eFG%	FT	FTA	FT%	OR	DR	REB	RPG	Α	S	В	то	PF	PTS	PPG
2018 *	LVA	33	33	1010	245	530	.462	0	0		245	530	.462	.462	192	248	.774	66	198	264	8.0	74	27	55	46	68	682	20.7
2019 *	LVA	26	25	739	158	330	.479	0	1	.000	158	329	.480	.479	114	144	.792	42	125	167	6.4	47	13	45	56	52	430	16.5
2020	LVA	22	22	697	166	346	.480	0	0		166	346	.480	.480	118	151	.781	34	154	188	8.5	45	27	44	35	49	450	20.5
2021 *	LVA	32	32	1021	207	466	.444	1	1	1.000	206	465	.443	.445	169	193	.876	63	235	298	9.3	98	28	40	46	49	584	18.3
2022 *	LVA	36	36	1080	260	519	.501	31	83	.373	229	436	.525	.531	152	187	.813	66	273	339	9.4	75	52	70	61	76	703	19.5
2023 *	LVA	40	40	1228	335	601	.557	9	29	.310	326	572	.570	.565	233	287	.812	82	298	380	9.5	64	55	89	62	85	912	22.8
2024	LVA	38	38	1308	385	743	.518	19	60	.317	366	683	.536	.531	232	275	.844	79	372	451	11.9	88	68	98	48	67	1021	26.9
2025	LVA	7	7	228	53	115	.461	4	16	.250	49	99	.495	.478	44	48	.917	15	54	69	9.9	27	14	17	21	12	154	22.0
Career		234	233	7312	1809	3650	.496	64	190	.337	1745	3460	.504	.504	1254	1533	.818	447	1709	2156	9.2	518	285	458	376	458	4936	21.1

# **JACKIE YOUNG • No. 0**



# Guard • 5-11 • Notre Dame '19 • 6th Year

# **2022 (LAS VEGAS)**

- Won WNBA Championship
- Named WNBA Most Improved Player
- Named WNBA Western Conference Player of the Week for games played May 16-22
- Scored in double figures in 30 of 34 games, including 11 games of 20 or more, and a seasonhigh 26 vs. Connecticut on June 2

# **2021 (LAS VEGAS)**

- Scored a career-high 29 points vs. Minnesota on
- Her 14 made field goals on September 8 vs. Minnesota were tied for the most in the league this year, and are the most by a WNBA player since the 2018 season
- Handed out a season-high 6 assists vs. Atlanta on July 4
- Picked up a season-high 4 steals vs. Dallas on Sept. 13.

# **2019 (LAS VEGAS)**

- Became the second Notre Dame player to be drafted No. 1 overall (Jewell Loyd)
- Became the third junior to be drafted No. 1 overall (Candace Parker, Tennessee, 2008; Jewell Loyd, Notre Dame, 2015)
- Handed out a career-high 10 assists on 2 occasions-vs. Phoenix on August 20, and vs. Indiana on June 29.
- Recorded her first career double-double vs. Phoenix on August 20, handing out 10 assists and grabbing 10 rebounds. She narrowly missed a triple-double, scoring 8 points.
- Averaged 8.3 points, and 4.9 assists, while connecting on 38.9% of her 3-pointers, and 88.1% from the free throw line after the All-Star Break (14 regular season games).

# **INTERNATIONAL (USA)**

- One of the first two players to ever earn both 3x3 (2020) and 5x5 (2024) Olympic gold medals.
- Helped the USA to a 3-0 record and first place in 2024 FIBA Olympic Qualifying Tournament.
- Participated in the 2023 USA National Team training camp and two collegiate exhibition games against Duke and Tennessee; averaged 7.5 ppg, 4.5 apg and 2.0 spg (tied for team high) as the USA went 2-0.

- Invited to attend 2022 USA National Team training camp ahead of the 2022 FIBA World Cup, but did not attend due to the Las Vegas Aces WNBA Finals run.
- Member of the USA 3×3 World Beach Games Team, helped the USA to a 3-1 record at the event in Doha, Qatar, losing in the quarterfinals in overtime to Brazil.

### **COLLEGIATE CAREER**

- 2018 NCAA Champion
- 2019 AP All-America honorable mention
- 2019 ACC Tournament MVP
- 2019 All-ACC second team
- 2017 ACC All-Freshman Team
- Hit the game-tying jumper with 45 seconds remaining in the 2018 national championship game vs Mississippi State, knotting the score at 58-all. Also secured the steal with three seconds left that set-up Arike Ogunbowale's game-winning

# **HIGH SCHOOL CAREER**

- 2016 Naismith Player of the Year
- 2016 Indiana's Miss Basketball

### **PERSONAL**

- Hails from Princeton, Indiana
- Has played professionally in the offseason in Australia, Israel and Turkey.

# **GO TO JACKIE YOUNG'S COMPLETE BIO ONLINE**

Online bio includes items such as expanded WNBA statistics, more notes, college, international and USA Basketball statistics, and more!

Year	Games Missed	Record With	Record Without
2019	0	21-13	0-0
2020	0	18-4	0-0
2021	0	24-8	0-0
2022	2	24-10	2-0
2023	0	34-6	0-0
2024	3	24- 12	2-1
2025	0	4-3	0-0
Totals	5	149-55	3-1

RECORD WITHOUT

# WNBA CAREER HIGHLIGHTS

- 2022 & 2023 WNBA Championship
- 2022 WNBA Most Improved Player Award Winner
- 2023 All-WNBA Second Team
- 2024, 2023 & 2022 WNBA All-Star
- 1-time Western Conference Player of the Week

# **INTERNATIONAL CAREER (USA)**

- Claimed gold at the 2024 Paris Olympics and, along with Kelsey Plum, are the first to claim gold in both 3x3 and five-on-five; averaged 9.5 ppg, 2.3 apg and 1.5 spg.
- 2020 Olympic gold medalist (3x3)
- Helped the USA finish first at the 2024 Olympic Qaulifying Tournament in Belgium.

# **2025 (LAS VEGAS)**

# **2024 (LAS VEGAS)**

Notched a career-first points/assists doubledouble with 22 points and 11 assists against LA on May 18.

# **2023 (LAS VEGAS)**

- Won WNBA Championship
- All-Star Game starter
- Named All-WNBA & Associated Press All-League Second Team
- Scored a career-high 30 points (12-18 FGs. 4-7 3pt FGs, 2-4 FTs) at LA on May 25
- Scored 20 or more points in 15 games
- Had 1 double-double with 24 points and 10 rebounds vs Chicago on Aug. 24

# JACKIE YOUNG • No. 0

					WNB	A RANK	(INGS	3						2025	RE	<b>GULAR SEASON</b>	HIGHS
	PPG	RPG	Α	PG	SPG	BPG	. n	ИPG	FG%		3G%	FT%	PTS	26		Los Angeles	May 30
2019			-										REBS	5	2x,	last vs Washington	May 23
2020			2:	3rd					16th				ASTS	5	@	New York	May 17
2021	25th		18	8th	23rd		1	l1th	11th			21st	STLS	2	4x,	last at Seattle	June 1
2022	12th		14	4th	13th			3rd	22nd		3rd	13th	BLKS	1	2x,	last at Golden State	June 7
2023	11th		1	5th	14th		1	L8th	7th		2nd	16th	MINS	36:27	@	New York	May 17
2024	16th		7	'th	29th		1	L2th				11th	_	4 DEE		FOUL 4 D 0 F 4 0 0	NUMBER
2025	15		3	30	29			20				26*	C	AKEE	КК	EGULAR SEASO	N HIGHS
													PTS	34	@	Phoenix	June 13, 2024
					CEA	201111	CLIC						REBS	11	@	Seattle	May 18, 2021
					SEA	SON HI	GH2						ASTS	14	@	Phoenix	Sept. 1, ,2024
	PTS	REBS	ASTS	STLS	BLKS	MIN	FGM	FGA	3PM	3PA	FTM	FTA	STLS	4	5x,	Last vs. Los Angeles	Aug. 19, 2023
2019	17	10	10	3	2	35:08	5	14	2	3	9	12	BLKS	2	5x,	Last vs. Phoenix	May 14, 2024
2020	20	7	9	4	1	32:42	8	15	1	2	5	6	MINS	41		Washington	June 25, 2022

MILESTONES REACHED								
Mark	Opponent	Date	Game #					
1st Point	Los Angeles	5/26/2019	1					
1,000th Point	Los Angeles	5/23/2022	96					
2,000th Point	Chicago	8/24/2023	156					
500th Assist	New York	6/29/2023	137					
500th Rebound	Minnesota	5/28/2023	126					
200th Steal	New York	8/17/2024	186					

40:27

41:21

37:31

40:00

36:27

		UPCOMING I	MILESTONES	
	<b>Mark</b> 3,000	<b>Category</b> Points	Current 2,798	Needs 202
-				
-				

	10+ RE	BOUND	S & ASS	ISTS G	AMES							
	REB	EB ASTS DUB-DUBS										
YEAR	10+	10+	PT/REB	PT/AST	REB/AST							
2019	1	1	0	0	1							
2020	0	0	0	0	0							
2021	2	0	2	0	0							
2022	0	0	0	0	0							
2023	1	0	1	0	0							
2024	0	5	0	5	0							
2025	0	0	0	0	0							
Totals	4	6	3	5	1							

	10+ POINT GAMES												
SCORIN	IG												
YEAR	10+	20+	30+										
2019	7	0	0										
2020	12	2	0										
2021	21	4	0										
2022	30	11	0										
2023	37	15	1										
2024	29	11	2										
2025	6	2	0										
Totals	142	45	3										

									$C\Lambda$	DEED	DE	2111 /	DC	<b>EASO</b>	M C.	ТЛТ	ICTI	CC										
									CA	KEER	VE.	JULF	NN 3	EASU	IN O	IAI	1311	US										
YEAR	TM	G	GS	MP	FG	FGA	FG%	3P	3PA	3P%	2P	2PA	2P%	eFG%	FT	FTA	FT%	OR	DR	REB	RPG	Α	S	В	то	PF	PTS	PPG
2019	LVA	34	34	767	76	236	.322	14	44	.318	62	192	.323	.352	59	73	.808	23	88	111	3.3	153	26	12	53	47	225	6.6
2020	LVA	22	0	568	93	189	.492	3	13	.231	90	176	.511	.500	52	61	.852	18	77	95	4.3	67	15	2	35	39	241	11.0
2021	LVA	32	32	1018	155	307	.505	5	20	.250	150	287	.523	.513	75	90	.833	21	110	130	4.1	103	36	11	47	58	390	12.2
2022	LVA	34	34	1129	191	401	.476	50	116	.431	141	285	.495	.539	110	128	.859	43	105	148	4.4	132	48	8	43	81	542	15.9
2023	LVA	40	40	1259	249	476	.523	89	198	.449	160	278	.576	.617	117	135	.867	26	134	160	4.0	151	52	5	70	80	704	17.6
2024	LVA	37	37	1205	201	467	.430	70	208	.337	131	259	.506	.505	111	128	.867	26	135	161	4.4	197	37	8	78	92	583	15.8
2025	LVA	7	7	211	40	93	.430	12	39	.308	28	54	.519	.495	21	26	.808	3	20	23	3.3	20	8	2	17	14	113	16.1
Career		206	184	6155	1005	2168	.464	243	638	.381	762	1530	.498	.520	545	641	.850	159	669	828	4.0	823	222	48	343	411	2798	13.6



# LAST 5 GAMES (INCLUDES 2024 REGULAR SEASON)

			LA	313	GA	IVIES	(114	CLU	DES	2024	+ KE	GUL	AR.	SEA	SUN	,					
KIERSTAN BE	LL																				
GAME	W/L	MIN	PTS	FGM	FGA	FG%	3РМ	3PA	3P%	FTM	FTA	FT%	ORB	DRB	REB	AT	то	ST	ВК	PF	+/-
6/02 - LVA @ GSV	L	7	0	0	2	0.0	0	2	0.0	0	0	0.0	0	1	1	1	0	0	0	0	-2
6/01 - LVA @ SEA	DNP																				
5/30 - LVA vs LAS	DNP																				
5/25 - LVA @ SEA	L	2	3	1	1	100	1	1	100	0	0	0.0	0	1	1	1	0	0	0	0	-1
5/23 - LVA vs. WAS	W	8	0	0	2	0.0	0	2	0.0	0	0	0.0	0	0	0	0	0	1	0	0	-6
CRYSTAL BRA	DEO	DN																			
			DTC	ECD4	FC 4	FC0/	2004	204	200/	ETD 4	FTA	FT0/	000	DDD	DED		то.	C.T.	DI	DE	.,
<b>GAME</b> 6/02 - LVA @ GSV	W/L L	MIN 5	<b>PTS</b> 0	<b>FGM</b> 0	FGA 2	<b>FG%</b> 0.0	<b>3PM</b> 0	<b>3PA</b> 1	<b>3P%</b> 0.0	<b>FTM</b> 0	<b>FTA</b> 0	<b>FT%</b> 0.0	1	DRB 2	<b>REB</b> 3	AT 1	<b>TO</b> 0	<b>ST</b> 0	<b>BK</b> 0	<b>PF</b> 0	+/- -2
6/01 - LVA @ SEA	DNP	J	U	U	2	0.0	U		0.0	U	U	0.0	1	2	3	1	U	U	U	U	-2
5/30 - LVA vs LAS	DNP																				
5/25 - LVA @ SEA	L	5	0	0	0	0.0	0	0	0.0	0	0	0.0	0	0	0	0	0	0	1	2	-12
5/23 - LVA vs. WAS	W	6	2	1	2	50.0	0	0	0.0	0	0	0.0	0	0	0	0	1	0	0	1	2
DAMA EVANO																					
DANA EVANS																					,
GAME	W/L	MIN	PTS	FGM	FGA	FG%	3PM	3PA	3P%	FTM	FTA	FT%	ORB	DRB	REB	AT	TO	ST	BK	PF	+/-
6/02 - LVA @ GSV 6/01 - LVA @ SEA	L W	18 21	7 9	2 3	7 9	28.6 33.3	1 2	1 5	100 40.0	2 1	4 1	50.0 100	1 0	0	1 0	0 3	0 1	0	0 0	0 2	-11
5/30 - LVA @ SEA	W	15	5	1	5	20.0	1	3	33.3	2	2	100	0	0	0	2	1	0	1	0	15 -22
5/25 - LVA @ SEA	L	19	6	2	7	28.6	2	3	66.7	0	0	0.0	0	0	0	2	0	0	2	0	22
5/23 - LVA vs. WAS	W	20	5	2	6	33.3	1	3	33.3	0	0	0.0	1	1	2	2	0	0	1	1	6
CHELCEA CDA	V																				
CHELSEA GRA		BAINI	DTC	ECN4	FC 4	FC0/	2084	204	200/	FT0.4		FT0/	000	DDD	DED		то.	C.T.	DI	DE	.,
6/02 - LVA @ GSV	W/L L	MIN 27	<b>PTS</b> 16	<b>FGM</b> 7	<b>FGA</b> 11	<b>FG%</b> 63.6	<b>3PM</b> 2	<b>3PA</b> 4	<b>3P%</b> 50.0	<b>FTM</b> 0	<b>FTA</b> 0	<b>FT%</b> 0.0	ORB 1	DRB 2	<b>REB</b> 3	<b>AT</b> 1	<b>TO</b> 1	<b>ST</b> 0	<b>BK</b> 3	<b>PF</b> 1	<b>+/-</b> -17
6/01 - LVA @ SEA	W	34	10	3	6	50.0	2	3	66.7	2	2	100	0	4	4	6	0	0	6	1	2
5/30 - LVA vs LAS	W	15	5	1	5	20.0	1	3	33.3	2	2	100	0	0	0	2	1	0	1	0	-22
5/25 - LVA @ SEA	L	25	8	2	7	28.6	1	3	33.3	3	4	75.0	1	1	2	3	1	0	2	1	-14
5/23 - LVA vs. WAS	W	34	17	7	17	41.2	2	8	25.0	1	1	100	0	4	4	2	1	0	3	2	2
MECANICUET	A F.C.C	NA.																			
MEGAN GUST																					
GAME	W/L		PTS	FGM	FGA	FG%	3PM	3PA	3P%	FTM	FTA	FT%		DRB	REB	AT	то	ST	BK	PF	+/-
9/19/24 - LVA vs. DA		29	24	9	16	56.3	2	6	33.3	4	5	80.0	5	2	7	1	1	2	2	3	19
9/17/24 - LVA @ SEA 9/15/24 - LVA vs. CO		8 19	0 8	0 3	0 5	0.0 60.0	0 2	0 2	0.0 100	0	0	0.0	0	1 2	1 2	0	0 2	0 1	0 0	1 2	-3 -4
9/13/24 - LVA 03. CO		3	3	1	1	100	1	1	100	0	0	0.0	0	0	0	0	0	0	0	1	6
9/1124 - LVA @ IND	W	5	2	1	1	100	0	0	0.0	0	0	0.0	0	0	0	0	0	0	0	0	9
LIZ KITLEY																					
GAME	W/L		PTS	FGM	FGA	FG%	3PM	3PA	3P%	FTM	FTA	FT%		DRB	REB	AT	TO	ST	BK	PF	+/-
6/02 - LVA @ GSV	L	8	0	0	0	0.0	0	0	0.0	0	0	0.0	0	1	1	0	0	0	0	0	-6
6/01 - LVA @ SEA	W	6	0	0	0	0.0	0	0	0.0	0	0	0.0	0	0	0	0	0	0	2	4	1
5/30 - LVA vs LAS	W	11	0	0	2 8	0.0	0	0	0.0	0	0	0.0	0	1	1 5	0	0	1	1 0	3 3	-14 7
5/25 - LVA @ SEA 5/23 - LVA vs WAS	L DNP	16	11	5	٥	62.5	0	1	0.0	1	2	50.0	3	2	Э	0	2	2	U	3	,
.,																					
JEWELL LOYD	1																				
GAME	W/L	MIN	PTS	FGM	FGA	FG%	3PM	3PA	3P%	FTM	FTA	FT%	ORB	DRB	REB	AT	то	ST	ВК	PF	+/-
6/02 - LVA @ GSV	L	26	5	1	6	16.7	0	3	0.0	3	5	60.0	3	3	6	1	2	0	0	1	-23
6/01 - LVA @ SEA	W	28	10	3	6	50.0	2	4	50.0	2	3	66.7	1	6	7	4	4	0	2	3	-4
5/30 - LVA vs LAS	W	33	3	1	8	12.5	1	2	50.0	0	2	0.0	0	6	6	4	0	0	0	2	30
5/25 - LVA @ SEA	L	34	14	4	15	26.7	3	8	37.5	3	3	100	0	2	2	3	1	1	0	1	-18
5/23 - LVA vs. WAS	W	29	9	2	9	22.2	2	7	28.6	3	3	100	1	2	3	2	2	0	0	3	11



# **LAST 5 GAMES (REGULAR SEASON)**

TIFFANY MIT	CHEL	L																			
GAME	W/L	MIN	PTS	FGM	FGA	FG%	3PM	3PA	3P%	FTM	FTA	FT%	ORB	DRB	REB	AT	TO	ST	BK	PF	+/-
6/02 - LVA @ GSV	L	17	5	2	4	50.0	0	2	0.0	1	2	50.0	0	1	1	1	1	0	1	4	-10
6/01 - LVA @ SEA	W	15	3	1	4	25.0	1	2	50.0	0	0	0.0	0	1	1	0	1	0	0	1	14
5/30 - LVA vs LAS	W	14	5	1	2	50.0	1	1	100	2	2	100	1	0	1	2	0	0	2	2	-2
5/25 - LVA @ SEA	L	10	4	1	3	33.3	0	1	0.0	2	3	66.7	1	3	4	2	0	1	0	1	1
5/23 - LVA vs. WAS	W	8	2	0	1	0.0	0	0	0.0	2	2	100	0	0	0	0	0	0	0	0	-9
AALIYAH NYE																					
GAME	W/L	MIN	PTS	FGM	FGA	FG%	3PM	3PA	3P%	FTM	FTA	FT%	ORB	DRB	REB	AT	то	ST	ВК	PF	+/-
6/02 - LVA @ GSV	Ĺ	26	13	4	9	44.4	3	8	37.5	2	2	100	0	2	2	1	1	0	2	3	-14
6/01 - LVA @ SEA	W	11	10	3	6	50.0	1	4	25.0	3	4	75.0	0	1	1	0	0	0	0	2	5
5/30 - LVA vs LAS	W	6	0	0	0	0.0	0	0	0.0	0	0	0.0	0	0	0	0	0	0	0	0	-4
5/25 - LVA @ SEA	L	18	7	2	2	100	2	2	100	1	2	50.0	0	0	0	1	0	0	0	2	3
5/23 - LVA vs. WAS	W	10	0	0	2	0.0	0	2	0.0	0	0	0.0	0	1	1	0	1	0	0	1	7
CHEYENNE PA	ARKE	R-TY	US																		
GAME	W/L	MIN	PTS	FGM	FGA	FG%	3РМ	3PA	3P%	FTM	FTA	FT%	ORB	DRB	REB	AT	то	ST	ВК	PF	+/-
8/18/24 - ATL vs. CO	•	0	0	0	1	0.0	0	0	0.0	0	0	0.0	0	0	0	0	0	0	0	0	0
8/16/24 - ATL vs. SEA		11	2	1	2	50.0	0	0	0.0	0	0	0.0	0	1	1	0	0	0	3	1	-8
7/17/24 - ATL @ MIN		26	16	5	5	100	0	0	0.0	6	6	100	0	5	5	2	3	1	6	4	-5
7/14/24 - ATL @ SEA		22	8	3	8	37.5	0	0	0.0	2	2	100	4	4	8	3	2	2	0	1	-8
7/12/24 - ATL vs. LVA		21	17	7	9	77.8	0	1	0.0	3	4	75.0	1	6	7	0	2	0	1	0	7
KIAH STOKES																					
GAME	W/L	MIN	PTS	FGM	FGA	FG%	3PM	3PA	3P%	FTM	FTA	FT%	ORB	DRB	REB	AT	TO	ST	BK	PF	+/-
6/02 - LVA @ GSV	L	13	1	0	0	0.0	0	0	0.0	1	2	50.0	0	4	4	0	0	0	0	1	-12
6/01 - LVA @ SEA	W	19	2	1	2	50.0	0	1	0.0	0	0	0.0	1	6	7	0	0	0	0	0	-2
5/30 - LVA vs LAS	W	18	7	2	2	100	1	1	100	2	2	100	1	3	4	1	2	1	0	1	23
5/25 - LVA @ SEA	L	17	0	0	1	0.0	0	1	0.0	0	0	0.0	0	4	4	0	0	1	0	0	-20
5/23 - LVA vs. WAS	W	16	0	0	2	0.0	0	2	0.0	0	0	0.0	2	3	5	1	0	1	0	3	-17
A'JA WILSON																					
GAME	W/L	MIN	PTS	FGM	FGA	FG%	3РМ	3PA	3P%	FTM	FTA	FT%	ORB	DRB	REB	AT	то	ST	ВК	PF	+/-
6/02 - LVA @ GSV	L	27	17	5	13	38.5	0	1	0.0	7	8	87.5	1	5	6	2	0	1	5	3	-18
6/01 - LVA @ SEA	W	35	19	9	22	40.9	1	2	50.0	0	0	0.0	4	3	7	3	3	4	3	2	0
5/30 - LVA vs LAS	W	36	35	12	18	66.7	1	3	33.3	10	10	100	3	10	13	6	3	3	1	1	23
5/25 - LVA @ SEA	Ľ	28	15	5	11	45.5	0	1	0.0	5	6	83.3	0	5	5	4	1	3	3	0	-19
5/23 - LVA vs. WAS	w	38	15	5	13	38.5	1	3	33.3	4	4	100	2	10	12	5	2	3	3	3	11
3/23 20/( 3: 10/13	•••	30	13	3	13	30.3	_	3	33.3		·	100	-	10		3	-	3	3	3	
JACKIE YOUN	G																				
JACKIE YOUN	G W/L	MIN	PTS	FGM	FGA	FG%	3РМ	3PA	3P%	FTM	FTA	FT%	ORB	DRB	REB	AT	то	ST	ВК	PF	+/-
	_	MIN 27	<b>PTS</b> 4	<b>FGM</b> 1	FGA 8	<b>FG%</b> 12.5	<b>3PM</b> 0	<b>3PA</b> 3	<b>3P%</b> 0.0	<b>FTM</b> 2	FTA 2	FT% 100	<b>ORB</b> 0	DRB 3	<b>REB</b> 3	<b>AT</b> 3	<b>TO</b> 0	<b>ST</b> 1	<b>BK</b> 2	<b>PF</b> 1	<b>+/-</b> -20
GAME	W/L																				-
GAME 6/02 - LVA @ GSV 6/01 - LVA @ SEA 5/30 - LVA vs LAS	W/L L W	27 32 36	4 12 26	1 4 11	8 9 22	12.5 44.4 50.0	0 1 3	3 4 8	0.0 25.0 37.5	2 3 1	2 4 2	100 75.0 50.0	0 0 0	3 4 1	3 4 1	3 1 3	0 2 2	1 0 0	2 2 2	1 2 4	-20 -6 20
<b>GAME</b> 6/02 - LVA @ GSV 6/01 - LVA @ SEA	W/L L W	27 32	4 12	1 4	8 9	12.5 44.4	0 1	3 4	0.0 25.0	2	2 4	100 75.0	0	3 4	3 4	3 1	0	1 0	2	1 2	-20 -6



# **ACES 2025 GAME-BY-GAME STATS**

# 2025 REGULAR SEASON (4-3)


GAME	W/L	MIN	PTS	FGM	FGA	FG%	3PM	3PA	3P%	FTM	FTA	FT%	ORB	DRB	REB	AT	TO	ST	BK	PF	+/-
6/02 - LVA @ GSV	L	40	68	22	62	35.5	6	25	24.0	18	25	72.0	7	24	31	11	13	5	2	14	-27
6/01 - LVA @ SEA	W	40	75	27	64	42.2	10	25	40.0	11	14	78.6	6	25	31	17	18	11	4	17	5
5/30 - LVA vs. LAS	W	40	96	32	70	45.7	12	25	48.0	20	23	87.0	6	24	30	22	11	12	7	16	15
5/25 - LVA @ SEA	L	40	82	29	66	43.9	9	25	36.0	15	20	75.0	5	20	25	19	13	7	8	10	-20
5/23 - LVA vs. WAS	W	40	75	24	69	34.8	8	33	24.2	19	20	95.0	7	25	32	15	10	9	6	18	3
5/20 - LVA @ CON	W	40	87	26	67	38.8	10	26	38.5	25	30	83.3	12	29	41	16	13	9	4	18	25
5/17 - LVA @ NYL	L	40	78	28	82	34.1	11	32	34.4	11	13	84.6	12	29	41	18	10	4	2	20	-14

# **2025 PRESEASON (2-0)**

GAME	W/L	MIN	PTS	FGM	FGA	FG%	3PM	3PA	3P%	FTM	FTA	FT%	ORB	DRB	REB	AT	TO	ST	BK	PF	+/-
5/2 - LVA vs DAL	W	40	112	38	78	.487	14	32	.438	22	25	.888	12	28	40	27	9	14	5	11	34
5/6 - LVA vs PHX	W	40	85	29	70	.414	8	27	296	19	23	.826	6	21	27	17	10	10	5	9	1

				_	000	ELAC	· \/-	O A C		гс ст	A T 1 '	TIO	0 (4	2)					
					202			GΑS	S AC	ES ST			•	3)					
PLAYER	GP-GS	MIN	FGM-FGA	F	G%	3-POII		F	TM-FTA	 FT%		UNDS DEF T	OT/AVG	AST	PF-DQ	STL	то	BLK	PTS/AVG
Wilson, A	7-7	227:57	53 - 115		6.1	4-16	25.0		14 - 48	91.7	15	54	69/9.9	27	12-0	14	21	17	154/22.0
Young, J	7-7	210:48	40 - 93	4	3.0	12-39	30.8	2	21 - 26	80.8	3	20	23/3.3	20	14-0	8	17	2	113/16.1
Gray, C	7-7	207:49	30 - 72		1.7	14-33	42.4		16 - 18	88.9	6	20	26/3.7	24	15-0	10	22	2	90/12.9
Loyd, J	7-7	202:12	20 - 68		9.4	15-39	38.5		11 - 16	68.8	8	25	33/4.7	16	14-0	9	3	1	66/9.4
Evans, D	7-0	134:06	16 - 48		3.3	9-18	50.0		6 - 10	60.0	3	1	4/0.6	15	9-0	2	4	1	47/6.7
Nye, A Mitchell, T	7-0 7-0	85:51 96:02	10 - 24 5 - 19		1.7 6.3	7-20 2-7	35.0 28.6		6 - 8 l1 - 13	75.0 84.6	1 3	4 10	5/0.7 13/1.9	2 6	11-0 12-0	2 3	3 5	0 1	33/4.7 23/3.3
Kitley, E	6-0	52:30	6 - 14		2.9	0-1	0.0		1 - 2	50.0	3	7	10/1.7	0	12-0	3	3	4	13/2.2
Bell, K	5-0	34:40	3 - 11		7.3	2-9	22.2		0-0	0.0	0	5	5/1.0	3	0-0	1	0	2	8/1.6
Stokes, K	7-7	123:57	3 - 10	3	0.0	1-7	14.3		3 - 4	75.0	11	27	38/5.4	4	11-0	3	0	3	10/1.4
Bradford, C	4-0	24:09	2 - 6	3	3.3	0-2	0.0		0 - 0	0.0	2	3	5/1.3	1	3-0	2	1	0	4/1.0
ACES	7	1400	188 - 480		9.2	66-191			L9 - 145	82.1	55		77/39.6	118	113-0	57	88	33	561/80.1
OPPONENTS	7	1400	216 - 468	4	6.2	50-148	33.8	9	2 - 111	82.9	49	211 3	12/44.6	154	131-0	38	102	21	574/82.0
			-SINGLE GA	AME H	IIGHS	;				VERAGE P	ER GA	ME				AVERA	GE PER	R 48 M	N
PLAYER	MIN	I REB	AST	STL	то	BLK I	PTS	MIN	REB	AST STL	TO	BLK	PTS	REB	AST	STL	TC	) BI	.K PTS
Wilson, A	37:4	1 16	6	3	5	4	35	32.6	9.9	3.9 2.00	3.0	2.43	22.0	12.1	4.7	2.46	3.	7 2.9	98 27.0
Young, J	36:2		5	2	4		26	30.1	3.3	2.9 1.14	2.4	0.29	16.1	4.4	3.8	1.52	3.2		
Gray, C	35:0		6	4	6		17	29.7	3.7	3.4 1.43	3.1	0.29	12.9	5.0		1.92	4.7		
Loyd, J	33:5		4	4	2		20	28.9	4.7	2.3 1.29 2.1 0.29	0.4	0.14	9.4	6.5		1.78	0.0		
Evans, D Nye, A	22:4 26:1		3 1	1 1	2		10 13	19.2 12.3	0.6 0.7	0.3 0.29	0.6 0.4	0.14	6.7 4.7	1.2 2.3	4.5 0.9	0.60 0.93	1.7		
Mitchell, T	17:1		2	1	2	1	5	13.7	1.9	0.5 0.29	0.4	0.00	3.3	5.4		1.25	2.:		
Kitley, E	16:1		0	2	2		11	8.8	1.7	0.0 0.50	0.7	0.14	2.2	7.6	0.0	2.29	2.:		
Bell, K	12:3		1	1	0	1	3	6.9	1.0	0.6 0.20	0.0	0.40	1.6	5.8		1.15	0.0		
Stokes, K	22:4		1	2	0	1	7	17.7	5.4	0.6 0.43	0.0	0.43	1.4	12.3	1.3	0.97	0.0	0.9	7 3.2
Bradford, C	08:2	3 3	1	1	1	0	2	6.0	1.3	0.3 0.50	0.3	0.00	1.0	8.3	1.7	3.31	1.	7 0.0	00 6.6
				202	5 L	OS A	NGE	LES	SSP	ARKS	STA	TIST	ГICS	(3-7	)				
				202	:5 L	. <b>OS A</b> 3-POI		LES	SSP	ARKS :		TIS I		(3-7	)				
PLAYER	GP-GS	MIN	FGM-FGA		. <b>5 L</b> <sub>6%</sub>		NT		S SPA		REBO	UNDS			) PF-DQ	STL	то	BLK	PTS/AVG
Plum, K	10-10	362:02	<b>FGM-FGA</b> 69 - 175	. <b>F</b>	<b>G%</b> 9.4	<b>3-POI</b> <b>FGM-FG</b> 31-82	NT A FG% 37.8	<b>FT</b>	<b>ГМ-FTA</b> 19 - 56	 <b>FT%</b> 87.5	REBO OFF 2	UNDS DEF T 26	 OT/AVG 28/2.8	<b>AST</b> 54	<b>PF-DQ</b> 34-2	19	33	2	218/21.8
Plum, K Hamby, D	10-10 10-10	362:02 334:17	<b>FGM-FGA</b> 69 - 175 66 - 129	. <b>F</b> 3 5	<b>G%</b> 9.4 1.2	3-POI FGM-FG 31-82 5-18	NT A FG% 37.8 27.8	<b>FT</b> 4	<b>ГМ-FTA</b> 19 - 56 14 - 72	FT% 87.5 61.1	REBO OFF 2 29	UNDS DEF T 26 47	OT/AVG 28/2.8 76/7.6	<b>AST</b> 54 37	<b>PF-DQ</b> 34-2 27-0	19 17	33 21	2 5	218/21.8 181/18.1
Plum, K Hamby, D Stevens, A	10-10 10-10 10-10	362:02 334:17 300:58	<b>FGM-FGA</b> 69 - 175 66 - 129 49 - 101	. <b>F</b> 3 5	<b>G%</b> 9.4 1.2 8.5	<b>3-POI</b> <b>FGM-FG</b> 31-82 5-18 16-43	NT A FG% 37.8 27.8 37.2	<b>FT</b> 4	<b>FM-FTA</b> 19 - 56 14 - 72 23 - 27	FT% 87.5 61.1 85.2	REBO OFF 2 29 13	UNDS DEF T 26 47 75	OT/AVG 28/2.8 76/7.6 88/8.8	AST 54 37 17	PF-DQ 34-2 27-0 26-1	19 17 18	33 21 8	2 5 12	218/21.8 181/18.1 137/13.7
Plum, K Hamby, D Stevens, A Sims, O	10-10 10-10 10-10 10-10	362:02 334:17 300:58 314:07	FGM-FGA 69 - 175 66 - 129 49 - 101 39 - 91	F 3 5 4	<b>G%</b> 9.4 1.2 8.5 2.9	3-POII FGM-FG 31-82 5-18 16-43 12-34	NT A FG% 37.8 27.8 37.2 35.3	<b>FT</b> 4 4 2 2 2	<b>FM-FTA</b> 19 - 56 14 - 72 23 - 27 26 - 34	FT% 87.5 61.1 85.2 76.5	<b>REBO OFF</b> 2 29 13 6	UNDS DEF T 26 47 75 23	OT/AVG 28/2.8 76/7.6 88/8.8 29/2.9	AST 54 37 17 34	PF-DQ 34-2 27-0 26-1 23-0	19 17 18 10	33 21 8 16	2 5 12 1	218/21.8 181/18.1 137/13.7 116/11.6
Plum, K Hamby, D Stevens, A Sims, O Jackson, R	10-10 10-10 10-10 10-10 5-4	362:02 334:17 300:58 314:07 131:10	FGM-FGA 69 - 175 66 - 129 49 - 101 39 - 91 17 - 47	F 3 5 4 4 3	<b>G%</b> 9.4 1.2 8.5 2.9 6.2	3-POI FGM-FG 31-82 5-18 16-43 12-34 3-13	NT A FG% 37.8 27.8 37.2 35.3 23.1	FT 4 4 2 2 2	<b>FM-FTA</b> 19 - 56 14 - 72 23 - 27 26 - 34 2 - 2	FT% 87.5 61.1 85.2 76.5 100	REBO OFF 2 29 13 6 1	UNDS DEF T 26 47 75 23 12	OT/AVG 28/2.8 76/7.6 88/8.8 29/2.9 13/2.6	AST 54 37 17 34 7	PF-DQ 34-2 27-0 26-1 23-0 9-0	19 17 18 10 3	33 21 8 16 15	2 5 12 1 2	218/21.8 181/18.1 137/13.7 116/11.6 39/7.8
Plum, K Hamby, D Stevens, A Sims, O	10-10 10-10 10-10 10-10	362:02 334:17 300:58 314:07	FGM-FGA 69 - 175 66 - 129 49 - 101 39 - 91	5 4 4 3	<b>G%</b> 9.4 1.2 8.5 2.9	3-POII FGM-FG 31-82 5-18 16-43 12-34	NT A FG% 37.8 27.8 37.2 35.3	FT 4 4 2 2 2	<b>FM-FTA</b> 19 - 56 14 - 72 23 - 27 26 - 34	FT% 87.5 61.1 85.2 76.5	<b>REBO OFF</b> 2 29 13 6	UNDS DEF T 26 47 75 23	OT/AVG 28/2.8 76/7.6 88/8.8 29/2.9	AST 54 37 17 34	PF-DQ 34-2 27-0 26-1 23-0	19 17 18 10	33 21 8 16	2 5 12 1	218/21.8 181/18.1 137/13.7 116/11.6
Plum, K Hamby, D Stevens, A Sims, O Jackson, R Barker, S	10-10 10-10 10-10 10-10 5-4 10-5	362:02 334:17 300:58 314:07 131:10 197:18	FGM-FGA 69 - 175 66 - 129 49 - 101 39 - 91 17 - 47 15 - 44	3 5 4 4 3 3	<b>G%</b> 9.4 1.2 8.5 2.9 6.2 4.1	3-POI FGM-FG 31-82 5-18 16-43 12-34 3-13 8-29	NT 37.8 27.8 37.2 35.3 23.1 27.6	FT 4 4 2 2 2 1	TM-FTA 49 - 56 14 - 72 23 - 27 26 - 34 2 - 2 10 - 12	FT% 87.5 61.1 85.2 76.5 100 83.3	REBO OFF 2 29 13 6 1	UNDS DEF T 26 47 75 23 12 23	28/2.8 76/7.6 88/8.8 29/2.9 13/2.6 27/2.7	AST 54 37 17 34 7 15	PF-DQ 34-2 27-0 26-1 23-0 9-0 23-0	19 17 18 10 3 7	33 21 8 16 15	2 5 12 1 2 3	218/21.8 181/18.1 137/13.7 116/11.6 39/7.8 48/4.8
Plum, K Hamby, D Stevens, A Sims, O Jackson, R Barker, S Cannon, E	10-10 10-10 10-10 10-10 5-4 10-5 8-0 8-1 6-0	362:02 334:17 300:58 314:07 131:10 197:18 79:31 144:23 61:51	FGM-FGA 69 - 175 66 - 129 49 - 101 39 - 91 17 - 47 15 - 44 11 - 24 7 - 20 7 - 12	3 5 4 4 3 3 4 3 5 5	<b>G%</b> 9.4 1.2 8.5 2.9 6.2 4.1 5.8 5.0 8.3	3-POII FGM-FG 31-82 5-18 16-43 12-34 3-13 8-29 4-13 6-18 1-3	NT	FT 4 4 2 2 2 1	FM-FTA 49 - 56 44 - 72 23 - 27 26 - 34 2 - 2 10 - 12 6 - 7 2 - 2 1 - 3	FT% 87.5 61.1 85.2 76.5 100 83.3 85.7 100 33.3	REBO OFF 2 29 13 6 1 4 6 5 5	UNDS DEF T 26 47 75 23 12 23 7 16 9	28/2.8 76/7.6 88/8.8 29/2.9 13/2.6 27/2.7 13/1.6 21/2.6 14/2.3	AST 54 37 17 34 7 15 3 22 2	PF-DQ 34-2 27-0 26-1 23-0 9-0 23-0 17-0 12-0 7-0	19 17 18 10 3 7 6 6	33 21 8 16 15 15 5 14 5	2 5 12 1 2 3 1 0	218/21.8 181/18.1 137/13.7 116/11.6 39/7.8 48/4.8 32/4.0 22/2.8 16/2.7
Plum, K Hamby, D Stevens, A Sims, O Jackson, R Barker, S Cannon, E Allemand, J King, L Russell, M	10-10 10-10 10-10 10-10 5-4 10-5 8-0 8-1 6-0 10-0	362:02 334:17 300:58 314:07 131:10 197:18 79:31 144:23 61:51 94:51	FGM-FGA 69 - 175 66 - 129 49 - 101 39 - 91 17 - 47 15 - 44 11 - 24 7 - 20 7 - 12 6 - 13	3 5 4 4 3 3 4 3 5 4	<b>G%</b> 9.4 1.2 8.5 2.9 6.2 4.1 5.8 5.0 8.3 6.2	3-POII FGM-FG 31-82 5-18 16-43 12-34 3-13 8-29 4-13 6-18 1-3 0-0	NT A FG% 37.8 27.8 37.2 35.3 23.1 27.6 30.8 33.3 33.3 0.0	FT 4 4 2 2 2 1	FM-FTA 49 - 56 14 - 72 23 - 27 26 - 34 2 - 2 10 - 12 6 - 7 2 - 2 1 - 3 5 - 6	FT% 87.5 61.1 85.2 76.5 100 83.3 85.7 100 33.3 83.3	REBO OFF 2 29 13 6 1 4 6 5 5 6	UNDS DEF T 26 47 75 23 12 23 7 16 9	OT/AVG 28/2.8 76/7.6 88/8.8 29/2.9 13/2.6 27/2.7 13/1.6 21/2.6 14/2.3 15/1.5	AST 54 37 17 34 7 15 3 22 2 8	PF-DQ 34-2 27-0 26-1 23-0 9-0 23-0 17-0 12-0 7-0 6-0	19 17 18 10 3 7 6 6 2 3	33 21 8 16 15 15 5 14 5	2 5 12 1 2 3 1 0 0	218/21.8 181/18.1 137/13.7 116/11.6 39/7.8 48/4.8 32/4.0 22/2.8 16/2.7 17/1.7
Plum, K Hamby, D Stevens, A Sims, O Jackson, R Barker, S Cannon, E Allemand, J King, L Russell, M Feagin, S	10-10 10-10 10-10 10-10 5-4 10-5 8-0 8-1 6-0 10-0 2-0	362:02 334:17 300:58 314:07 131:10 197:18 79:31 144:23 61:51 94:51 03:52	FGM-FGA 69 - 175 66 - 129 49 - 101 39 - 91 17 - 47 15 - 44 11 - 24 7 - 20 7 - 12 6 - 13 0 - 2	3 5 4 3 3 5 4 (	<b>G%</b> 9.4 1.2 8.5 2.9 6.2 4.1 5.8 5.0 8.3 6.2 0.0	3-POII FGM-FG 31-82 5-18 16-43 12-34 3-13 8-29 4-13 6-18 1-3 0-0 0-1	NT FG% 37.8 27.8 37.2 35.3 23.1 27.6 30.8 33.3 30.0 0.0	FT 4 4 2 2 2 1	FM-FTA 49 - 56 44 - 72 23 - 27 26 - 34 2 - 2 10 - 12 6 - 7 2 - 2 1 - 3 5 - 6 0 - 0	FT% 87.5 61.1 85.2 76.5 100 83.3 85.7 100 33.3 83.3 0.0	REBO OFF 2 29 13 6 1 4 6 5 5 6 0	UNDS DEF T 26 47 75 23 12 23 7 16 9 9	OT/AVG 28/2.8 76/7.6 88/8.8 29/2.9 13/2.6 27/2.7 13/1.6 21/2.6 14/2.3 15/1.5 0/0.0	AST 54 37 17 34 7 15 3 22 2 8 0	PF-DQ 34-2 27-0 26-1 23-0 9-0 23-0 17-0 12-0 7-0 6-0 2-0	19 17 18 10 3 7 6 6 2 3 0	33 21 8 16 15 15 5 14 5 4	2 5 12 1 2 3 1 0 0 3 0	218/21.8 181/18.1 137/13.7 116/11.6 39/7.8 48/4.8 32/4.0 22/2.8 16/2.7 17/1.7 0/0.0
Plum, K Hamby, D Stevens, A Sims, O Jackson, R Barker, S Cannon, E Allemand, J King, L Russell, M Feagin, S Burrell, R	10-10 10-10 10-10 10-10 10-10 5-4 10-5 8-0 8-1 6-0 10-0 2-0 1-0	362:02 334:17 300:58 314:07 131:10 197:18 79:31 144:23 61:51 94:51 03:52 00:41	FGM-FGA 69 - 175 66 - 129 49 - 101 39 - 91 17 - 47 15 - 44 11 - 24 7 - 20 7 - 12 6 - 13 0 - 2 0 - 0	3 5 4 4 3 3 4 4 6 6 6 6 6 6 6 6 6 6 6 6 6 6	<b>G%</b> 9.4 1.2 8.5 2.9 6.2 4.1 5.8 5.0 8.3 6.2 0.0 0.0	3-POII FGM-FG 31-82 5-18 16-43 12-34 3-13 8-29 4-13 6-18 1-3 0-0 0-1	NT	FT 4 4 2 2 2 1	FM-FTA 49 - 56 44 - 72 23 - 27 26 - 34 2 - 2 10 - 12 6 - 7 2 - 2 1 - 3 5 - 6 0 - 0	FT% 87.5 61.1 85.2 76.5 100 83.3 85.7 100 33.3 83.3 0.0	REBO OFF 2 29 13 6 1 4 6 5 6 0 0	UNDS DEF T 26 47 75 23 12 23 7 16 9 9 0 0	OT/AVG 28/2.8 76/7.6 88/8.8 29/2.9 13/2.6 27/2.7 13/1.6 21/2.6 14/2.3 15/1.5 0/0.0	AST 54 37 17 34 7 15 3 22 2 8 0 0	PF-DQ 34-2 27-0 26-1 23-0 9-0 23-0 17-0 12-0 7-0 6-0 2-0 1-0	19 17 18 10 3 7 6 6 6 2 3 0	33 21 8 16 15 15 5 14 5 4 1	2 5 12 1 2 3 1 0 0 0 3 0	218/21.8 181/18.1 137/13.7 116/11.6 39/7.8 48/4.8 32/4.0 22/2.8 16/2.7 17/1.7 0/0.0 0/0.0
Plum, K Hamby, D Stevens, A Sims, O Jackson, R Barker, S Cannon, E Allemand, J King, L Russell, M Feagin, S	10-10 10-10 10-10 10-10 5-4 10-5 8-0 8-1 6-0 10-0 2-0	362:02 334:17 300:58 314:07 131:10 197:18 79:31 144:23 61:51 94:51 03:52	FGM-FGA 69 - 175 66 - 129 49 - 101 39 - 91 17 - 47 15 - 44 11 - 24 7 - 20 7 - 12 6 - 13 0 - 2	F 3 3 5 4 4 3 3 5 5 4 ( ( 4 4 4 4 1 4 1 1 1 1 1 1 1 1 1 1 1	<b>G%</b> 9.4 1.2 8.5 2.9 6.2 4.1 5.8 5.0 8.3 6.2 0.0	3-POII FGM-FG 31-82 5-18 16-43 12-34 3-13 8-29 4-13 6-18 1-3 0-0 0-1	NT FG% 37.8 27.8 37.2 35.3 23.1 27.6 30.8 33.3 30.0 0.0 0.0 33.9	FT 44 44 22 22 11	FM-FTA 49 - 56 44 - 72 23 - 27 26 - 34 2 - 2 10 - 12 6 - 7 2 - 2 1 - 3 5 - 6 0 - 0	FT% 87.5 61.1 85.2 76.5 100 83.3 85.7 100 33.3 83.3 0.0	REBO OFF 2 29 13 6 1 4 6 5 5 6 0	UNDS DEF T 26 47 75 23 12 23 7 16 9 0 0 247 4	OT/AVG 28/2.8 76/7.6 88/8.8 29/2.9 13/2.6 27/2.7 13/1.6 21/2.6 14/2.3 15/1.5 0/0.0	AST 54 37 17 34 7 15 3 22 2 8 0	PF-DQ 34-2 27-0 26-1 23-0 9-0 23-0 17-0 12-0 7-0 6-0 2-0	19 17 18 10 3 7 6 6 2 3 0	33 21 8 16 15 15 5 14 5 4	2 5 12 1 2 3 1 0 0 3 0	218/21.8 181/18.1 137/13.7 116/11.6 39/7.8 48/4.8 32/4.0 22/2.8 16/2.7 17/1.7 0/0.0
Plum, K Hamby, D Stevens, A Sims, O Jackson, R Barker, S Cannon, E Allemand, J King, L Russell, M Feagin, S Burrell, R SPARKS	10-10 10-10 10-10 10-10 5-4 10-5 8-0 8-1 6-0 10-0 2-0 1-0	362:02 334:17 300:58 314:07 131:10 197:18 79:31 144:23 61:51 94:51 03:52 00:41 2025 2025	FGM-FGA 69 - 175 66 - 129 49 - 101 39 - 91 17 - 47 15 - 44 11 - 24 7 - 20 7 - 12 6 - 13 0 - 2 0 - 0 286 - 658 295 - 686	F 3 5 4 4 3 3 5 4 ( ) ( ) 4 4 4	<b>G%</b> 9.4 1.2 8.5 2.9 6.2 4.1 5.8 5.0 8.3 6.2 0.0 0.0 3.5 3.0	3-POII FGM-FG 31-82 5-18 16-43 12-34 3-13 8-29 4-13 6-18 1-3 0-0 0-1 0-0 86-254 89-278	NT FG% 37.8 27.8 37.2 35.3 23.1 27.6 30.8 33.3 30.0 0.0 0.0 33.9	FT 4 4 2 2 2 1 1 1 6 1 6 1 6	FM-FTA 49 - 56 44 - 72 23 - 27 26 - 34 2 - 2 10 - 12 6 - 7 2 - 2 1 - 3 5 - 6 0 - 0 0 - 0 68 - 221 63 - 184	FT% 87.5 61.1 85.2 76.5 100 83.3 85.7 100 33.3 83.3 0.0 0.0 76.0 88.6	REBO OFF 2 29 13 6 1 4 6 5 6 0 77 90	UNDS DEF T 26 47 75 23 12 23 7 16 9 0 0 247 4 262 4	28/2.8 76/7.6 88/8.8 29/2.9 13/2.6 27/2.7 13/1.6 21/2.6 14/2.3 15/1.5 0/0.0 0/0.0 08/40.8 29/42.9	AST 54 37 17 34 7 15 3 22 2 8 0 0 199 208	PF-DQ 34-2 27-0 26-1 23-0 9-0 17-0 12-0 7-0 6-0 2-0 1-0 187-3 193-0	19 17 18 10 3 7 6 6 2 3 0 0 91 84	33 21 8 16 15 15 5 14 5 4 1 0 145 146	2 5 12 1 2 3 1 0 0 3 0 0 29 44	218/21.8 181/18.1 137/13.7 116/11.6 39/7.8 48/4.8 32/4.0 22/2.8 16/2.7 17/1.7 0/0.0 0/0.0 826/82.6 842/84.2
Plum, K Hamby, D Stevens, A Sims, O Jackson, R Barker, S Cannon, E Allemand, J King, L Russell, M Feagin, S Burrell, R SPARKS OPPONENTS	10-10 10-10 10-10 10-10 5-4 10-5 8-0 8-1 6-0 10-0 2-0 1-0 10	362:02 334:17 300:58 314:07 131:10 197:18 79:31 144:23 61:51 94:51 03:52 00:41 2025 2025	FGM-FGA 69 - 175 66 - 129 49 - 101 39 - 91 17 - 47 15 - 44 11 - 24 7 - 20 7 - 12 6 - 13 0 - 2 0 - 0 286 - 658 295 - 686	3 5 4 4 3 3 5 4 4 ( ( ( 4 4 4 4 4 4 4 4 4 4 4 4 4 4	<b>G%</b> 9.4 1.2 8.5 2.9 6.2 4.1 5.8 5.0 8.3 6.2 0.0 0.0 3.5 3.0	3-POII FGM-FG 31-82 5-18 16-43 12-34 3-13 8-29 4-13 6-18 1-3 0-0 0-1 0-0 86-254 89-278	NT FG% 37.8 27.8 37.2 35.3 23.1 27.6 30.8 33.3 30.0 0.0 0.0 33.9 32.0	FT 4 4 4 2 2 2 1 1 1 1 1 1 1 1 1 1 1 1 1 1	FM-FTA 49 - 56 44 - 72 23 - 27 26 - 34 2 - 2 10 - 12 6 - 7 2 - 2 1 - 3 5 - 6 0 - 0 0 - 0 58 - 221 53 - 184	FT% 87.5 61.1 85.2 76.5 100 83.3 85.7 100 33.3 83.3 0.0 0.0 76.0 88.6	REBO OFF 2 29 13 6 1 4 6 5 6 0 77 90	UNDS DEF T 26 47 75 23 12 23 7 16 9 0 0 247 4 262 4	28/2.8 76/7.6 88/8.8 29/2.9 13/2.6 27/2.7 13/1.6 21/2.6 14/2.3 15/1.5 0/0.0 0/0.0 08/40.8 29/42.9	AST 54 37 17 34 7 15 3 22 2 8 0 0 199 208	PF-DQ 34-2 27-0 26-1 23-0 9-0 23-0 17-0 12-0 7-0 6-0 2-0 1-0 187-3 193-0	19 17 18 10 3 7 6 6 6 2 3 0 0 91 84	33 21 8 16 15 15 5 14 5 4 1 0 145 146	2 5 12 1 2 3 1 0 0 3 0 0 29 44	218/21.8 181/18.1 137/13.7 116/11.6 39/7.8 48/4.8 32/4.0 22/2.8 16/2.7 17/1.7 0/0.0 0/0.0 826/82.6 842/84.2
Plum, K Hamby, D Stevens, A Sims, O Jackson, R Barker, S Cannon, E Allemand, J King, L Russell, M Feagin, S Burrell, R SPARKS OPPONENTS	10-10 10-10 10-10 10-10 5-4 10-5 8-0 8-1 6-0 10-0 2-0 1-0 10	362:02 334:17 300:58 314:07 131:10 197:18 79:31 144:23 61:51 94:51 03:52 00:41 2025 2025	FGM-FGA 69 - 175 66 - 129 49 - 101 39 - 91 17 - 47 15 - 44 11 - 24 7 - 20 7 - 12 6 - 13 0 - 2 0 - 0 286 - 658 295 - 686 AST	3 5 4 4 4 3 3 3 5 5 4 4 ( ( ( ( ( 4 4 4 4 4 4 4 4 4 4 4	G% 9.4 1.2 8.5 2.9 6.2 4.1 5.8 5.0 8.3 6.2 0.0 3.5 3.0	3-POII FGM-FG 31-82 5-18 16-43 12-34 3-13 8-29 4-13 6-18 1-3 0-0 0-1 0-0 86-254 89-278	NT FG% 37.8 27.8 37.2 35.3 23.1 27.6 30.8 33.3 30.0 0.0 0.0 33.9 32.0 PTS	FT 4 4 4 2 2 2 2 1 1 1 1 6 1 6 1 6 1 6 1 6 1 6 1	FM-FTA 49 - 56 44 - 72 23 - 27 26 - 34 2 - 2 10 - 12 6 - 7 2 - 2 1 - 3 5 - 6 0 - 0 0 - 0 68 - 221 63 - 184	FT% 87.5 61.1 85.2 76.5 100 83.3 85.7 100 33.3 83.3 0.0 0.0 76.0 88.6	REBO OFF 2 29 13 6 1 4 6 5 6 0 77 90 ER GAI	UNDS DEF T 26 47 75 23 12 23 7 16 9 0 0 247 4 262 4  ME BLK	OT/AVG 28/2.8 76/7.6 88/8.8 29/2.9 13/2.6 27/2.7 13/1.6 21/2.6 14/2.3 15/1.5 0/0.0 0/0.0 08/40.8 29/42.9	AST 54 37 17 34 7 15 3 22 2 8 0 0 199 208	PF-DQ 34-2 27-0 26-1 23-0 9-0 23-0 17-0 12-0 7-0 6-0 2-0 1-0 187-3 193-0	19 17 18 10 3 7 6 6 2 3 0 0 91 84 AVERA	33 21 8 16 15 15 5 14 5 4 1 0 145 146	2 5 12 1 2 3 1 0 0 3 0 29 44 R 48 MI	218/21.8 181/18.1 137/13.7 116/11.6 39/7.8 48/4.8 32/4.0 22/2.8 16/2.7 17/1.7 0/0.0 0/0.0 826/82.6 842/84.2 IN
Plum, K Hamby, D Stevens, A Sims, O Jackson, R Barker, S Cannon, E Allemand, J King, L Russell, M Feagin, S Burrell, R SPARKS OPPONENTS	10-10 10-10 10-10 10-10 5-4 10-5 8-0 8-1 6-0 10-0 2-0 1-0 10	362:02 334:17 300:58 314:07 131:10 197:18 79:31 144:23 61:51 94:51 03:52 00:41 2025 2025	FGM-FGA 69 - 175 66 - 129 49 - 101 39 - 91 17 - 47 15 - 44 11 - 24 7 - 20 7 - 12 6 - 13 0 - 2 0 - 0 286 - 658 295 - 686	3 5 4 4 3 3 5 4 4 ( ( ( 4 4 4 4 4 4 4 4 4 4 4 4 4 4	<b>G%</b> 9.4 1.2 8.5 2.9 6.2 4.1 5.8 5.0 8.3 6.2 0.0 0.0 3.5 3.0	3-POII FGM-FG 31-82 5-18 16-43 12-34 3-13 8-29 4-13 6-18 1-3 0-0 0-1 0-0 86-254 89-278	NT FG% 37.8 27.8 37.2 35.3 23.1 27.6 30.8 33.3 30.0 0.0 0.0 33.9 32.0	FT 4 4 4 2 2 2 1 1 1 1 1 1 1 1 1 1 1 1 1 1	FM-FTA 49 - 56 44 - 72 23 - 27 26 - 34 2 - 2 10 - 12 6 - 7 2 - 2 1 - 3 5 - 6 0 - 0 0 - 0 58 - 221 63 - 184	FT% 87.5 61.1 85.2 76.5 100 83.3 85.7 100 33.3 83.3 0.0 0.0 76.0 88.6	REBO OFF 2 29 13 6 1 4 6 5 6 0 77 90	UNDS DEF T 26 47 75 23 12 23 7 16 9 0 0 247 4 262 4  ME BLK 0.20	OT/AVG 28/2.8 76/7.6 88/8.8 29/2.9 13/2.6 27/2.7 13/1.6 21/2.6 14/2.3 15/1.5 0/0.0 0/0.0 08/40.8 29/42.9	AST 54 37 17 34 7 15 3 22 2 8 0 0 199 208	PF-DQ 34-2 27-0 26-1 23-0 9-0 23-0 17-0 12-0 7-0 6-0 2-0 1-0 187-3 193-0  AST 6.0	19 17 18 10 3 7 6 6 6 2 3 0 0 91 84	33 21 8 16 15 15 5 14 5 4 1 0 145 146	2 5 12 1 2 3 1 0 0 0 3 0 0 29 44 R 48 MI	218/21.8 181/18.1 137/13.7 116/11.6 39/7.8 48/4.8 32/4.0 22/2.8 16/2.7 17/1.7 0/0.0 0/0.0 826/82.6 842/84.2 IN
Plum, K Hamby, D Stevens, A Sims, O Jackson, R Barker, S Cannon, E Allemand, J King, L Russell, M Feagin, S Burrell, R SPARKS OPPONENTS  PLAYER Plum, K	10-10 10-10 10-10 10-10 5-4 10-5 8-0 8-1 6-0 10-0 2-0 1-0 10	362:02 334:17 300:58 314:07 131:10 197:18 79:31 144:23 61:51 94:51 03:52 00:41 2025 2025	FGM-FGA 69 - 175 66 - 129 49 - 101 39 - 91 17 - 47 15 - 44 11 - 24 7 - 20 7 - 12 6 - 13 0 - 2 0 - 0 286 - 658 295 - 686 AST 9	3 5 4 4 3 3 3 5 4 4 6 6 6 4 4 4 4 4 4 4 4 4 4 5 TL 5	<b>G%</b> 9.4 1.2 8.5 2.9 6.2 4.1 5.8 5.0 8.3 6.2 0.0 3.5 3.0	3-POII FGM-FG 31-82 5-18 16-43 12-34 3-13 8-29 4-13 6-18 1-3 0-0 0-1 0-0 86-254 89-278	NT FG% 37.8 27.8 37.2 35.3 23.1 27.6 30.8 33.3 30.0 0.0 0.0 33.9 32.0 PTS 37	FT 4 4 4 2 2 2 1 1 1 1 1 1 1 1 1 1 1 1 1 1	FM-FTA 49 - 56 44 - 72 23 - 27 26 - 34 2 - 2 10 - 12 6 - 7 2 - 2 1 - 3 5 - 6 0 - 0 0 - 0 58 - 221 63 - 184 	FT% 87.5 61.1 85.2 76.5 100 83.3 85.7 100 33.3 83.3 0.0 0.0 76.0 88.6  AVERAGE P AST STL 5.4 1.90	REBO OFF 2 29 13 6 1 4 6 5 6 0 77 90 ER GAI TO 3.3	UNDS DEF T 26 47 75 23 12 23 7 16 9 0 0 247 4 262 4  ME BLK 0.20	OT/AVG 28/2.8 76/7.6 88/8.8 29/2.9 13/2.6 27/2.7 13/1.6 21/2.6 14/2.3 15/1.5 0/0.0 0/0.0 08/40.8 29/42.9  PTS 21.8 18.1	AST 54 37 17 34 7 15 3 22 2 8 0 0 199 208 REB 3.1	PF-DQ 34-2 27-0 26-1 23-0 9-0 23-0 17-0 12-0 7-0 6-0 2-0 1-0 187-3 193-0  AST 6.0 4.4	19 17 18 10 3 7 6 6 2 3 0 0 91 84 AVERA STL 2.10	33 21 8 16 15 15 5 14 5 4 1 0 145 146 GE PER	2 5 12 1 2 3 1 0 0 0 3 0 0 0 29 44 R 48 MI D BL 6 0.2 5 0.6 5 0.6	218/21.8 181/18.1 137/13.7 116/11.6 39/7.8 48/4.8 32/4.0 22/2.8 16/2.7 17/1.7 0/0.0 0/0.0 826/82.6 842/84.2 IN
Plum, K Hamby, D Stevens, A Sims, O Jackson, R Barker, S Cannon, E Allemand, J King, L Russell, M Feagin, S Burrell, R SPARKS OPPONENTS  PLAYER Plum, K Hamby, D	10-10 10-10 10-10 10-10 5-4 10-5 8-0 8-1 6-0 10-0 2-0 1-0 10	362:02 334:17 300:58 314:07 131:10 197:18 79:31 144:23 61:51 94:51 03:52 00:41 2025 2025	FGM-FGA 69 - 175 66 - 129 49 - 101 39 - 91 17 - 47 15 - 44 11 - 24 7 - 20 7 - 12 6 - 13 0 - 2 0 - 0 286 - 658 295 - 686 AST 9 8	3 5 4 4 3 3 3 4 4 3 3 5 5 4 4 6 6 6 4 2 5 6 6 4 2	<b>G%</b> 9.4 1.2 8.5 2.9 6.2 4.1 5.8 5.0 8.3 6.2 0.0 3.5 3.0 HIGHS TO 8	3-POII FGM-FG 31-82 5-18 16-43 12-34 3-13 8-29 4-13 6-18 1-3 0-0 0-1 0-0 86-254 89-278	NT FG% 37.8 27.8 37.2 35.3 23.1 27.6 30.8 33.3 30.0 0.0 0.0 33.9 32.0 PTS 37 28	FT 4 4 4 2 2 2 1 1 1 1 1 1 1 1 1 1 1 1 1 1	FM-FTA 49 - 56 44 - 72 23 - 27 26 - 34 2 - 2 10 - 12 6 - 7 2 - 2 1 - 3 5 - 6 0 - 0 0 - 0 58 - 221 63 - 184  REB 2.8 7.6	FT% 87.5 61.1 85.2 76.5 100 83.3 85.7 100 33.3 83.3 0.0 0.0 76.0 88.6   AVERAGE P AST STL 5.4 1.90 3.7 1.70	REBO OFF 2 29 13 6 1 4 6 5 6 0 77 90 ER GAI TO 3.3 2.1	UNDS DEF T 26 47 75 23 12 23 7 16 9 0 0 247 4 262 4 ME ——— BLK 0.20 0.50 1.20 0.10	OT/AVG 28/2.8 76/7.6 88/8.8 29/2.9 13/2.6 27/2.7 13/1.6 21/2.6 14/2.3 15/1.5 0/0.0 0/0.0 08/40.8 29/42.9  PTS 21.8 18.1	AST 54 37 17 34 7 15 3 22 2 8 0 0 199 208 REB 3.1 9.1	PF-DQ 34-2 27-0 26-1 23-0 9-0 23-0 17-0 12-0 7-0 6-0 2-0 187-3 193-0  AST 6.0 4.4 2.3	19 17 18 10 3 7 6 6 2 3 0 0 91 84 AVERA 5TL 2.10 2.03	33 21 8 16 15 15 5 14 5 4 1 0 145 146 GE PER 3.0	2 5 12 1 2 3 1 0 0 0 3 0 0 0 29 44 R 48 MI D BI 6 0.2 5 0.6 1 1.5	218/21.8 181/18.1 137/13.7 116/11.6 39/7.8 48/4.8 32/4.0 22/2.8 16/2.7 17/1.7 0/0.0 0/0.0 826/82.6 842/84.2  IN
Plum, K Hamby, D Stevens, A Sims, O Jackson, R Barker, S Cannon, E Allemand, J King, L Russell, M Feagin, S Burrell, R SPARKS OPPONENTS  PLAYER Plum, K Hamby, D Stevens, A Sims, O Jackson, R	10-10 10-10 10-10 10-10 5-4 10-5 8-0 10-0 2-0 1-0 10 10 MIN 40:5 38:4 34:2 37:0 35:1	362:02 334:17 300:58 314:07 131:10 197:18 79:31 144:23 61:51 94:51 03:52 00:41 2025 2025	FGM-FGA 69 - 175 66 - 129 49 - 101 39 - 91 17 - 47 15 - 44 11 - 24 7 - 20 7 - 12 6 - 13 0 - 2 0 - 0 286 - 658 295 - 686 AST 9 8 4 6 3	3 5 4 4 3 3 3 4 4 3 3 5 5 4 4 ( ) ( ) ( ) 4 4 4 4 4 5 TL 5 6 6 4 2 2 2	<b>6%</b> 9.4 1.2 8.5 2.9 6.2 4.1 5.8 5.0 8.3 6.2 0.0 0 3.5 <b>TO</b> 8 4 4	3-POII FGM-FG 31-82 5-18 16-43 12-34 3-13 8-29 4-13 6-18 1-3 0-0 0-1 0-0 86-254 89-278 BLK I 1 3 3 1	NT A FG% 37.8 37.2 35.3 23.1 27.6 30.8 33.3 0.0 0.0 33.9 32.0 PTS 37 28 24 32 13	FT 4 4 4 2 2 2 1 1 1 16 16 16 16 16 17 18 18 18 18 18 18 18 18 18 18 18 18 18	FM-FTA 49 - 56 44 - 72 23 - 27 26 - 34 2 - 2 10 - 12 6 - 7 2 - 2 1 - 3 5 - 6 0 - 0 0 - 0 68 - 221 63 - 184	FT% 87.5 61.1 85.2 76.5 100 83.3 85.7 100 33.3 83.3 0.0 0.0 76.0 88.6  AVERAGE P AST STL 5.4 1.90 3.7 1.70 1.7 1.80 3.4 1.00 1.4 0.60	REBO OFF 2 29 13 6 1 4 6 5 6 0 77 90 ER GAI TO 3.3 2.1 0.8 1.6 3.0	UNDS DEF T 26 47 75 23 12 23 7 16 9 0 0 247 4 262 4 ME ———————————————————————————————————	PTS 21.8 13.7 11.6 7.8	AST 54 37 17 34 7 15 3 22 2 8 0 0 199 208  REB 3.1 9.1 11.7 3.7 4.0	PF-DQ 34-2 27-0 26-1 23-0 9-0 23-0 17-0 12-0 7-0 6-0 2-0 187-3 193-0  AST 6.0 4.4 2.3 4.3 2.1	19 17 18 10 3 7 6 6 2 3 0 9 1 84  AVERA STL 2.10 2.03 2.39 1.27 0.91	33 21 8 16 15 15 5 14 5 4 1 0 145 146 GE PEF 3.0 2.0 4.0	2 5 12 1 2 3 1 0 0 0 3 0 0 0 29 44 8 MI D BI 6 0.2 5 0.6 1 1.5 0 0.1 6 0.6 6 0.6	218/21.8 181/18.1 137/13.7 116/11.6 39/7.8 48/4.8 32/4.0 22/2.8 16/2.7 17/1.7 0/0.0 0/0.0 826/82.6 842/84.2  IN
Plum, K Hamby, D Stevens, A Sims, O Jackson, R Barker, S Cannon, E Allemand, J King, L Russell, M Feagin, S Burrell, R SPARKS OPPONENTS  PLAYER Plum, K Hamby, D Stevens, A Sims, O Jackson, R Barker, S	10-10 10-10 10-10 10-10 5-4 10-5 8-0 10-0 2-0 1-0 10 MIN 40:5 38:4 34:2 37:0 35:1 28:4	362:02 334:17 300:58 314:07 131:10 197:18 79:31 144:23 61:51 94:51 03:52 00:41 2025 2025  REB 0 6 4 10 8 17 8 5 4 5 6 6	FGM-FGA 69 - 175 66 - 129 49 - 101 39 - 91 17 - 47 15 - 44 11 - 24 7 - 20 7 - 12 6 - 13 0 - 2 0 - 0 286 - 658 295 - 686  -SINGLE GA AST 9 8 4 6 3 4	F 3 3 5 4 4 4 3 3 3 4 4 6 6 6 6 6 6 6 6 6 6 6 6	<b>G%</b> 9.4 1.2 8.5 2.9 6.2 4.1 5.8 6.2 0.0 3.5 3.0  IIGHS TO 8 4 4 4	3-POII FGM-FG 31-82 5-18 16-43 12-34 3-13 8-29 4-13 6-18 1-3 0-0 0-1 0-0 86-254 89-278 1 3 3 1	NT	FT 4 4 2 2 2 1 1 1 1 1 1 1 1 1 1 1 1 1 1 1	FM-FTA 49 - 56 44 - 72 23 - 27 26 - 34 2 - 2 10 - 12 6 - 7 2 - 2 1 - 3 5 - 6 0 - 0 0 - 0 68 - 221 63 - 184 	FT% 87.5 61.1 85.2 76.5 100 83.3 85.7 100 33.3 83.3 0.0 76.0 88.6  AVERAGE P AST STL 5.4 1.90 3.7 1.70 1.7 1.80 3.4 1.00 1.4 0.60 1.5 0.70	REBO OFF 2 29 13 6 1 4 6 5 5 6 0 0 77 90 ER GAI TO 3.33 2.1 0.8 1.6 3.0 1.5	UNDS DEF T 26 47 75 23 12 23 7 16 9 9 0 247 4 262 4  ME BLK 0.20 0.50 1.20 0.40 0.30	OT/AVG 28/2.8 76/7.6 88/8.8 29/2.9 13/2.6 27/2.7 13/1.6 21/2.6 14/2.3 15/1.5 0/0.0 0/0.0 08/40.8 29/42.9  PTS 21.8 18.1 13.7 11.6 7.8 4.8	AST 54 37 17 34 7 15 3 22 2 8 0 0 199 208 REB 3.1 11.7 3.7 4.0 5.5	PF-DQ 34-2 27-0 26-1 23-0 9-0 23-0 17-0 6-0 2-0 1-0 187-3 193-0  AST 6.0 4.4 2.3 4.3 2.1 3.0	19 17 18 10 3 7 6 6 2 3 0 9 1 84  AVERA STL 2.10 2.03 2.39 1.27 0.91 1.42	33 21 8 16 15 15 5 14 5 4 1 0 145 146  3.0 2.9 4.0 3.0 3.0 3.0 4.0 3.0 4.0 4.0 4.0 4.0 4.0 4.0 4.0 4.0 4.0 4	2 5 12 1 2 3 1 0 0 0 3 0 0 0 29 44	218/21.8 181/18.1 137/13.7 116/11.6 39/7.8 48/4.8 32/4.0 22/2.8 16/2.7 17/1.7 0/0.0 0/0.0 826/82.6 842/84.2  IN
Plum, K Hamby, D Stevens, A Sims, O Jackson, R Barker, S Cannon, E Allemand, J King, L Russell, M Feagin, S Burrell, R SPARKS OPPONENTS  PLAYER Plum, K Hamby, D Stevens, A Sims, O Jackson, R Barker, S Cannon, E	10-10 10-10 10-10 10-10 5-4 10-5 8-0 10-0 2-0 1-0 10 10 MIN 40:55 38:4 34:2 37:0 35:1 28:4 15:2	362:02 334:17 300:58 314:07 131:10 197:18 79:31 144:23 61:51 94:51 03:52 00:41 2025 2025 V REB 4 10 8 17 8 5 4 5 6 6 6 2	FGM-FGA 69 - 175 66 - 129 49 - 101 39 - 91 17 - 47 15 - 44 11 - 24 7 - 20 7 - 12 6 - 13 0 - 2 0 - 0 286 - 658 295 - 686 AST 9 8 4 6 3 4 1	F 3 3 5 4 4 4 3 3 3 4 4 ( ( ( ( 4 4 4 4 4 4 4 4	<b>G%</b> 9.4 1.2 8.5 2.9 6.2 4.1 5.8 6.2 0.0 3.5 3.0  IIGHS TO 8 4 4 4 1	3-POII FGM-FG 31-82 5-18 16-43 12-34 3-13 8-29 4-13 6-18 1-3 0-0 0-1 0-0 86-254 89-278 1 3 3 1 1	NT FG% 37.8 27.8 37.2 35.3 23.1 27.6 30.8 33.3 30.0 0.0 0.0 33.9 32.0 PTS 37 28 24 32 13 9 6	FT 4 4 4 2 2 2 1 1 1 1 1 1 1 1 1 1 1 1 1 1	FM-FTA 49 - 56 44 - 72 23 - 27 26 - 34 2 - 2 10 - 12 6 - 7 2 - 2 1 - 3 5 - 6 0 - 0 0 - 0 58 - 221 53 - 184 REB 2.8 7.6 8.8 2.9 2.6 2.7 1.6	FT% 87.5 61.1 85.2 76.5 100 83.3 85.7 100 33.3 85.7 100 33.3 83.3 0.0 76.0 88.6  AVERAGE P AST STL 5.4 1.90 3.7 1.70 1.7 1.80 3.4 1.00 1.4 0.60 1.5 0.70 0.4 0.75	REBO OFF 2 29 13 6 1 4 6 5 5 6 0 77 90 ER GAI TO 3.33 2.11 0.88 1.6 3.0 1.5 0.6	UNDS DEF T 26 47 75 23 12 23 7 16 9 0 0 247 4 262 4  ME BLK 0.20 0.50 1.20 0.10 0.40 0.30 0.13	OT/AVG 28/2.8 76/7.6 88/8.8 29/2.9 13/2.6 27/2.7 13/1.6 21/2.6 14/2.3 15/1.5 0/0.0 0/0.0 08/40.8 29/42.9  PTS 21.8 18.1 13.7 11.6 7.8 4.8 4.0	AST 54 37 17 34 7 15 3 22 2 8 0 0 199 208  REB 3.1 9.1 11.7 3.7 4.0 5.5 6.5	PF-DQ 34-2 27-0 26-1 23-0 9-0 23-0 17-0 12-0 6-0 2-0 1-0 187-3 193-0  AST 6.0 4.4 2.3 4.3 2.1 3.0 1.5	19 17 18 10 3 7 6 6 2 3 0 9 1 84  AVERA STL 2.10 2.03 2.39 1.27 0.91 1.42 3.02	33 21 8 16 15 15 5 14 5 4 1 0 145 146 	2 5 12 1 2 3 1 0 0 0 3 0 0 29 44 8 MID BL 6 0.2 5 0.6 1 1.5 5 0.6 0.6 0.6 0.6 0.5 0.5 0.5	218/21.8 181/18.1 137/13.7 116/11.6 39/7.8 48/4.8 32/4.0 22/2.8 16/2.7 17/1.7 0/0.0 0/0.0 826/82.6 842/84.2 IN
Plum, K Hamby, D Stevens, A Sims, O Jackson, R Barker, S Cannon, E Allemand, J King, L Russell, M Feagin, S Burrell, R SPARKS OPPONENTS  PLAYER Plum, K Hamby, D Stevens, A Sims, O Jackson, R Barker, S Cannon, E Allemand, J	10-10 10-10 10-10 10-10 5-4 10-5 8-0 10-0 2-0 1-0 10 10 10 10 10 10 10 10 10 10 10 10 10	362:02 334:17 300:58 314:07 131:10 197:18 79:31 144:23 61:51 94:51 03:52 00:41 2025 2025 V REB 0 6 4 10 8 17 8 5 4 5 6 6 6 6 4 5	FGM-FGA 69 - 175 66 - 129 49 - 101 39 - 91 17 - 47 15 - 44 11 - 24 7 - 20 7 - 12 6 - 13 0 - 2 0 - 0 286 - 658 295 - 686  -SINGLE GA AST 9 8 4 6 3 4 1 6	F 3 3 5 4 4 3 3 3 4 4 3 3 5 5 4 ( ( ( ( ( ( ( ( ( ( ( ( ( ( ( ( (	<b>G%</b> 9.4 1.2 8.5 2.9 6.2 4.1 5.8 6.2 0.0 3.5 3.0 HIGHS TO 8 4 4 4 1	3-POII FGM-FG 31-82 5-18 16-43 12-34 3-13 8-29 4-13 6-18 1-3 0-0 0-1 0-0 86-254 89-278 1 3 3 1 1 3 1 1 3	NT FG% 37.8 27.8 37.2 35.3 23.1 27.6 30.8 33.3 30.0 0.0 0.0 33.9 32.0 PTS 37 28 24 32 13 9 6 6 6	16 16 16 16 33.4 31.4 26.2 19.7 9.9	FM-FTA 49 - 56 14 - 72 23 - 27 26 - 34 2 - 2 10 - 12 6 - 7 2 - 2 1 - 3 5 - 6 0 - 0 0 - 0 68 - 221 63 - 184  REB 2.8 7.6 8.8 2.9 2.6 2.7 1.6 2.6	FT% 87.5 61.1 85.2 76.5 100 83.3 85.7 100 33.3 83.3 0.0 76.0 88.6  AVERAGE P AST STL 5.4 1.90 1.7 1.80 3.7 1.70 1.7 1.80 3.4 1.00 1.4 0.60 1.5 0.70 0.4 0.75 2.8 0.75	REBO OFF 2 29 13 6 1 4 6 5 5 6 0 77 90 ER GAI TO 3.3 2.1 0.88 1.6 3.0 1.5 0.6 1.8	UNDS DEF T 26 47 75 23 12 23 7 16 9 0 0 247 4 262 4  ME BLK 0.20 0.50 1.20 0.10 0.40 0.30 0.13 0.00	OT/AVG 28/2.8 76/7.6 88/8.8 29/2.9 13/2.6 27/2.7 13/1.6 21/2.6 14/2.3 15/1.5 0/0.0 0/0.0 08/40.8 29/42.9  PTS 21.8 18.1 13.7 11.6 7.8 4.8 4.0 2.8	AST 54 37 17 34 7 15 3 22 2 8 0 0 199 208  REB 3.1 9.1 11.7 3.7 4.0 5.5 6.5 5.8	PF-DQ 34-2 27-0 26-1 23-0 9-0 23-0 17-0 12-0 6-0 2-0 1-0 187-3 193-0  AST 6.0 4.4 2.3 4.3 2.1 3.0 1.5 6.1	19 17 18 10 3 7 6 6 2 3 0 9 1 84  AVERA STL 2.10 2.03 2.39 1.27 0.91 1.42 3.02 1.66	33 21 8 16 15 15 5 14 5 4 1 0 145 146 GE PER 3.0 2.5 1 2.1 4.1 3.0 2.5 3.0 3.0 3.0 3.0 3.0 4.0 3.0 3.0 3.0 3.0 4.0 4.0 3.0 3.0 4.0 4.0 4.0 4.0 4.0 4.0 4.0 4.0 4.0 4	2 5 12 1 2 3 1 0 0 0 3 0 0 29 44 8 Mi D BI 6 0.2 5 0.6 1 1.5 5 0.6 0 0.6 5 0.5 9 0.0	218/21.8 181/18.1 137/13.7 116/11.6 39/7.8 48/4.8 32/4.0 22/2.8 16/2.7 17/1.7 0/0.0 0/0.0 826/82.6 842/84.2 IN
Plum, K Hamby, D Stevens, A Sims, O Jackson, R Barker, S Cannon, E Allemand, J King, L Russell, M Feagin, S Burrell, R SPARKS OPPONENTS  PLAYER Plum, K Hamby, D Stevens, A Sims, O Jackson, R Barker, S Cannon, E Allemand, J King, L	10-10 10-10 10-10 10-10 5-4 10-5 8-0 10-0 2-0 1-0 10 10 MIN 40:5 38:4 34:2 37:0 35:1 28:4 15:2 35:0 14:2	362:02 334:17 300:58 314:07 131:10 197:18 79:31 144:23 61:51 94:51 03:52 00:41 2025 2025 V REB 0 6 4 10 8 17 8 5 4 5 6 6 6 6 2 4 6 5 2 5	FGM-FGA 69 - 175 66 - 129 49 - 101 39 - 91 17 - 47 15 - 44 11 - 24 7 - 20 7 - 12 6 - 13 0 - 2 0 - 0 286 - 658 295 - 686  AST 9 8 4 6 3 4 1 6 1	3 5 4 4 3 3 3 4 4 3 3 5 5 4 4 ( ( ( ( 4 4 4 4 4 4 4 4 4 4 4 4	<b>G%</b> 9.4 1.2 8.5 2.9 6.2 4.1 5.8 6.2 0.0 3.5 3.0 HIGHS TO 8 4 4 4 1 4 2	3-POII FGM-FG 31-82 5-18 16-43 12-34 3-13 8-29 4-13 6-18 1-3 0-0 0-1 0-0 86-254 89-278 1 3 3 1 1 1 3 1 1 3 0 0	7.8 37.8 37.8 37.8 37.8 37.8 37.9 32.0 28.2 35.3 37.9 32.0 28.2 32.0 37.0 6.6 6.6 6.6 37.8 37.8 37.9 6.6 6.6 6.6 37.8 37.8 37.9 6.6 6.6 6.6 5.8 37.8 37.9 6.6 6.6 6.6 5.8 37.9 37.0 57.5 3	FT 4 4 4 2 2 2 1 1 1 1 1 1 1 1 1 1 1 1 1 1	FM-FTA 49 - 56 14 - 72 23 - 27 26 - 34 2 - 2 10 - 12 6 - 7 2 - 2 - 2 1 - 3 5 - 6 0 - 0 0 - 0 58 - 221 53 - 184  REB 2.8 7.6 8.8 2.9 2.6 2.7 1.6 2.6 2.3	FT% 87.5 61.1 85.2 76.5 100 83.3 85.7 100 33.3 83.3 0.0 0.0 76.0 88.6  AVERAGE P AST STL 5.4 1.90 3.7 1.70 1.7 1.80 3.4 1.00 1.4 0.60 1.5 0.70 0.4 0.75 2.8 0.75 0.3 0.33	REBO OFF 2 29 13 6 1 4 6 5 5 6 0 77 90 ER GAI TO 3.3 2.1 0.88 0.6 1.8 0.8	UNDS DEF T 26 47 75 23 12 23 7 16 9 0 0 247 4 262 4  ME BLK 0.20 0.50 1.20 0.10 0.40 0.30 0.13 0.00 0.00	OT/AVG 28/2.8 76/7.6 88/8.8 29/2.9 13/2.6 27/2.7 13/1.6 21/2.6 14/2.3 15/1.5 0/0.0 0/0.0 08/40.8 29/42.9  PTS 21.8 18.1 13.7 11.6 7.8 4.8 4.0 2.8 2.7	AST 54 37 17 34 7 15 3 22 2 8 0 0 199 208  REB 3.1 9.1 11.7 3.7 4.0 5.5 6.5 5.8 9.1	PF-DQ 34-2 27-0 26-1 23-0 9-0 23-0 17-0 12-0 6-0 2-0 1-0 187-3 193-0  AST 6.0 4.4 2.3 4.3 2.1 3.0 1.5 6.1 1.3	19 17 18 10 3 7 6 6 2 3 0 91 84  AVERA STL 2.10 2.03 2.39 1.27 0.91 1.42 3.02 1.66 1.29	33 21 8 16 15 15 5 14 5 4 1 0 145 146 5 3.0 2.5 1.7 2.0 4.1 3.0 3.0 3.0 3.0 3.0 3.0 3.0 3.0 3.0 3.0	2 5 12 1 2 3 1 0 0 0 3 0 0 0 29 44	218/21.8 181/18.1 137/13.7 116/11.6 39/7.8 48/4.8 32/4.0 22/2.8 16/2.7 17/1.7 0/0.0 0/0.0 826/82.6 842/84.2  IN
Plum, K Hamby, D Stevens, A Sims, O Jackson, R Barker, S Cannon, E Allemand, J King, L Russell, M Feagin, S Burrell, R SPARKS OPPONENTS  PLAYER Plum, K Hamby, D Stevens, A Sims, O Jackson, R Barker, S Cannon, E Allemand, J King, L Russell, M	10-10 10-10 10-10 10-10 5-4 10-5 8-0 10-0 2-0 1-0 10 10 MIN 40:5 38:4 34:2 37:0 35:1 128:4 15:2 35:0 14:2	362:02 334:17 300:58 314:07 131:10 197:18 79:31 144:23 61:51 94:51 03:52 00:41 2025 2025  N REB 0 6 4 10 8 17 8 5 6 6 2 4 6 5 2 5 9 3	FGM-FGA 69 - 175 66 - 129 49 - 101 39 - 91 17 - 47 15 - 44 11 - 24 7 - 20 7 - 12 6 - 13 0 - 2 0 - 0 286 - 658 295 - 686  -SINGLE GA AST 9 8 4 6 3 4 1 6 1 2	F 3 3 5 4 4 3 3 3 4 4 3 3 5 5 6 4 4 2 2 2 2 2 1 1	<b>G%</b> 9.4 1.2 8.5 2.9 6.2 4.1 5.8 6.2 0.0 3.5 3.0 HIGHS TO 8 4 4 4 1 4 2 1	3-POII FGM-FG 31-82 5-18 16-43 12-34 3-13 8-29 4-13 6-18 1-3 0-0 0-1 0-0 86-254 89-278 1 3 3 1 1 1 1 3 1 1 1 3 1 1 1 3 1	7.8 37.8 37.8 37.8 33.3 33.3 0.0 0.0 0.0 33.9 32.0 7TS 37 28 24 32 13 9 6 6 6 6 4	FT 4 4 4 2 2 2 1 1 1 1 1 1 1 1 1 1 1 1 1 1	FM-FTA 49 - 56 44 - 72 23 - 27 26 - 34 2 - 2 10 - 12 6 - 7 2 - 2 - 2 1 - 3 5 - 6 0 - 0 0 - 0 58 - 221 53 - 184  REB 2.8 7.6 8.8 2.9 2.6 2.7 1.6 2.6 2.3 1.5	FT% 87.5 61.1 85.2 76.5 100 83.3 85.7 100 33.3 85.7 100 0.0 76.0 88.6  AVERAGE P AST STL 5.4 1.90 3.7 1.70 1.7 1.80 3.4 1.00 1.4 0.60 1.5 0.70 0.4 0.75 2.8 0.75 0.3 0.33 0.8 0.30	REBO OFF 2 29 13 6 1 4 6 5 5 6 0 0 77 90 ER GAI 10.8 1.6 3.0 1.5 0.6 1.8 0.8 0.4	UNDS DEF T 26 47 75 23 12 23 7 16 9 0 0 247 4 262 4  ME BLK 0.20 0.50 1.20 0.10 0.40 0.30 0.30 0.30	PTS 21.8 21.2 21.2 21.2 21.2 21.2 21.2 21.2	AST 54 37 17 34 7 15 3 22 2 8 0 0 199 208  REB 3.1 11.7 4.0 5.5 6.5 5.8 9.1 6.3	PF-DQ 34-2 27-0 26-1 23-0 9-0 23-0 17-0 12-0 6-0 2-0 1-0 187-3 193-0  AST 6.0 4.4 2.3 4.3 2.1 3.0 1.5 6.1 1.3 3.4	19 17 18 10 3 7 6 6 2 3 0 91 84  AVERA STL 2.10 2.03 2.39 1.27 0.91 1.42 3.02 1.66 1.29 1.27	33 21 8 16 15 15 5 4 1 0 145 146  2 4 3 2 4 3 3	2 5 12 1 2 3 1 0 0 0 3 0 0 29 44	218/21.8 181/18.1 137/13.7 116/11.6 39/7.8 48/4.8 32/4.0 22/2.8 16/2.7 17/1.7 0/0.0 0/0.0 826/82.6 842/84.2  IN PTS 22 24.1 50 21.7 59 18.2 33 14.8 51 11.9 51 9.7 50 16.1 00 6.1 00 10.3 27 7.2
Plum, K Hamby, D Stevens, A Sims, O Jackson, R Barker, S Cannon, E Allemand, J King, L Russell, M Feagin, S Burrell, R SPARKS OPPONENTS  PLAYER Plum, K Hamby, D Stevens, A Sims, O Jackson, R Barker, S Cannon, E Allemand, J King, L	10-10 10-10 10-10 10-10 5-4 10-5 8-0 10-0 2-0 1-0 10 10 MIN 40:5 38:4 34:2 37:0 35:1 28:4 15:2 35:0 14:2	362:02 334:17 300:58 314:07 131:10 197:18 79:31 144:23 61:51 94:51 03:52 00:41 2025 2025  N REB 0 6 4 10 8 17 8 5 6 6 6 2 4 6 5 2 5 9 3 3 0	FGM-FGA 69 - 175 66 - 129 49 - 101 39 - 91 17 - 47 15 - 44 11 - 24 7 - 20 7 - 12 6 - 13 0 - 2 0 - 0 286 - 658 295 - 686  AST 9 8 4 6 3 4 1 6 1	3 5 4 4 3 3 3 4 4 3 3 5 5 4 4 ( ( ( ( 4 4 4 4 4 4 4 4 4 4 4 4	<b>G%</b> 9.4 1.2 8.5 2.9 6.2 4.1 5.8 6.2 0.0 3.5 3.0 HIGHS TO 8 4 4 4 1 4 2	3-POII FGM-FG 31-82 5-18 16-43 12-34 3-13 8-29 4-13 6-18 1-3 0-0 0-1 0-0 86-254 89-278 1 3 3 1 1 1 3 1 1 3 0 0	7.8 37.8 37.8 37.8 37.8 37.8 37.9 32.0 28.2 35.3 37.9 32.0 28.2 32.0 37.0 6.6 6.6 6.6 37.8 37.8 37.9 6.6 6.6 6.6 37.8 37.8 37.9 6.6 6.6 6.6 5.8 37.8 37.9 6.6 6.6 6.6 5.8 37.9 37.0 57.5 3	FT 4 4 4 2 2 2 1 1 1 1 1 1 1 1 1 1 1 1 1 1	FM-FTA 49 - 56 14 - 72 23 - 27 26 - 34 2 - 2 10 - 12 6 - 7 2 - 2 - 2 1 - 3 5 - 6 0 - 0 0 - 0 58 - 221 53 - 184  REB 2.8 7.6 8.8 2.9 2.6 2.7 1.6 2.6 2.3	FT% 87.5 61.1 85.2 76.5 100 83.3 85.7 100 33.3 83.3 0.0 0.0 76.0 88.6  AVERAGE P AST STL 5.4 1.90 3.7 1.70 1.7 1.80 3.4 1.00 1.4 0.60 1.5 0.70 0.4 0.75 2.8 0.75 0.3 0.33	REBO OFF 2 29 13 6 1 4 6 5 5 6 0 77 90 ER GAI TO 3.3 2.1 0.88 0.6 1.8 0.8	UNDS DEF T 26 47 75 23 12 23 7 16 9 0 0 247 4 262 4  ME BLK 0.20 0.50 1.20 0.10 0.40 0.30 0.13 0.00 0.00	OT/AVG 28/2.8 76/7.6 88/8.8 29/2.9 13/2.6 27/2.7 13/1.6 21/2.6 14/2.3 15/1.5 0/0.0 0/0.0 08/40.8 29/42.9  PTS 21.8 18.1 13.7 11.6 7.8 4.8 4.0 2.8 2.7	AST 54 37 17 34 7 15 3 22 2 8 0 0 199 208  REB 3.1 9.1 11.7 3.7 4.0 5.5 6.5 5.8 9.1	PF-DQ 34-2 27-0 26-1 23-0 9-0 17-0 12-0 7-0 6-0 2-0 1-0 187-3 193-0  AST 6.0 4.4 2.3 4.3 2.1 3.0 1.5 6.1 1.3 3.4 0.0	19 17 18 10 3 7 6 6 2 3 0 91 84  AVERA STL 2.10 2.03 2.39 1.27 0.91 1.42 3.02 1.66 1.29	33 21 8 16 15 15 5 14 5 4 1 0 145 146 5 3.0 2.5 1.7 2.0 4.1 3.0 3.0 3.0 3.0 3.0 3.0 3.0 3.0 3.0 3.0	2 5 12 1 2 3 1 0 0 0 3 0 0 0 29 44 S 48 Mil 5 0 0.1 5 0.5 0.5 0.5 0.5 0.5 0.5 0.5 0.5 0.5 0	218/21.8 181/18.1 137/13.7 116/11.6 39/7.8 48/4.8 32/4.0 22/2.8 16/2.7 17/1.7 0/0.0 0/0.0 826/82.6 842/84.2  IN PTS 22 24.1 60 21.7 69 18.2 63 14.8 61 11.9 61 9.7 60 16.1 60 6.1 60 0.0 10.3 67 7.2 60 0.0

# LAS VEGAS ACES | MEDIA CHEAT SHEET



KIERSTAN BELL Guard | 6-1 | 176 FGCU | 4th Year



CRYSTAL BRADFORD Forward | 6-0 | 170 Central Michigan | 3rd Year



DANA EVANS Guard | 5-6 | 145 Louisville | 5th Year



CHELSEA GRAY
Guard | 5-11 | 170
Duke | 11th Year



MEGAN GUSTAFSON C | 6-4 | 195 Iowa | 7th Year



ELIZABETH KITLEY
C | 6-6 | 195
Virginia Tech | Rookie



JEWELL LOYD Guard | 5-11 | 175 Notre Dame | 11th Year



TIFFANY MITCHELL Guard | 5-9 | 169 South Carolina | 10th Year



AALIYAH NYE G/F | 6-0 | n/a Alabama | Rookie



CHEYENNE PARKER-TYUS F | 6-4 | 193 Middle Tenn. | 11th Year



KIAH STOKES Center | 6-3 | 191 Connecticut | 10th Year



A'JA WILSON Center | 6-4 | 195 South Carolina | 8th Year



JACKIE YOUNG Guard | 6-0 | 165 Notre Dame | 7th Year



BECKY HAMMON Head Coach



CHARLENE THOMAS-SWINSON Assistant Coach



TY ELLIS Assistant Coach



LARRY LEWIS Assistant Coach

Head Coach: Becky Hammon
Assistant Coach: Charlene Thomas-Swinson
Assistant Coach: Ty Ellis
Assistant Coach: Larry Lewis
Player Development Coach: John Lucas III
Director of Health and Performance: Ciara Burgi
Lead Rehabilitation Specialist: Jerrica Thomas
Lead Athletic Trainer: Bryson Creer
Lead Performance Coach: Stephanie Sharpe

# **PRONUNCIATION GUIDE**

Kierstan (KEER-stin) Bell Megan Gustafson (GUST-uff-sun) Aaliyah (uh-LEE-uh) Nye (NY - rhymes with eye) Kiah (KEE-uh) Stokes A'ja (A-zhuh - like the continent, Asia) Wilson

### STAFF

Ciara (c-AIR-uh - like the Sierra mountains) Burgi (BURR-ghee)