

New York Liberty (14-6) vs. Indiana Fever (11-10)



Wednesday, July 16th, 2025 — Barclays Center — 7:30 pm EDT — Regular Season Game #21 — Home Game #12 Local Television: FOX5 | National Television: CBSSN | Stream: Liberty Live, FOX Local

Follow the Liberty PR Department on X: @nylibertyPR and @NYL_Stats

2024 WNBA CHAMPIONS | 2023 COMMISSIONER'S CUP CHAMPIONS

LAST GAME STARTERS

PLAYER / 2025-26 REGULAR SEASON AVERAGES

#13	Leonie	Fiebich			F۰	6-4 • /Germai	ny • 2nd Season
	GP/GS	PPG	RPG	APG	SPG	BPG	MPG
	13/13	8.3	4.2	1.1	0.8	0.6	26.7
#30	Breanr	na Stewart			F•6-4•C	connecticut/U	SA • 9th Season
	GP/GS	PPG	RPG	APG	SPG	BPG	MPG
	20/20	19.5	6.7	3.8	1.4	1.3	32.8
#8	Nyara	Sabally			C•6-5•O	regon/Germai	ny • 2nd Season
	GP/GS	PPG	RPG	APG	SPG	BPG	MPG
	14/9	6.1	5.0	0.7	0.6	0.9	19.3
#20	Sabrin	a lonescu			G•5-1	1 • Oregon/U	SA • 5th Season
	GP/GS	PPG	RPG	APG	SPG	BPG	MPG
	19/19	18.8	4.5	5.3	1.6	0.4	31.3
#9	Natash	na Cloud		G•	5-10 • St. Jose	eph's (PA)/US	A • 10th Season
	GP/GS	PPG	RPG	APG	SPG	BPG	MPG
	19/19	9.6	3.6	6.1	1.4	0.3	28.5

Leonie Fiebich (Lay-oh-knee FEE-bich ["ich" like "rich"]); Sabrina Ionescu (yo-NESS-coo); Marine Johannès (Jo-han-ess); Nyara Sabally (Knee-ARE-uh SAH-buh-lee); Jaylyn Sherrod (SURE-rod); Breanna Stewart (bree-ANN-uh [NOT bree-ON-uh])

2025-26 REGULAR S						
	RECORD	HOME	ROAD	ОТ	STREAKS	
OVERALL	14-6	9-2	5-4		OVERALL	Won 2
WESTERN	6-4	5-2	1-2		HOME	Won 2
EASTERN	8-2	4-0	4-2		ROAD	Lost 2

MATCHUP QUICK HITS

Wednesday marks the first of two matchups that will take place between the New York Liberty and Indiana Fever at Barclays Center within a seven-day span. The teams have split the first two games of their 2025 season series. New York has won five straight home games against Indiana, a streak that began with an 87–74 victory on Aug. 1, 2022.

Despite a loss to the Fever on June 14, Sabrina lonescu recorded a season-high 34 points (12-for-20 FG, 4-for-8 3FG, 6-for-8 FT)—a mark she matched three days later in a win over the Atlanta Dream.

In the first 2025 meeting between the teams on May 24, Natasha Cloud sealed a 90–88 win with a game-winning steal as time expired. She was named WNBA Player of the Week shortly after, the first such honor of her career.

After the July 13 79-72 win over the Atlanta Dream, Cloud's career assist total rose to 1,638. She is now tied for the WNBA's eighth spot all-time assists leaderboard. The Liberty completed their largest comeback of the season after overcoming a 19-point deficit in the second quarter.

On July 15, lonescu was named WNBA Eastern Conference Player of the Week for the ninth time in her five-year career, the second-most in Liberty history.

As part of the 2025 AT&T WNBA All-Star Game festivities, **Sabrina Ionescu** will compete in the STARRY 3-Point Contest, seeking to become only the second WNBA player to win the contest multiple times. **Natasha Cloud** will make her debut in the Kia WNBA Skills Challenge, becoming just the fourth player to represent the Liberty in the event.

Wednesday's game also marks Leonie Fiebich's 40th WNBA start (including postseason). She has 33 wins as a starter—the most by any player through their first 39 starts in league history.

Fiebich currently leads all qualified players in 3-point shooting percentage at 50% (21-for-42), with teammate Kennedy Burke in a close second place at 47.9% (35-for-73).

The Liberty leads the WNBA in scoring (86.3 points per game), steals per game (8.8), true shooting percentage (56.8%), and fast break points per game (14.2).



2025 REGULAR SEASON SCHEDULE

92-78

99-74

SCORE

w

w

RECORD

1-0

2-0

DATE OPPONENT

5/17 vs. Aces

5/22 @ Sky



NEW YORK LIBERTY 2025 ROSTER



NO.	PLAYER	POS.	HT.	BIRTHDATE	PRIOR TO WNBA/HOME COUNTRY	WNBA EXP.
22	Kennedy Burke	G	6-1	02/14/1997	UCLA/USA	5
9	Natasha Cloud	G	5-10	02/22/1992	St. Joseph's (PA)/USA	10
13	Leonie Fiebich	F	6-4	01/10/2000	/Germany	2
7	Rebekah Gardner	G	6-1	07/09/1990	UCLA/USA	2
21	Isabelle Harrison	F	6-3	09/27/1993	Tennessee/USA	7
20	Sabrina Ionescu	G	5-11	12/06/1997	Oregon/USA	5
23	Marine Johannès	G	5-10	01/21/1995	/France	3
35	Jonquel Jones	C	6-6	01/05/1994	George Washington/Bahamas	9
8	Nyara Sabally	C	6-5	02/26/2000	Oregon/Germany	2
0	Jaylyn Sherrod	G	5-7	10/21/2001	Colorado/USA	1
30	Breanna Stewart	F	6-4	08/27/1994	Connecticut/USA	9

STAFF

Head Coach Assistant Coach Assistant Coach Assistant Coach Head Athletic Trainer

PRONUNCIATION GUIDE

Leonie Fiebich (Lay-oh-knee FEE-bich ["ich" like "rich"]); Sabrina lonescu (yo-NESS-coo); Marine Johannès (Jo-han-ess); Nyara Sabally (Knee-ARE-uh SAHbuh-lee); Jaylyn Sherrod (SURE-rod); Breanna Stewart (bree-ANN-uh [NOT bree-ON-uh])

Coaches: Sandy Brondello (braun-DELL-oh), Olaf Lange (Lang)

HOW THE LIBERTY WERE BUILT

FREE AGENTS

- 2025 Kennedy Burke (Re-signed on February, 1, 2025.)
- Isabelle Harrison (Signed as free agent on Feb. 21, 2025.)
- Marine Johannès (Re-signed with New York Liberty on Mar. 21, 2025.)
- 2024 Jaylyn Sherrod (Signed rest of season contract on Aug, 16, 2024.)
- 2023 Breanna Stewart (Re-signed with the New York Liberty on March 26, 2025.)

OBTAINED VIA TRADE

- 2024 Natasha Cloud (Acquired via trade from CON on March 16, 2025) - Rebekah Gardner (Acquired via trade from CHI in 2024)
- 2023 Leonie Fiebich (Acquired player rights from CHI via four-team trade) - Jonquel Jones (Re-signed with New York Liberty February 16, 2024)

OBTAINED VIA DRAFT

- 2022 Nyara Sabally (Drafted No. 5 overall in 2022 WNBA Draft)
- 2020 Sabrina Ionescu (Re-signed with New York Liberty on May 15, 2023)

Sonia Raman (she/her) Zach O'Brien (he/him) Theresa Acosta (she/her)

Sandy Brondello (she/her)

Olaf Lange (he/him)

NUMERICAL ROSTER

0 Jaylyn Sherrod

- 7 Rebekah Gardner
- 8 Nyara Sabally
- 9 Natasha Cloud
- 13 Leonie Fiebich
- 20 Sabrina lonescu

STATUS REPORT

Jonquel Jones - OUT (R. Ankle)

LIBERTY PREGAME AVAILABILITY: 90-60 Minutes on Game Clock (Begins at 5:57:30 PM ET)

90-75 Minutes
Kennedy Burke
Natasha Cloud
Rebekah Gardner
Marine Johannès
Isabelle Harrison
Nyara Sabally
Jaylyn Sherrod

80-65 Minutes Sabrina Ionescu Breanna Stewart 75-60 Minutes Leonie Fiebich

21 Isabelle Harrison

22 Kennedy Burke

23 Marine Johannès

30 Breanna Stewart

35 Jonquel Jones





WOMEN'S NATIONAL BASKETBALL ASSOCIATION

OFFICIAL SCORER'S REPORT FINAL BOX

Sunday, July 13, 2025 Barclays Center, Brooklyn, NY Officials: #39 Michael Price, #28 Clare Aubry, #59 Jeffrey Smith

VISITOR: Atlanta Dream (12-9)

Game Duration: 2:00 Attendance: 17265 (Sellout)

visiton: Aliania Dream (12-9)																		
	POS	MIN	FG	FGA	3P	3PA	FΤ	FTA	OR	DR	тот	Α	PF	ST	то	BS	+/-	PTS
33 Maya Caldwell	F	35:07	5	8	2	4	0	0	2	3	5	3	3	1	2	1	-11	12
24 Brionna Jones	F	30:46	4	6	0	0	0	0	1	6	7	4	3	0	1	1	-5	8
42 Brittney Griner	С	26:32	5	13	0	0	0	4	2	8	10	1	1	0	5	2	-10	10
3 Jordin Canada	G	34:35	2	13	0	4	8	8	0	8	8	6	1	1	4	2	10	12
15 Allisha Gray	G	37:50	3	13	1	7	9	15	1	7	8	3	2	1	1	0	-3	16
00 Naz Hillmon		18:39	4	7	3	6	0	1	3	4	7	1	2	0	1	2	-2	11
12 Nia Coffey		07:14	0	2	0	2	0	0	0	1	1	0	0	0	0	0	2	0
2 Te-Hina Paopao		07:08	1	2	1	2	0	0	1	0	1	0	0	0	1	0	-12	3
32 Shatori Walker-Kimbrough		02:10	0	0	0	0	0	0	0	0	0	0	0	0	0	0	-4	0
10 Rhyne Howard		DND - II	njury	/IIInes	s - L	.eft Kr	iee											
5 Taylor Thierry		DNP - C	oac	h's De	cisio	on												
		200:00	24	64	7	25	17	28	10	37	47	18	12	3	15	8	-7	72
			37	.5%	2	8%	60	.7%	ТМ	REB	: 11		TOT	то	: 16	(18 P	TS)	
HOME: NEW YORK LIBERTY (14-6)																		
(PÓS	MIN	FG	FGA	3P	3PA	FT	FTA	OR	DR	тот	Α	PF	ST	то	BS	+/-	PTS
13 Leonie Fiebich	F	32:39	8	9	4	5	1	1	1	3	4	4	3	1	0	0	4	21
30 Breanna Stewart	F	37:12	7	19	1	4	3	3	1	9	10	4	2	3	1	2	9	18
8 Nyara Sabally	С	24:10	3	7	1	2	0	0	2	7	9	2	5	0	2	4	0	7
20 Sabrina Ionescu	G	27:55	3	20	0	7	3	3	0	2	2	5	3	1	2	0	4	9
9 Natasha Cloud	G	27:25	1	5	0	2	0	0	0	1	1	4	2	2	1	0	-1	2
21 Isabelle Harrison		15:50	3	6	0	1	3	4	3	3	6	1	2	0	0	0	7	9
22 Kennedy Burke		18:09	3	6	1	3	0	0	1	2	3	4	1	1	0	0	9	7
23 Marine Johannès		13:58	2	5	2	3	0	0	0	1	1	0	0	0	0	0	7	6
7 Rebekah Gardner		02:42	0	1	0	1	0	0	0	0	0	0	0	0	0	0	-4	0
35 Jonquel Jones		DND - II	njury	/Illnes	s - R	Right A	Nkle	e										
0 Jaylyn Sherrod		DNP - C	oac	h's De	cisio	on												
		200:00	30	78	9	28	10	11	8	28	36	24	18	8	6	6	7	79
			38	.5%	32	.1%	90	.9%	TN	I REE	3:6		тот	то	: 6 (6	6 PTS	5)	
SCORE BY PERIOD 1 2 3	4	FINAL																
Dream 26 16 11																		
LIBERTY 13 18 24	19 24	72 79																

Inactive: Dream -Inactive: Liberty -Points in the Paint: Dream 32 (16/35), LIBERTY 38 (19/39) Biggest Lead: Dream 19, LIBERTY 10 2nd Chance Points: Dream 10 (4/12), LIBERTY 8 (3/10) Lead Changes: 5 Fast Break Points: Dream 10 (2/8), LIBERTY 6 (3/7) Times Tied: 4

Technical fouls - Individual Dream (1): Gray 3:35 3rd LIBERTY (1): Cloud 5:30 2nd





A Recap of New York's Historic 2024 Playoff Run

First Round Sweep

The New York Liberty's playoff path began with a best-of-three series against the Atlanta Dream. The Liberty swept Atlanta via back-toback wins at Barclays Center.

Game 1 was dominated by the Liberty, who were up by as much as 22 points and never relinquished their lead. Sabrina Ionescu and rookie Leonie Fiebich led the team in scoring, each putting up 25 points. Fiebich also became the first ever rookie with 4+ 3PM in a playoff game without a miss. Breanna Stewart put up a 24-11 double-double and got up for three blocks as the team held the Dream to shooting 18.8% from three.

Sweeping the series with a Game 2 win, New York grinded out a 9.1 net rating, with every starter finishing with a positive plus/minus. With a Sabrina Ionescu 36-point night, which tied the franchise's single-game playoff scoring record, and a Jonquel Jones 20-point, 13 rebound double-double, the Liberty fended off Atlanta's attempt to even the series.

Feeling Lucky in Las Vegas

In the 2024 Semifinals against the Las Vegas Aces, New York continued their defense of home court in the post season. With three players scoring in double figures, the Liberty powered past the Aces in Game 1. After a Jonquel Jones made three less than two minutes into the game to the final buzzer, New York held the lead in a wire-to-wire victory.

A Game 2 win featured every starter earning a defensive rating equal to or above 100.0. Sabrina Ionescu led the way with 24 points and nine rebounds.

Playing a second game in Michelob Ultra Arena after a Game 3 loss, the Liberty were determined to end the series with a Game 4 win. On the back of a Breanna Stewart double-double, the Liberty closed out the series with a resounding 14-point win.

A Finals Series for the Ages

New York's second Finals appearance in two years began with hosting the first two games in Barclays Center. After a Game 1 loss in overtime, the Liberty stormed through Game 2 to victory, shooting 45.8% from three and building up a lead by as much as 17 points. In the first two matchups, Jonquel Jones amassed a combined 38 points and 19 rebounds.

Hitting the road for Minnesota, the Liberty battled for a Game 3 win with Breanna Stewart racking up a 30-point double-double. Stewart, Betnijah Laney-Hamilton, Jonquel Jones, Sabrina Ionescu and Nyara Sabally combined for nine blocks, matching the franchise record for most blocks in a playoff game. Sabrina Ionescu called game, sinking a game-winning 28-foot 3-pointer with one second left on the shot clock.

A close Game 4 loss despite 21 points from Jones set the stage for the Game 5 face-off in Brooklyn with the series tied at 2-2. Leading the team, Jones scored 17 points and Stewart put up 3 blocks. Nyara Sabally and Leonie Fiebich combined for 26 points, including a key 5 points in overtime that guaranteed the New York Liberty their first WNBA title in franchise history and the city's first basketball title in over 50 years. Jonquel Jones was awarded the 2024 Finals Most Valuable Player award after tallying 89 points, 38 rebounds, 11 assists and 4 blocks in the series.

All Eyes on the Liberty

A New York Liberty attendance record was set when over 18,000 fans gathered in the arena to watch the Liberty bring New York its first professional basketball championship since 1973.

The Finals series averaged 1.6 million viewers, garnering the highest rating in 25 years. This mark was a 115% increase from the 2023 WNBA Finals. Games 3, 4 and 5 were the most watched WNBA Finals games that aired on cable. Viewership for Game 5 peaked at 3.3 million, with its television rating doubling the previous record for a Game 5 Finals matchup.

Canyon of Heroes History

Thousands upon thousands of fans showered the 2024 WNBA Champions with ticker tape and support as the New York Liberty's championship parade made its way down the renowned Canyon of Heroes. The Liberty joined New York sports history as they took the famous same path taken by winners of World Cups, Stanley Cups, Super Bowls and World Series titles.

A massive crowd of seafoam gathered for the first parade celebrating a NY professional sports team since the New York Giants' Super Bowl in 2012. The parade was followed by a ceremony at City Hall with the New York Liberty receiving the key to New York City.

On May 16, the Liberty had a permanent plaque installed and unveiled at 250 Broadway Street, commemorating their spot among this city's all-time legendary championship winning teams.



Reflecting the New York Liberty's commitment to excellence and honoring Brooklyn were at the forefront of the design process for renowned bespoke diamond jewelry creator, Jason of Beverly Hills and Brooklyn-based designers, Dynasty and Soull Ogun of L'Enchanteur. The championship celebrates one of the WNBA's original franchises winning their first-ever title, New York City's first professional basketball championship since 1973 and serves as a tribute to the spirit, core values and city that the franchise represents.





More than six carats of white diamonds reflect the six years of Joe and Clara Wu Tsai's ownership of the Liberty. Eleven black diamonds represent the team's 2024 playoff wins, while 32 points of black diamonds honor the Liberty's franchise-record tying 32 regular season wins as they became the first WNBA team to win 30+ games in back-to-back seasons. The single diamond in the trophy represents the New York Liberty's first WNBA title.



An image of a budding leaf breaking through a crack in the concrete pays homage to 'The Concrete Jungle' that the Liberty calls home while symbolizing the beginning of the Liberty's championship chapter. The 28 points of Paraiba in the leaf symbolize the team's 28 seasons in the WNBA. Each player's name and jersey number complete the shank's design.



The top of the championship ring unscrews to reveal a recreation of the New York Liberty court with the team's record in each playoff series in their title run. Underneath the ring's top are a pair of earrings, providing players with everyday jewelry to remind them of their historic win.

- **TOP OF THE CHARTS**: The Liberty leads the WNBA in various categories this season, including points per game (86.3), steals per game (8.8), pace (97.29), and true shooting percentage (56.8%).
 - New York has outscored its opponents by 7.0 points per game, second only to Minnesota's 9.6 ppg advantage. The team's total margin of victory is the second-best mark in Liberty history to start a season.
 - See the chart for a look at the best total point differential through the first 20 games in franchise history.
 - With **Sabrina Ionescu** and **Breanna Stewart** selected as starters for Team Clark and Team Collier, respectively, in the 2025 AT&T WNBA All-Star Game, this marks the 14th season in which multiple New York Liberty players have earned All-Star honors. Only the Connecticut Sun, with 16 such seasons, have achieved this more often in WNBA history. This season, the Indiana Fever were the only other team with more than one player named to the pool of All-Star starters (Aliyah Boston, Caitlin Clark).
- **RUNNING IT UP**
 - New York has won seven of its 20 contests by double figures, including four wins of at least 20 points.
 - The Liberty lead the league in 20+ point wins, with the Valkyries, Fever, Mercury and Lynx tied for second with three such wins.
 - . See the chart for a look at the Liberty seasons with the most 20+ point wins.
- **FROM DISTANCE**: See the chart for a look at the most 3-pointers made 20 games of a season.
 - The Liberty have made the fourth-most triples through 20 games in team history.
- **JUMPING AHEAD EARLY:** Out of 20 games, 10 of New York's first halves have ended with a tie or a Liberty lead this season. They have held double-digit leads at the break seven times and have led by 20 or more after the second quarter three times.
 - The Liberty had three halftime leads of at least 20 points three times *last regular season*.
- **CARE FOR THE ROCK**: New York ranks fourth in the WNBA in assist-to-turnover ratio (1.57).
 - The Liberty boast the third-highest assists per game mark (21.2) while turning the ball over just 13.5 times per contest (fourth-lowest average in the league this season).
- **LIBS ON DEFENSE**: The Liberty's opponents average a -7.0 plus/minus, with only Minnesota's -9.6 +/- ahead of them.
 - New York has held its opponents to the second-lowest success rate from the field (41.4%, 29.0-for-70.1), close behind Golden State's 40.4% (26.8-for-66.3) opponent field goal percentage.
 - The team's 97.7 defensive rating through 20 games is the franchise's third-best mark since 2015 and is second in the WNBA this season following Minnesota's 95.4 defensive rating.
 - Liberty opponents average just 9.1 fast break points per game, second to only the Mystics allowing 8.0 fast break points per game.

+/-	YEAR	W-L	FINISHED
+190	2024	17-3	Champions
+140	2025	14-6	TBD
+117	2023	15-5	Runner-Up
+99	2001	15-5	Semifinalist

#

6

6

4

3

3

190

by New York through its first									
#	TEAM	SEASON							
212	New York	2023							
209	New York	2024							
203	New York	2021							
197	New York	2025							

New York

TOT GP

40

40

20

34

34

SEASON

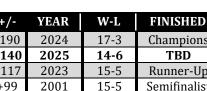
2023

2024

2025

2016

2017



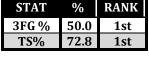
GAME NOTES VS. INDIANA FEVER

Player Notes

- **<u>II DBL-DBLS</u>: Jonquel Jones** recorded 10 points (4-of-10 FG, 2-of-4 3FG) and 10 rebounds in 25:29 minutes against Atlanta on 6/17, marking her sixth double-double this season.
 - Since joining New York ahead of the 2023 season, Jones has tallied 28 double-doubles in the regular season, which is tied with Seattle's Nneka Ogwumike for seventh-most in the league over that span.
 - New York is a perfect 28-0 in regular season games where Jones notches a double-double.
 - She joins Vickie Johnson (4-0) and Kelsev Bone (2-0) as the only Liberty players who posted multiple doubledoubles with the team and an undefeated record.
 - See the chart for a look at where Jones ranks in career double-doubles in WNBA history.
- **SOPHMORE SZN:** Just six games into her second season, **Leonie Fiebich** has set a career-high in blocks (3) and matched her career-high in rebounds (9).
 - Fiebich is shooting a league-leading 50.0% (21-for-42) from three among qualified players. In her five-game FIBA Women's EuroBasket tournament run representing Germany, she shot 45.2% (14-for-31) from beyond the arc, the third highest STAT % RANK success rate of players who attempted more than 25 threes. See the 3FG % 50.0 1st chart for how Fiebich's shooting ranks compared to her peers. 1st
 - Her 51.6% (16-for-31) success rate for above the break threes is the best of the WNBA (min. 30 such 3FGA).
- **KB FROM THREE**: Through 20 games this season, **Kennedy Burke** has shot 35-of-73 (47.9%) from beyond the arc for the league's second-best 3-point success rate.
 - Burke has shot a league-best 47.5% (29-of-61) on above the break 3-pointers this season (min. 50 such 3FGA). She was 14-of-52 (26.9%) on those attempts all last season.
- **ON CLOUD NINE:** Natasha Cloud opened her Liberty career on 5/17 vs. the Las Vegas Aces and became the first WNBA player to record at least 22 points, six rebounds, and nine assists in her debut with a new franchise. Upon the conclusion of the first week of play, Cloud represented the Eastern Conference when she won her first-ever WNBA Player of the Week award.
 - This season, she has ascended the WNBA's ranks of all-time assists leaders and is now tied with Seattle's Skylar Diggins for eighth place with 1,638 dimes apiece.
 - Of players with at least 15 games under their belt this season, Cloud has the best assist/turnover ratio in the league (3.22) and the second-highest rate of assists per game (6.1). Phoenix's Alyssa Thomas (ast/tov: fourth, 2.89; apg: first, 9.6) is the only other player ranked in the top five for both those categories.
 - Cloud has tallied at least 20 points and five assists three times thus far in 2025. She is on track to surpass her current record of five such games in a season. See the chart for Cloud's history of 20point, five assist games.
 - Her back-to-back 20-point performances on 6/29 and 7/3 match her longest streak of consecutive 20-point games, previously set on 7/23 and 7/26/2023.

RANK	PLAYER	#
5th	Nneka Ogwumike	113
6th	A'ja Wilson	106
t-7th	Tamika Catchings	96
t-7th	Jonquel Jones	96

•		
YEAR	#	GP
2023	5	37
2025	3	19
2021	2	27
2024	2	37
2022	1	34







- SA-THREE-NA: On 6/5 against Washington, Sabrina Ionescu hit two 3-pointers to become the Liberty's all-time leading 3-point scorer with 401, surpassing Crystal Robinson's 400 3-point field goals. Her career total currently stands at 426 made 3-point shots.
 - With 47 made threes on the season thus far, Sabrina Ionescu is tied with Indiana's Kelsey Mitchell for the fourth-most shots from deep in the league.
 - Of the three players who have attempted at least 150 3-pointers, Ionescu leads the WNBA with a 30.9% success rate on 152 attempts.
 - The 5/29 contest against the Washington Mystics featured Ionescu hitting five 3-pointers in the first 0 half, matching her career high.
 - For the first time in her career, Ionescu has scored at least 30 points in consecutive games (6/14: 34 0 pts, 6/17: 34 pts). She is only the second Liberty player to do this after Breanna Stewart (8/28-30/2024) and the first WNBA player to do so since Atlanta's Rhyne Howard's three game streak in 2024 (9/3-8/2024). She joins Diana Taurasi (2006), Liz Cambage (2018) and Kahleah Copper (2024) as the only WNBA players to reach 34 points in back-to-back games.
 - In the three-game stretch from 7/3 to 7/8, Ionescu recorded at least 20 points, five rebounds and five assists in each game. This is the longest such streak in Liberty history and marks the secondlongest in WNBA history, one game shy of Caitlin Clark's four-game run from 7/17 - 8/24/2023.
 - Ionescu earned the WNBA's Eastern Conference Player of the Week award for July 3 July 13. This is the ninth time she has received this distinction.
- STEW YORK CITY: With 390 points on the season, Breanna Stewart is the league's fifth-leading total scorer, tied with Atlanta's Allisha Gray.
 - Her 75 assists dished out so far is tied with her 2023 MVP season total through 20 games and trails only her 2024 WNBA Championship season in which she tallied 78 dimes to start the season
 - Stewart is one of only three players 0 averaging at least 19.0 points, 6.0 rebounds, 3.0 assists, and 1.0 blocks per game.

son in which she tailed 70 times to start the season.									
PLAYER	PPG	REB	AST	BLK	+/-				
A'ja Wilson	21.5	9.1	3.3	2.4	3.4				
Breanna Stewart	19.5	6.7	3.8	1.3	5.6				
Napheesa Collier	23.9	7.7	3.5	1.6	9.4				

- Since 2020, Stewart is the only WNBA player to hold a top seven WAR rating each season.
- Over three games (6/14–19), Breanna Stewart scored at least 23 points in each contest. This matches her longest such streak since joining the Liberty.
 - The longest such streak in Liberty history is four games, a mark achieved by Sabrina Ionescu (6/1-7/2022) and Tina Charles (5/29-6/7/2018, and 6/14-22/2016).

YEAR THREE SCORING SPREE

- Among the WNBA's leading scorers are Breanna Stewart (fourth, 19.5 ppg) and Sabrina Ionescu 0 (seventh, 18.8 ppg). New York is the only team to have multiple players earn a top 10 ranking.
- Stewart and Ionescu have scored at least 20 points each in the same game three times this season. 0 The pair is on pace to record the most such games this season in their three years as teammates. Their current total of 14 is the most for any pair of teammates in Liberty history.
 - YEAR G GP 2023 8 40 2024 3 40 2025 3 19
 - *See the chart for the number of Stewart, Ionescu 20+ points games in* each year of their partnership.
- So far in 2025, Breanna Stewart and Sabrina Ionescu have each recorded nine 20-point games. The 0 high-scoring duo each tallied 16 such games during the 2024 regular season en route to a WNBA championship - and they're on pace to match or surpass that mark this year.
 - See the table RANK PLAYER # RANK PLAYER for New York's 3rd Tina Charles 1 st 93 Sabrina Ionescu 57 all-time 2nd 4th 71 Cappie Pondexter **Breanna Stewart** 51 leaderboard
 - for 20-point games.
- Ionescu and Stewart have each recorded two 20-point halves this season, combining for four such 0 performances. Only one other team has reached that mark with only two players: Minnesota, with Napheesa Collier doing so three times and Courtney Williams once.



Career Milestones

- Sabrina Ionescu scored her first 31 points of the 2025 season by 5/24 against Indiana, surpassing Becky Hammon to become the Liberty's fourth all-time leading scorer. Similarly, on 6/5 against Washington, Breanna Stewart passed Tari Phillips to move into the No. 8 spot on New York's alltime scoring list after surpassing 131 points on the season.
 - See the chart for a look at where Ionescu and Stewart currently rank in career points in Liberty history.
 RANK PLAYER PTS RANK PLAYER
- Natasha Cloud's first assist on 7/13 vs. Atlanta lifted her career total past Candace Parker (1,634). She shares the No. 8 spot on the WNBA's all-time assist leaderboard with Soattle's Skylar Diggins with 1

				•	
RANK	PLAYER	PTS	RANK	PLAYER	PTS
1st	Tina Charles	3,739	6th	Crystal Robinson	2,301
2nd	Vickie Johnson	3,248	7th	Shameka Christon	2,295
3rd	Cappie Pondexter	2,970	8th	Breanna Stewart	2,086
4th	Sabrina Ionescu	2,695	9th	Tari Phillips	1,826
5th	Becky Hammon	2,367	10th	Essence Carson	1,790

with Seattle's Skylar Diggins with 1,638 career dimes.

- With her first field goal attempt on July 6 vs. the Seattle Storm, Natasha Cloud hit her 300th career 3-pointer. She is only the 67th player in WNBA history to reach this milestone.
- Jonquel Jones ascended to No. 20 on the WNBA's all-time leader in rebounds. After nine appearances in 2025, her career count totals 2,405 rebounds. With 40 more boards, she'll pass Yolanda Griffin for the No. 19 ranking. Jones is currently 21st on the WNBA's leaderboard for all-time offensive rebounds (707). With three more offensive boards, she'll leap over Tammy Sutton-Browne, Michelle Snow (tied at 19th with 708) and Lauren Jackson (18th with 709) for the No. 18 spot.
- With her 34-point performance in the 6/14 contest against Indiana, **Ionescu** reached the 2,500 milestone in 153 games. This makes her the third fastest Liberty player to achieve this feat, after Cappie Pondexter (130) and Tina Charles (133).
- This season, Breanna Stewart has reached 5,809 career points. She achieved the 5,500 point milestone in 266 games, which ties Diana Taurasi for the league's record for fastest to this mark. Stewart is the league's 11th leading defensive rebounder with 2,023 in her career. She surpassed Diana Taurasi's total of 1,970.
- **Stewart** and **Jones** have climbed the ranks of the Liberty's all-time leaders in blocks. Stewart's 137 blocks as a Liberty player ranks fifth behind Elena Baranova (147), and Jones' 111 swats is the eighth-most and three shy of Janel McCarville (113).
- On 6/19 against the Phoenix Mercury, Breanna Stewart racked up 35 points for the first time this season. It marked the 12th 35-plus-point game of her regular-season career, tying her with Las Vegas' A'ja Wilson for second-most in WNBA history. The duo trails only Diana Taurasi, who holds the all-time record with 14 such games.
 - Seven of Stewart's 35-point outings have come since she joined the Liberty in 2023. She is the only player in franchise history to record multiple 35-point games.
- Stewart's 10 rebound performance on 6/25 against the Valkyries brought her Liberty rebound total to 776, moving her past Jonquel Jones (772) to seventh on New York's all-time leaderboard. With her first three field goals against Las Vegas on 7/8, she became the Liberty's ninth all-time leader with 707 field goal makes.
- Kennedy Burke had a career night against the Aces on 7/8 with a personal record of six steals and her first made triple bringing her career total to 100. Adding 10 points to the performance made Burke only the eighth player in Liberty history to log as many points and steals in the same game and the first to do so since Courtney Vandersloot's 9/3/2023 outing vs. Chicago.
- The7/13 contest against the Atlanta Dream gave Sandy Brondello her 94th win as the Liberty's head coach, surpassing Bill Laimbeer (93) for second-most of all-time Liberty coaches. She is now six victories away from 100 in her New York career and tying Richie Adubato for most regular season wins in franchise history.



Team Milestones

- The New York Liberty are off to the third-best start through 20 games in franchise's 29-year history (14-6). The Liberty are just the ninth team in WNBA history to begin a season 9-0.
 - See the chart for a look at the best starts to a season in WNBA history (left) and the longest single season winning streaks in team history (right). TEAMS SEASON

W-L

	13-0	Minnesota	2016	10	8/8-9/3/17
	11-0	Los Angeles	2016	10	7/27 - 8/19/10
	10-0	Minnesota	2012	9	5/17 - 6/10/25
	9-0	New York	2025	8	Three times
	9-0	Five instances			
in 2025,					
chise's hest	home reco	ord to start a s	season	W-L	SEASON

With a 6-0 start in Barclays Center

the New York Liberty tied the franchise's best home record to start a season.

- See the chart for the best home starts to a season in team history.
- Including the 2024 postseason, the Liberty won eight straight games at Barclays Center from Oct. 13, 2024, to June 17, 2025.
- 4-0 2013 New York defeated Connecticut, 100-52, on 6/1 at Barclays Center. This 48-4-0 2007 point win marked the largest margin of victory in Liberty history, surpassing a 43-point win (88-45) over Washington on August 13, 1998. It is also the second-largest win in league history, behind Minnesota's 111-52 victory over Indiana on August 18, 2017.

New York drilled 19 3-pointers on 5/22 at Chicago, setting a new single-game WNBA record, before matching that total on 6/1 against Connecticut.

• See the chart for the highest 3-point field goal percentage in a single game (min. 30 3FGA) all-time (**bold** = this season).

3FG %	3FG-3FGA	TEAM	DATE
.600	18-of-30	Seattle	8/12/20 vs. Atlanta
.594	19-of-32	New York	6/1/25 vs.
			Connecticut
.581	18-of-31	New York	7/6/22 at Las Vegas
.559	19-of-34	New York	5/22/25 at Chicago
.548	17-of-31	Washington	6/11/24 at Atlanta

In the 7/13 79-72 win over the Atlanta

Dream, New York completed the team's largest comeback of the season. After facing a 19-point deficit in the second quarter, the Liberty scored 48 points in the second half, matching the squad's second-highest 2025 scoring total in the last two quarters.



DATES

1998

1997

2025

STREAK

6-0

6-0

6-0



CHAMPIONSHIP DNA

Following their first-ever championship, the New York Liberty's 2025 roster will return players who accounted for 73.2% of the team's total minutes during the playoff run.

The two most frequently used lineups in that championship push posted plus-minus ratings of +3.9 and +9.0, respectively, and have returned all but one player for the start of the new season.

The Liberty also maintained a dominant home-court presence throughout the postseason, finishing with a 6–1 record at Barclays Center.

THE HOTTEST TICKET IN TOWN

The New York Liberty's rise to the top of the WNBA has been matched by a surge in fan support at Barclays Center. From 2023 to 2024, home game attendance increased by more than 63%, with the 2024 season averaging over 12,500 fans per game - one of the highest marks in the league.

That momentum carried into the postseason, where the Liberty earned the distinction of playing back-to-back WNBA Finals series at Barclays Center. In the 2023 Finals against the Las Vegas Aces, games in Brooklyn drew an average of 16,997 fans. The following year, as the Liberty battled the Minnesota Lynx en route to their first championship, that number climbed even higher - an average of 17,956 fans packed the arena for the 2024 Finals.

The crescendo came on October 20, 2024, when a franchise-record crowd of 18,090 filled Barclays Center to witness history. In a thrilling Game 5, the Liberty clinched their first-ever WNBA Championship, capping off a season defined by excellence on the court and unprecedented support in the stands.

THE WIZARD'S RETURN

While **Marine Johannès'** creative passing often defies measurement, her shooting ability is welldocumented. Her career 3-point percentage of 38.8% ranks ninth among active WNBA players with at least 50 made threes.

Johannès was a strong contender for the 2023 Sixth Player of the Year award, making impactful contributions off the bench and as a starter. In games she started, she averaged 10.6 points, including a team-high 18-point performance against the Atlanta Dream.

In 2024, national team duties called Johannès back to France, where she helped lead her country to a silver medal in the Olympic Games. She scored 24 points in a key win over Germany, propelling France into the final matchup against Team USA.



CLOUDY DAYS ARE HERE

The recent WNBA offseason brought a flurry of roster moves, including the high-profile addition of **Natasha Cloud** to the New York Liberty.

In 26 of her 38 starts last season, Cloud recorded at least 10 assists—eight of those performances resulting in double-doubles.

Her 2024 campaign was filled with standout achievements, including a career-high 31-point game. She finished the season ranked in the top four in assists, top 10 in minutes played, and earned a spot on the WNBA All-Defensive Second Team.

IZZY SZN

The Liberty continued to bolster their roster in the offseason with the addition of forward **Isabelle Harrison**, who is coming off a career-best defensive season with the Chicago Sky.

Harrison posted a defensive rating of 104.8 while averaging 16.3 minutes per game. She also recorded her best assist-to-turnover ratio in six years (0.69). One of her standout performances came at Barclays Center, where she grabbed a career-high 11 defensive rebounds against the Liberty.

BEK IS BACK

Acquired by the New York Liberty in 2024, **Rebekah Gardner** is set to make her debut in seafoam this season.

Gardner made an immediate impact in her 2022 WNBA debut, earning All-Rookie Team honors and finishing with a top-eight field goal percentage of 54.2%. During her two seasons with the Chicago Sky, she posted offensive ratings of 101.4 in 2022 and 94.2 in 2023.

SABRINA/STEWART SCORING SPREE

During the Liberty's championship season, **Sabrina Ionescu** and **Breanna Stewart** continued their ascent in the franchise's all-time scoring ranks, with both now firmly established in the top ten.

Following her stellar 2024 campaign, Stewart now leads the Liberty all-time in career scoring average at 21.3 points per game. She scored 20 or more points in 16 of her 38 regular-season appearances. Ionescu, meanwhile, rounds out the top five in franchise history with a career scoring average of 16.6 points per game.

Sixteen proved to be a shared milestone, as Ionescu also recorded 16 games with 20+ points. Her 2024 season ranks among the top three single-season three-point shooting performances in WNBA history—surpassed only by Diana Taurasi in 2006 and her own record-setting total in 2023.



BLOCK PARTY IN BROOKLYN

2024 Finals MVP **Jonquel Jones** and **Breanna Stewart** formed a dominant defensive duo, both ranking in the top six in total blocks across the league—Jones with 50 and Stewart with 48. Each averaged 1.3 blocks per game, earning spots on the Liberty's all-time playoff blocks leaderboard with 7 and 19, respectively.

Jones led the team in total blocks and finished among the league's top four in the category, showcasing her elite rim protection throughout the season.

Stewart, meanwhile, set franchise records for blocks in both a regular-season game (6) and a playoff game (4), the latter coming in Game 3 of the 2024 WNBA Finals.

PHENOMENAL FIEBICH

Leonie Fiebich enters the 2025 WNBA season fresh off a championship run with Valencia Basket Club in Spain's LF Endesa.

Her rookie campaign with the New York Liberty was equally impressive. Fiebich earned a spot on the 2024 WNBA All-Rookie Team and played a key role in the Liberty's title-winning season. She finished second in voting for the 2024 Sixth Player of the Year Award—the highest placement by a rookie since 2009.

Among the 26 first-year players in 2024, only five appeared in all 40 regular-season games. Fiebich was one of them, and she led that group in scoring efficiency, topping the charts in field goal percentage (47.8%), effective field goal percentage (62.4%), and true shooting percentage (62.4%).

Her 3-point shooting was historic. Fiebich's 43.3% from beyond the arc and her +279 single-season plus/minus both rank second all-time among WNBA rookies. Her career 3-point percentage of 44.1% leads all active players with at least 50 made threes.

Fiebich's postseason performance further cemented her place in the record books. She scored 128 points during her first playoff run—the second-most ever by a WNBA rookie. Over 11 games, she knocked down 25 three-pointers, becoming the third-fastest player in league history to reach that mark in the postseason. In Game 1 of the WNBA Finals, she hit five threes, becoming the first rookie to do so in a Finals game.



CURRENT & UPCOMING OPPONENT - INDIANA FEVER

Top Scorer (IND)

2025-26 REGULAR SEASON	PPG	OPP. PPG	FG%	3FG%	FT%	RPG	APG	SPG	то	BPG	A DIANT
Fever	84.5	79.5	.460	.338	.755	34.0	20.3	7.24	14.1	3.14	Steves
Liberty	86.3	79.3	.445	.346	.822	34.9	21.2	8.80	13.5	4.65	

2025-26 REGULAR SEASON INDIVIDUAL BESTS	2025-26 REGULAR SEASON FEVER BESTS	2025-26 REGULAR SEASON TEAM
Points 34 Sabrina Ionescu @ IND 6/14/25	Points 32 Caitlin Clark @ IND 6/14/25	Biggest Win 2 @ IND 5/24/25
Rebounds 12 Jonquel Jones @ IND 5/24/25	Rebounds 13 Aliyah Boston @ IND 5/24/25	Biggest Loss 14 @ IND 6/14/25
Assists 6 Natasha Cloud @ IND 5/24/25	Assists 10 Caitlin Clark @ IND 5/24/25	
ALL-TIME SERIES FACTS	NEW YORK VS INDIANA	
Longest Win Streak	9 wins, 06/01/22-06/02/24	
Biggest Win	36 points: 104-68, 06/02/24	4
Biggest Loss	33 points: 44-77, 08/08/06	
Most Points Scored	104 points, 104-68, 06/02/2	24
Most Points Allowed	98 points, 77-98 @ IND, 09	9/01/16
Top Scorer (NYL)	Breanna Stewart: 45 pts, 9	0-73, 05/21/23

2025-26 R	EGULAR SEASON	VS. FEVER	2024-25 R	EGULAR SEASON	VS. FEVER	SERIES	HISTORY VS	6. FEVER		
DATE	SITE	TIME/RESULT	DATE	SITE	RESULT		ALL-TIME	STREAKS	LAST WIN	LAST LOSS
5/24/25	Indiana	W, 90-88	5/16/24	Indiana	W, 102-66	Overall	42-51	Lost 1	5/24/25	6/14/25
6/14/25	Indiana	L, 88-102	5/18/24	New York	W, 91-80	Home	24-21	Won 5	6/2/24	5/13/22
7/16/25	New York	7:30 pm	6/2/24	New York	W, 104-68	Road	18-28	Lost 1	5/24/25	6/14/25
7/22/25	New York	8:00 pm	7/6/24	Indiana	L, 78-83					

Erica Wheeler: 33 pts @ NYL, 81-76, 08/08/17

CONNECTIONS

Kennedy Burke spent the first two seasons of her WNBA career (2019-20) with the Indiana Fever, whose roster included guard Kelsey Mitchell. Isabelle Harrison and Indiana forward-center Brianna Turner shared the court for the Chicago Sky in 2024. Indiana forward Natasha Howard played for the New York Liberty in 2021 and 2022. Fever guard Sydney Colson suited up for the New York Liberty in the 2011 season.

MOST RECENT MATCHUP

		FEVE	R 83, LI	BERTY	78 – JU	ILY 6, 202	24 – GA	INBRID	GE FIEL	DHOUS	e – Ind	ANAPO	LIS, IN -	- GAME	#21 (17	-4, 7-3 A	WAY)		
TEAM	1	2	3	4	ОТ	FINAL	FG	FGA	FG%	3FG%	FT%	OR	DR	TR	А	PF	ST	то	BS
NYL	18	20	24	16	-	78	29	71	.408	.238	.625	8	23	31	20	11	7	10	1
IND	24	15	16	28	-	83	32	67	.478	.292	.857	7	34	41	20	15	6	15	2
TEAM		HIGH PT						HIGH A	ST	TEAN		HIGH P	TS		HIGH RE	В		HIGH AS	Т
NYL	0							B. Stewa	rt: 6	IND		C. Clark:	19		C. Clark:	12		C. Clark: 1	13





		LI	BERTY	79, DRE	EAM 72	– JULY 1	3, 2025	5 – BARC	CLAYS	CENTER	– BRO	OKLYN,	NY – GA	AME #20	(14-6, 9	-2 HOM	E)		
TEAM	1	2	3	4	ОТ	FINAL	FG	FGA	FG%	3FG%	FT%	OR	DR	TR	Α	PF	ST	TO	BS
ATL	26	16	11	19	-	72	24	64	.375	.280	.607	10	37	47	18	12	3	16	8
NYL	13	18	24	24	-	79	30	78	.385	.321	.909	8	28	36	24	18	8	6	6
TEAM		HIGH PT	S		HIGH R	EB		HIGH A	\ST	TEAN	1	HIGH P	TS	ŀ	HIGH RE	В	ŀ	HIGH AS	Т
NYL	L.	Fiebich:	21	E	8. Stewa	rt: 10		S. lones	cu: 5	ATL		A. Gray:	: 16	В	. Griner:	10	J.	Canada	: 6

1Q: After starting the game with an evenly matched game, Atlanta went on a 16-2 run for the last five minutes...NYL: four FGM, seven rebounds; ATL: nine FGM, 12 rebounds.
 2Q: Atlanta continued their lead, building up as much as a 19-point advantage. New York scored 18 points against Atlanta's 16 but closed the half with an 11-point deficit...NYL: 10 rebounds, two steals; ATL: 13 rebounds, zero steals.

3Q: New York only allowed 11 points as they launched their comeback. With 5:45 remaining, the Liberty went on a 15-4 run to take their first lead since the first quarter...Leonie Fiebich: 3-3 FG, 2-2 3FG; ATL: 3-13 FG, 2-7 3FG.

4Q: The Liberty never looked back, leading by as many as 10 points, before closing out a seven-point win...NYL: four steals; ATL: one steal.

Game: New York had the largest comeback victory of their season, overcoming a 19-point deficit. Leonie Fiebich set a career-high in points (21) and FGM (eight). Natasha Cloud is the WNBA's eighth all-time assists leader (1,638). Nyara Sabally's four blocks set her career high. Breanna Stewart recorded her 94th career double-double.

			LIBERT	Y 87, AC	ES 78 ·	– JULY 8	, 2025 -	- BARCL	AYS CE	INTER -	- BROOM	(LYN, N	Y – GAN	AE #19 (13-6, 8-2	2 HOME)		
TEAM	1	2	3	4	OT	FINAL	FG	FGA	FG%	3FG%	FT%	OR	DR	TR	Α	PF	ST	TO	BS
LVA	16	26	18	18	-	78	25	61	.410	.269	.875	7	25	32	13	22	2	16	7
NYL	19	21	22	25	-	87	30	70	.429	.259	.769	9	25	34	21	18	10	11	5
TEAM	ŀ	IIGH PT	S	HIG	H REB		HIGH	AST	TEA	М	HIGH P1	S		HIGH R	EB		HIC	GH AST	
NYI	S	lonescu:	28	I Fi	ebich [.])	S lone	scu: 8	1 1/	ι.	l Youna.	19	0.0	Grav/J Y	ouna: 7		C Grav	/.L Youn	ia. 3

1Q: A close first quarter featured two ties and three lead changes, with no one gaining more than a five-point advantage. New York closed 1Q with a 9-3 run to take a two-point lead...NYL: 8-19 FG; LVA: 6-21 FG.

2Q: New York held their lead through the first half of the quarter. In the remaining 4:51, Las Vegas went on a 12-7 run, taking a two-point lead going into halftime with a layup as time expired...NYL: four turnovers, three blocked shots; LVA: three turnovers, three blocked shots.

3Q: While Las Vegas stretched its lead to seven to start the second half, New York grabbed control with 3:57 remaining on the back of a Kennedy Burke layup. From that point, both teams scored six points, but NY entered the final period with a two-point lead...Kennedy Burke: four steals; LVA: zero steals.

4Q: Despite two Aces attempts at a comeback, New York had their best scoring performance of the night (25 points) and forced three more steals to maintain control. New York ended the game with a 15-6 run to take the win...Sabrina lonescu: 3-6 FG; LVA: 3-10 FG

Game: Kennedy Burke forced a career-high six steals. Leonie Fiebich matched her career-high with nine boards. Sabrina lonescu recorded her third consecutive 20-5-5 game.

		S	TORM 7	'9, LIBE	RTY 70	- JULY 6	i, 2025	- BARC	LAYS C	ENTER -	- BROO	KLYN, I	NY – GA	ME #18	(12-6, 7	-2 HOME)		
TEAM	1	2	3	4	ОТ	FINAL	FG	FGA	FG%	3FG%	FT%	OR	DR	TR	А	PF	ST	TO	BS
SEA	22	19	22	16	-	79	32	71	.451	.294	.714	8	27	35	21	14	11	11	6
NYL	18	26	6	20	-	70	24	68	.353	.375	.813	11	25	36	17	12	7	17	5
TEAM		HIGH PT	S		IIGH RI	ΞB	ŀ	HIGH AS	Т	TEAM	ŀ	IIGH PT	S		HIGH RI	EB		HIGH AS	ST
NYL	S.	lonescu	: 22	S.	lonesc	u: 9	S.	lonescu	: 6	SEA	G. '	Williams	: 16	D	. Malong	ja: 8	S	. Diggins	s: 6

1Q: New York held a lead from the 8:29 mark until 3:26 remained in the quarter. Seattle went on a 7-2 run to close the quarter with a four-point advantage...NYL: 7-18 FG; SEA: 10-19 FG

2Q: In a quarter with seven lead changes, the Liberty broke the final tie by scoring nine points (3-3 3FG, 3-3 FT) to the Storm's six (2-6 FG, 2-2 FT)...NYL: 5-for-5 3FG; SEA: 1-7 3FG.

3Q: A poor shooting performance from New York contributed to Seattle taking the lead and building up a 13-point lead heading into the fourth quarter...NYL: 2-19 FG; SEA: 9-19 FG.

4Q: New York outscored Seattle 20-16, but were unable to overcome the Storm's lead...Nyara Sabally: 2-5 FG, 2-4 FT for six points.

Game: Natasha Cloud's first made shot from deep brought her career 3-point total to 300. Rebekah Gardner forced two steals, matching her season high, while adding eight points in 11 minutes off the bench. With three blocks, Breanna Stewart matched her season-high and brought her WNBA career total to 404 and her Liberty career total to 134.

		L	BERTY	89, SPA	ARKS 79) – JULY	3, 2025	5 – BARC	CLAYS (CENTER	– BROC	OKLYN,	NY – GA	ME #17	7 (12-5, 7	7-1 HOM	E)		
TEAM	1	2	3	4	OT	FINAL	FG	FGA	FG%	3FG%	FT%	OR	DR	TR	Α	PF	ST	TO	BS
LAS	20	21	18	20	-	79	27	56	.482	.263	.769	4	28	32	22	16	8	18	6
NYL	21	16	32	20	-	89	30	70	.429	.400	.895	9	23	32	21	18	10	14	5
TEAM		HIGH PTS HIGH REB						HIGH A	ST	TEAM		HIGH P	TS		HIGH R	EB		HIGH A	ST
NYL	N	I. Cloud:	23	В	. Stewar	rt: 14		N. Cloud	1:7	LAS	D	. Hamby	/: 25		D. Ham	oy: 9		K. Plum	: 8

1Q: Los Angeles began the game with a 6-3 run. When New York got on the board, they chipped away at LA's lead, never allowing the Sparks to get more than three points ahead. NY tied the game twice before closing the quarter up by two on the back of two Marine Johannès free throws...NYL: 3-10 3FG; LAS: 0-5 3FG. 2Q: A closely matched quarter saw NY go 6-for-18 from the field to LA's 6-for-10. Los Angeles was able to build a six-point lead at one point, but New York tied the game three

times. The Sparks broke the last tie with a three and two free throws to end the half with a four-point advantage...NYL: eight rebounds, two blocks; LAS: seven rebounds, two blocks.

3Q: Despite allowing an 8-3 LA run to open the quarter, NY shot 11-15 from the floor, 5-6 from three and 3-3 from the line to match their season-high 32 points in a quarter. New York closed out the third by breaking a tie with a 14-9 run to head into the fourth quarter with a 10-point lead...Natasha Cloud: 11 points, 4-6 FG, 1-2 3FG, 2-2 FT. 4Q: New York dominated the fourth quarter, extending the lead to as many as 16 points. Despite Los Angeles matching the Liberty's 20-point output, they were unable to their deficit...Sabrina lonescu: 2-3 FG, 3-3 FT for seven points.

Game: Kennedy Burke set a new season-high with three blocks and tied her career-high with four made three-pointers. Sandy Brondello tied Bill Laimbeer for the secondmost coaching wins in franchise regular season history with 92 total. Sabrina lonescu passed Ring of Honor Member Sue Wicks for 14th in franchise history with 159 steals.

LIBERTY PLAYER TOTALS, SINGLE-GAME HIGHS



PLAYER	GP-GS	MIN	MPG	FG-ATT	FG%	3FG-ATT	3FG%	FT-FTA	FT%	OFF	DEF	TOT/AVG	AST	APG	PF-D	STL	SPG	TO	BLK	BPG	PTS	AVG
Stewart, B.	20-20	655	32.8	133-286	.465	13-62	.210	111-136	.816	20	113	133/6.7	75	3.8	39-111	28	1.40	43	26	1.30	390	19.5
lonescu, S.	19-19	595	31.3	113-297	.380	47-152	.309	85-91	.934	14	71	85/4.5	101	5.3	27-72	30	1.58	50	7	0.37	358	18.8
Burke, K.	20-6	458	22.9	63-126	.500	35-73	.479	22-30	.733	14	36	50/2.5	25	1.3	29-26	25	1.25	21	13	0.65	183	9.2
Cloud, N.	19-19	542	28.5	64-155	.413	22-71	.310	33-35	.943	8	60	68/3.6	116	6.1	58-31	27	1.42	36	6	0.32	183	9.6
Johannès, M.	20-1	366	18.3	48-112	.429	31-88	.352	6-7	.857	9	37	46/2.3	27	1.4	23-7	14	0.70	28	4	0.20	133	6.7
Jones, J.	9-9	206	22.9	38-80	.475	14-32	.438	19-29	.655	17	69	86/9.6	21	2.3	19-31	5	0.56	15	10	1.11	109	12.1
Fiebich, L.	13-13	347	26.7	38-68	.559	21-42	.500	11-14	.786	10	45	55/4.2	14	1.1	33-13	11	0.85	17	8	0.62	108	8.3
Sabally, N.	14-9	270	19.3	34-70	.486	1-7	.143	17-25	.680	25	45	70/5.0	10	0.7	34-23	9	0.64	13	13	0.93	86	6.1
Gardner, R.	20-4	270	13.5	31-64	.484	9-23	.391	12-14	.857	14	24	38/1.9	11	0.6	36-13	9	0.45	8	5	0.25	83	4.2
Harrison, I.	18-0	165	9.2	27-56	.482	1-6	.167	8-13	.615	15	36	51/2.8	13	0.7	22-10	8	0.44	9	0	0.00	63	3.5
Sherrod, J.	15-0	96	6.4	6-20	.300	3-11	.273	7-9	.778	2	9	11/0.7	10	0.7	17-12	10	0.67	10	0	0.00	22	1.5
Davis, M.	9-0	31	3.4	1-4	.250	0-3	.000	6-7	.857	1	4	5/0.6	1	0.1	2-4	0	0.00	3	1	0.11	8	0.9
LIBERTY	20	3,995	199.8	596-1,338	3.445	197-570	.346	337-410	.822	149	549	698/34.9	424	21.2	339-353	176	8.80	253	93	4.65	1,726	86.3
OPPONENTS	20	3,995	199.8	580 -1 ,401	.414	173-533	.325	253-346	.731	197	533	730/36.5	402	20.1	353-339	136	6.80	287	70	3.50	1,586	79.3
PLAYER		MIN	FG	ATT	FG%	3FG	ATT	3FG%	FT	FTA	F	T% OF	F	DEF	TOT A	ST	PF	FD	STL	TO	BLK	PTS
Davis, M.		8 (2)	1	1 (4)	1.000		1 (3)		2 (2)	2 (3)	1.00	00 (3) 1		2	2 (2)	1 '	1 (2)	1 (4)		2	1	3
Sherrod, J.		18	2 (2)	5	1.000	1 (3)	3 (2)	1.000	3	3 (2)	1.00	00 (3) 1 (2	2)	3	3 3	3 3	3 (2)	4	3	2 (3)		8
Gardner, R.		34	5	10	1.000 (2)	2 (2)	5	1.000 (3)	4	4	1.00	00 (4) 3		4	5 4	4	5	2 (5)	2 (2)	1 (8)	1 (5)	12
Sabally, N.		31	6	12	1.000	1	3	.500	4	7	1.00	00 (5) 4 (2	2) 7	' (2)	9 (3)	2	5	5	4	3 (2)	4	16
Cloud, N.		35	8 (2)	17	1.000	4	7	1.000	6	6 (2)	1.00	00 (9) 2	6	6 (2)	7 10	(2) 5	5 (2)	4 (2)	5	6	2 (2)	23
Fiebich, L.		33	8	11	.889	4	6	.800	2 (3)	2 (6)	1.00	00 (5) 3	8	8 (2)	9 (2)	4 4	4 (2)	2 (3)	3	5	3 (2)	21
Ionescu, S.		38	12	23	.667	6	15	.667	9 (2)	10	1.00	0 (14) 3	7	' (2)	9 8	3	4	7	4	7	2 (2)	34 (2)
Harrison, I.		21	5	8	.667 (4)	1	1 (6)	1.000	3	4	1.(000 3 (2	2) 5	5 (2)	6 (3) 2	(3)	5	3	3	2 (4)		10
Burke, K.		32	6 (2)	14	.833	4 (4)	9	1.000 (4)	4	4 (3)	1.00	00 (6) 4		6	7	4	5	4	6	4	3	20
Johannès, M.		36	7	13	.750	6	11	.667 (3)	3	3	1.00	00 (2) 2 (2	2)	5	6 (6	3	2	4	4 (2)	1 (4)	18
Stewart, B.		38	11	19 (2)	.800	3	6	.750	15	19	1.00	00 (7) 4	1	0 (2)	14 7	(2)	4 (2)	16	3 (5)	6	3 (2)	35
Jones, J.		36	9	15	1.000	3 (2)	6	.750 (2)	6	7	1.(000 4 (3)	15	18 6	6 4	4 (2)	6	2	3 (3)	4	26
	LIBERTY	200 (20)	37	78	.623	19 (2)	38	.594	25	32	.9	41 13	3 3	7 (2)	50 3	0	23	25	14	20	9	100
	OPPONENTS	200 (20)	41	82 (2)	.529	18	39	.486	22	28	1.	000 15	(3)	37	58 3	0	25	23	13	23	8	106

QUARTER & HALF SCORING BREAKDOWN



				NYL	OPP		NYL	OPP		NYL	OPP		NYL	OPP	
DATE	OPPONENT	OVERALL REC	W/L	1ST	1ST	Point Diff.	2ND	2ND	Point Diff.	3RD	3RD	POINT DIFF.	4TH	4TH	POINT DIFF.
5/17	Las Vegas	1-0	W	19	20	-1	28	13	15	16	25	-9	29	20	9
5/22	at Chicago	2-0	W	28	23	5	25	9	16	22	22	0	24	20	4
5/24	at Indiana	3-0	W	30	29	1	25	17	8	13	30	-17	22	12	10
5/27	Golden State	4-0	W	27	10	17	21	19	2	19	22	-3	28	16	12
5/29	Golden State	5-0	W	20	18	2	17	19	-2	20	19	1	25	21	4
5/30	at Washington	6-0	W	27	17	10	17	15	2	22	16	6	19	15	4
6/1	Connecticut	7-0	W	31	13	18	29	15	14	30	8	22	10	16	-6
6/5	at Washington	8-0	W	17	22	-5	32	12	20	24	23	1	13	21	-8
6/10	Chicago	9-0	W	26	15	11	26	17	9	18	10	8	15	24	-9
6/14	at Indiana	9-1	L	26	24	2	24	29	-5	21	27	-6	17	22	-5
6/17	Atlanta	10-1	Ŵ	24	20	4	16	23	-7	20	25	-5	26	13	13
6/19	Phoenix	10-2	L	17	15	2	21	26	-5	27	23	4	16	25	-9
6/22	at Seattle	10-3	Ē	22	22	0	20	21	-1	19	25	-6	18	21	-3
6/25	at Golden	11-3	W	29	32	-3	17	11	6	18	18	0	17	17	0
6/27	State at Phoenix	11-4	L	19	28	-9	24	33	-9	27	27	0	21	18	3
6/29	at Atlanta	11-4	L	19	29	-10	15	18	-3	19	16	3	28	27	1
7/3	Los Angeles	12-5		21	20	1	16	21	-5	32	18	14	20	20	0
7/6	Seattle	12-5	L	18	20	-4	26	19	7	6	22	-16	20	16	4
7/8	Las Vegas	13-6	Ŵ	10	16	3	20	26	-5	22	18	4	25	18	7
7/13	Atlanta	14-6	W	13	26	-13	18	16	-5	22	11	13	23	19	5
7/16	Indiana					-15					-				-
7/22	Indiana										-			-	-
7/25	Phoenix														-
7/26	Los Angeles														-
7/28	at Dallas			-							-			-	-
7/30	at Minnesota													-	-
8/1	at Connecticut			-						-				-	-
8/3	at Connecticut													-	-
8/5	Dallas										-			-	
8/8	at Dallas													-	-
8/10	Minnesota			-			-							-	-
8/12	at Los			-										-	-
0/12	Angeles			-			-				-			-	-
8/13	at Las Vegas														-
8/16	at Minnesota						-				-			-	-
8/19	Minnesota														
8/21	Chicago						-							-	-
8/23	at Atlanta														
8/25	Connecticut														
8/28	Washington														
8/30	at Phoenix														
9/2	at Golden						-							-	-
9/5	State at Seattle													-	-
9/9	Washington													-	-
9/9	at Chicago														-
3/11	2025-26	14-6		452	421	31	438	379	59	419	405	14	417	381	36
	TOTALS AVG/GAME			22.6	21.1	1.6	21.9	19.0	3.0	21.0	20.3	0.7	20.9	19.1	1.8
	ATO/GAML			22.0	21.1	1.0	21.5	13.0	3.0	21.0	20.5	0.1	20.5	13.1	1.0

DAR OPPONENT REC WIL HALF DEF. HALF DEF. LEAD LEAD TOTAL TO 517 Lis Vigas 10 W 53 32 21 46 42 4 31 3 99 523 at Chago 20 W 53 32 21 46 42 4 31 3 99 524 at Chago 20 W 53 44 70 83 4 20 90 44 80 5 6 4 82 90 44 82 90 44 70 80 80 70 90 90 90 90 90 90 80 33 33 34 11 34 9 85 90 90 90 90 90 90 90 90 90 90 90 90 90 90 90 90 90 90 90	NYL	OPP		NYL	OPP		NYL	OPP	NYL	OPP				
BY7 La Vigas 10 W 47 33 14 45 45 0 17 2 82 522 at Chago 20 W 53 32 21 46 42 4 31 3 99 524 at Indiana 30 W 55 42 7 15 12 80 527 Goden State 40 W 48 92 19 47 38 9 33 0 85 503 at Weshington 60 W 44 32 12 41 31 10 22 2 85 610 Goden State 70 W 60 23 10 23 44 16 13 40 16 86 8 5 17 86 9 5 10 10 11 16 88 6 17 86 9 5 10 10 10	D.475	OPPONENT			1ST	1ST	POINT	2ND	2ND	POINT	BIGGEST	BIGGEST	70741	TOTAL.
$ \begin{array}{c c c c c c c c c c c c c c c c c c c $														78
$ \begin{array}{c c c c c c c c c c c c c c c c c c c $														74
														74
529 Odden State 5-0 W 37 7 0 45 40 5 6 4 82 530 att Washington 6-0 W 44 31 10 22 2 85 61 Conception 7-0 W 60 28 32 40 24 16 57 0 100 65 att Washington 8-0 W 42 32 20 33 34 -1 34 0 85 671 Attenta 10-1 W 40 43 -3 45 38 8 5 17 86 671 Attenta 10-1 W 40 43 -1 57 46 -9 5 10 79 14 672 at Statt 1.4 4 45 3 2 9 91 17 16 16 8 10 79 10 79 <td< td=""><td></td><td></td><td></td><td></td><td></td><td></td><td></td><td></td><td></td><td></td><td></td><td></td><td></td><td></td></td<>														
503 at Washington 6-0 W 44 32 12 41 31 10 22 2 85 661 Connecticat 7-0 W 60 28 32 40 24 16 57 0 100 665 at Washington 8-0 W 49 34 15 37 44 -7 16 6 86 6110 Chago 9-0 W 62 32 20 33 34 -1 34 40 0 85 6 10 86 6 11 11 16 88 5 17 86 6 6 10 79 12 14 33 46 33 34 34 48 -5 6 10 79 14 14 14 14 14 14 14 14 14 14 14 14 14 14 14 14 14 15 14 14 14 14 14 14 14 14 14 14			4-0											67
														77
65 at Weshington 8.0 W 49 34 15 37 44 -7 16 6 86 6/10 Orbitago 9.0 W 52 32 20 33 34 -1 34 0 85 6/14 at Indera 9-1 L 50 53 -3 38 49 -11 11 16 86 7 6/17 Ahana 10-1 W 40 43 -3 46 38 8 5 17 86 6/22 at Seatle 10-3 L 42 43 -1 37 46 -9 5 10 79 6/23 at Goten 11.3 W 46 43 3 35 5 0 6 8 81 6/27 at Abrita 11.4 L 43 41 -1 20 81 120 81 11 20 81														63
6/10 Cheago 9.0 W 52 32 20 33 34 -1 34 0 85 6/14 Athdana 10-1 W 40 43 -3 46 38 49 -11 111 16 88 5 6/17 Atlanta 10-1 W 40 43 -3 46 38 8 5 17 86 6/19 Phoenix 10-2 L 38 41 -3 44 48 -5 6 10 79 6/27 at Satific 11-3 W 46 43 -3 35 35 0 6 6 81 6/27 at Atlanta 11-5 L 43 47 -13 47 43 4 1 20 81 6/27 at Atlanta 11-4 L 43 41 -3 26 38 14 13 11 89 16 10 19 76 76 5 19 70 76 76														52
6/14 at Indexina 9-1 L 50 53 -33 38 49 -11 11 16 88 6/17 Atlanta 10-1 W 40 43 -3 46 38 8 5 17 86 6/19 Phoenix 10-2 L 38 41 -3 46 38 8 5 10 81 6/22 at Seattle 10-3 W 46 43 3 35 0 6 6 81 6/27 at Phoenix 11.4 L 43 61 18 48 45 3 2 19 91 7 6/27 at Marta 11.5 L 34 47 43 4 1 20 81 7 1 8 6 11 10 19 7 7 7 7 7 7 7 7 7 7 7 <t< td=""><td></td><td></td><td></td><td></td><td></td><td></td><td></td><td></td><td></td><td></td><td></td><td></td><td></td><td>78</td></t<>														78
$ \begin{array}{c c c c c c c c c c c c c c c c c c c $														66
$ \begin{array}{c c c c c c c c c c c c c c c c c c c $				-										102
$ \begin{array}{c c c c c c c c c c c c c c c c c c c $														81
$ \begin{array}{c c c c c c c c c c c c c c c c c c c $				L										89
State				L										89
$ \begin{array}{ c c c c c c c c c c c c c c c c c c c$	6/25		11-3	W	46	43	3	35	35	0	6	6	81	78
$ \begin{array}{c c c c c c c c c c c c c c c c c c c $	6/27	at Phoenix	11-4	L	43	61	-18	48	45	3	2	19	91	106
$\begin{array}{c c c c c c c c c c c c c c c c c c c $	6/29										1			90
$\begin{array}{c c c c c c c c c c c c c c c c c c c $				W						14	13			79
78 Las Vegas 13.6 W 40 42 2 47 36 11 9 7 67 $7/13$ Atlanta 14.6 W 31 42 -11 48 30 18 10 19 79 $7/16$ Indiana -														79
7/13 Atlanta 14-6 W 31 42 -11 48 30 18 10 19 79 7/16 Indiana				w										78
7/16 Indiana -												19		72
7/22 Indiana -														-
7/25 Phoenix -								-						-
7/26 Los Angeles <td></td> <td></td> <td></td> <td></td> <td></td> <td></td> <td></td> <td>-</td> <td></td> <td></td> <td></td> <td></td> <td></td> <td>-</td>								-						-
7/28 at Dallas														-
7/30 at Minnesola -					-			-						-
8/1 at Connectiout </td <td></td> <td>-</td>														-
8/3 at Connecticut -								-						-
8/5 Dalas														-
8/8 at Dallas														-
8/10 Minnesola - <t< td=""><td></td><td></td><td></td><td></td><td></td><td></td><td></td><td>-</td><td></td><td></td><td></td><td></td><td></td><td></td></t<>								-						
8/12 at Los - <								-					-	-
Angles														-
8/13 at las Vegas <td>0/12</td> <td>Angeles</td> <td></td> <td></td> <td></td> <td></td> <td></td> <td>-</td> <td>-</td> <td>-</td> <td>-</td> <td>-</td> <td>-</td> <td>-</td>	0/12	Angeles						-	-	-	-	-	-	-
8/16 at Minnesola -	8/13							-	-	_	-	_	_	-
8/19 Minnesota - <t< td=""><td></td><td></td><td></td><td></td><td></td><td></td><td></td><td>-</td><td></td><td></td><td>-</td><td>_</td><td></td><td></td></t<>								-			-	_		
8/21 Chicago -								1						-
8/23 at Atlanta														-
8/25 Connectout														-
8/28 Washington														-
8/30 at Phoenix								-						-
		at Phoonix												-
				-										
State		State										-		
								-	-	-	-	-	-	-
									-				-	-
	9/11											-	-	-
TOTALS		2025-26 TOTALS	14-6		890	800	90	836	786			183		1,586
AVG/GAME 44.5 40.0 4.5 41.8 39.3 2.5 15.2 9.2 86.3 7		AVG/GAME			44.5	40.0	4.5	41.8	39.3	2.5	15.2	9.2	86.3	79.3

STARTING LINEUPS AND RECORDS

LIBERTY RECORD WHEN	OVERALL	HOME	ROAD
Outrebounding opponent	6-0	5-0	1-0
Outrebounded by opponent	8-6	4-2	4-4
Tied in Rebounding	0-0	0-0	0-0
neu in Rebounding	0-0	0-0	0-0
Shooting better than opponent	10-2	7-1	3-1
Shooting worse than opponent	4-4	2-1	2-3
Shooting same than opponent	0-0	0-0	0-0
choosing came than opponent			
More FTM than opponent	9-4	5-1	4-3
Less FTM than opponent	4-1	4-1	0-0
Same FTM than opponent	1-1	0-0	1-1
More 3FGM than opponent	9-3	6-2	3-1
Less 3FGM than opponent	2-2	2-0	0-2
Same 3FGM than opponent	3-1	1-0	2-1
More assists than opponent	8-0	6-0	2-0
Less assists than opponent	6-6	3-2	3-4
Same assists than opponent	0-0	0-0	0-0
More turnovers than opponent	1-3	0-2	1-1
Less turnovers than opponent	10-1	6-0	4-1
Same turnovers than opponent	3-2	3-0	0-2
Bench outscores opponent bench	8-3	5-1	3-2
Opponent bench outscores NYL	5-3	4-1	1-2
Bench scoring equal	1-0	0-0	1-0
Scoring less than 80 points	1-2	1-1	0-1
Scoring between 80-89 points	8-3	5-1	3-2
Scoring between 90-99 points	4-1	2-0	2-1
Scoring between 100-109	1-0	1-0	0-0
Scoring 110 or more points	0-0	0-0	0-0
Opponent scores less than 80	12-1	8-1	4-0
Opponent scores between 80-89	2-2	1-1	1-1
Opponent scores between 90-99	0-1	0-0	0-1
Opponent scores between 100-109	0-2	0-0	0-2
Opponent scores 110 or more	0-0	0-0	0-0

	POINTS			REB	AST	BLK	STL		
	10+	20+	30+	10+	10+	3+	3+	DD	TD
Kennedy Burke	10	1				1	3		
Natasha Cloud	7	3			2		3		
Marquesha Davis									
Leonie Fiebich	4	1				2	1		
Rebekah Gardner	3								
Isabelle Harrison	1						1		
Sabrina Ionescu	15	9	2				3		
Marine Johannès	6						2		
Jonquel Jones	7	1		6		1		6	
Nyara Sabally	2					1	1		
Jaylyn Sherrod							1		
Breanna Stewart	19	9	1	4		2	5	4	
NUMBER OF TIMES LEADING TEAM IN (I	NCLUDES TIE	S)							
	PT	S	REB	AS	Т	BLK	STL	I	MIN
Kennedy Burke	-	-	REB			3	5	l	
Kennedy Burke Natasha Cloud		-	REB 			3 3		I	vin 2
Natasha Cloud Marquesha Davis	-	-	 			3 3 1	5 6 	l	
Natasha Cloud	-	-	кев 2			3 3 1 2	5 6 2		
Natasha Cloud Marquesha Davis	-	-	 			3 3 1	5 6 2 1		
Natasha Cloud Marquesha Davis Leonie Fiebich	- 2 1 -	- 2 - -	 	 14 		3 3 1 2	5 6 2 1 2		 2
Natasha Cloud Marquesha Davis Leonie Fiebich Rebekah Gardner	-	- 2 - -	 			3 3 1 2 3 1 4	5 6 2 1 2 7		
Natasha Cloud Marquesha Davis Leonie Fiebich Rebekah Gardner Isabelle Harrison	- 2 1 -	- 2 - -	 2 	 14 		3 3 1 2 3 1	5 6 2 1 2		 2
Natasha Cloud Marquesha Davis Leonie Fiebich Rebekah Gardner Isabelle Harrison Sabrina Ionescu	- 2 1 -	- - - - -	 2 1	 14 		3 3 1 2 3 1 4	5 6 2 1 2 7		 2
Natasha Cloud Marquesha Davis Leonie Fiebich Rebekah Gardner Isabelle Harrison Sabrina Ionescu Marine Johannès		- - - - -	 2 1	 14 		3 3 1 2 3 1 4 3	5 6 2 1 2 7 3		 2 6
Natasha Cloud Marquesha Davis Leonie Fiebich Rebekah Gardner Isabelle Harrison Sabrina Ionescu Marine Johannès Jonquel Jones		- - - - -	 2 1 7	 14 		3 3 1 2 3 1 4 3 4	5 6 2 1 2 7 3 1		 2 6

STARTING LINEUPS

	_010						
LAST USED	GAME	FORWARD	FORWARD	CENTER	GUARD	GUARD	RECORD
6/5/25	at Mystics	Fiebich, L.	Stewart, B.	Jones, J.	lonescu, S.	Cloud, N.	7-0
6/14/25	at Fever	Burke, K.	Stewart, B.	Sabally, N.	lonescu, S.	Cloud, N.	0-1
6/17/25	vs. Dream	Stewart, B.	Sabally, N.	Jones, J.	lonescu, S.	Cloud, N.	1-0
6/19/25	vs. Mercury	Burke, K.	Stewart, B.	Jones, J.	lonescu, S.	Cloud, N.	0-1
6/22/25	at Storm	Gardner, R.	Stewart, B.	Sabally, N.	Johannès, M.	Cloud, N.	0-1
6/29/25	at Dream	Gardner, R.	Stewart, B.	Sabally, N.	lonescu, S.	Cloud, N.	1-2
7/6/25	vs. Storm	Fiebich, L.	Burke, K.	Stewart, B.	lonescu, S.	Cloud, N.	2-1
7/8/25	vs. Aces	Burke, K.	Stewart, B.	Sabally, N.	Fiebich, L.	lonescu, S.	1-0
7/13/25	vs. Dream	Fiebich, L.	Stewart, B.	Sabally, N.	lonescu, S.	Cloud, N.	2-0



SEASON RECORDS



TEAM RECORD				
	RECORD	HOME	ROAD	OT
OVERALL	14-6	9-2	5-4	
EASTERN	8-2	4-0	4-2	
WESTERN	6-4	5-2	1-2	

TEAM RECORD - BY TEAM

	RECORD	HOME	ROAD	ОТ
OVERALL	14-6	9-2	5-4	
ATLANTA	2-1	2-0	0-1	
CHICAGO	2-0	1-0	1-0	
CONNECTICUT	1-0	1-0		
GOLDEN STATE	3-0	2-0	1-0	
INDIANA	1-1		1-1	
LAS VEGAS	2-0	2-0		
LOS ANGELES	1-0	1-0		
PHOENIX	0-2	0-1	0-1	
SEATTLE	0-2	0-1	0-1	
WASHINGTON	2-0		2-0	

HEAD COACH: SANDY BRONDELLO								
	TENURE	WON	LOSS	PCT.				
OVERALL:		167	99	.628				
W/ CLUB:		94	42	.691				

AFTER 20 GAMES: W14, L6																									
MARGIN	1	2	3	4	5	6	7	8	9	10	11	12	13	14	15	16	17	18	19	20	21	22	23	24	25
Won By:		1	1		2		1	1	1	1				1					1			1			1
Lost By:								1	2	1				1	1										

MARGIN	26	27	28	29	30	31	32	33	34	35	36	37	38	39	40	41	42	43	44	45	46	47	48	49	50+
Won By:			1																				1		
Lost By:																									

AT START OF:	OVERALL	HOME	ROAD	FG%:	OVERALL	HOME	ROAD
2nd-Ahead:	10-2	7-1	3-1	-44%	8-3	5-2	3-1
-Behind:	4-3	2-1	2-2	45-49%	3-2	2-0	1-2
-Tied:	0-1	0-0	0-1	50-54%	1-1	1-0	0-1
3rd-Ahead:	9-1	4-1	5-0	55-59%	1-0	0-0	1-0
-Behind:	4-5	4-1	0-4	+60%	1-0	1-0	0-0
-Tied:	1-0	1-0	0-0				
4th-Ahead:	12-1	8-1	4-0				
-Behind:	2-5	1-1	1-4				
-Tied:	0-0	0-0	0-0				

		NEW YORK LIBERTY		OPPONENTS
Points	35	Breanna Stewart vs. PHO 06/19/2025	32	Caitlin Clark at IND 06/14/2025
Points in a Quarter	18	Breanna Stewart (3rd) vs. PHO 06/19/2025	14	Kate Martin (4th) at GSV 06/25/20
			14	Caitlin Clark (1st) at IND 06/14/20
Points in a Half	21	Breanna Stewart (2nd) vs. PHO 06/19/2025	25	Caitlin Clark (1st) at IND 06/14/20
Field Goals	12	Sabrina Ionescu vs. ATL 06/17/2025	12	Nneka Ogwumike at SEA 06/22/2
			12	Aliyah Boston at IND 05/24/2025
Field Goal Attempts	23	Sabrina Ionescu vs. LVA 07/08/2025	22	A'ja Wilson vs. LVA 05/17/2025
Field Goal Percentage	1.000	Nyara Sabally (4-4) vs. CHI 06/10/2025	1.000	Temi Fágbénlé (5-5) vs. GSV 05/
3-PT Field Goal	6	Sabrina Ionescu vs. GSV 05/29/2025	7	Satou Sabally at PHO 06/27/2025
	6	Marine Johannès vs. GSV 05/27/2025	7	Caitlin Clark at IND 06/14/2025
3-PT FG Attempts	15	Sabrina Ionescu vs. GSV 05/29/2025	14	Caitlin Clark at IND 06/14/2025
3-PT FG Percentage	1.000	Kennedy Burke (4-4) at WAS 06/05/2025	1.000	Michaela Onyenwere (2-2) vs. CH
· · · · · · · · · · · · · · · · · · ·	1.000	Kennedy Burke (4-4) at CHI 05/22/2025	1.000	Lexie Hull (2-2) at IND 05/24/202
			1.000	Dana Evans (2-2) vs. LVA 05/17/2
Free Throws	15	Breanna Stewart vs. GSV 05/29/2025	9	Allisha Gray vs. ATL 07/13/2025
			9	Kelsey Plum vs. LAS 07/03/2025
			9	Brittney Sykes at WAS 05/30/202
Free Throw Attempts	19	Breanna Stewart vs. GSV 05/29/2025	15	Allisha Gray vs. ATL 07/13/2025
Free Throw Percentage	1.000	Sabrina Ionescu (9-9) vs. PHO 06/19/2025	1.000	Jordin Canada (8-8) vs. ATL 07/1
			1.000	A'ja Wilson (8-8) vs. LVA 05/17/2
Offensive Rebounds	4	Breanna Stewart vs. LAS 07/03/2025	8	Angel Reese at CHI 05/22/2025
	4	Kennedy Burke at GSV 06/25/2025		-
	4	Jonquel Jones vs. ATL 06/17/2025		
	4	Nyara Sabally at IND 06/14/2025		
	4	Jonguel Jones vs. GSV 05/27/2025		
	4	Jonquel Jones at IND 05/24/2025		
	4	Nyara Sabally vs. LVA 05/17/2025		
Defensive Rebounds	15	Jonguel Jones at WAS 05/30/2025	14	A'ja Wilson vs. LVA 05/17/2025
Total Rebounds	18	Jonquel Jones at WAS 05/30/2025	16	A'ja Wilson vs. LVA 05/17/2025
Assists	10	Natasha Cloud vs. PHO 06/19/2025	15	Alyssa Thomas at PHO 06/27/202
	10	Natasha Cloud vs. GSV 05/27/2025		
Steals	6	Kennedy Burke vs. LVA 07/08/2025	4	Gabby Williams at SEA 06/22/202
			4	Kayla Thornton vs. GSV 05/27/20
Blocks	4	Nyara Sabally vs. ATL 07/13/2025	4	Azurá Stevens vs. LAS 07/03/202
	4	Jonquel Jones at CHI 05/22/2025		
Minutes	38:16	Sabrina Ionescu vs. ATL 06/17/2025	39:12	Rhyne Howard vs. ATL 06/17/202
Points in Paint	18	Breanna Stewart vs. LVA 05/17/2025	22	Aliyah Boston at IND 05/24/2025
Second Chance Points	7	Breanna Stewart vs. ATL 06/17/2025	8	Sami Whitcomb vs. PHO 06/19/2
	7	Breanna Stewart at IND 06/14/2025		
	7	Breanna Stewart vs. GSV 05/27/2025		
			0	

14

NEW YORK LIBERTY



LIBERTY HIGHS

100 vs. CON 06/01/2025
31 vs. CON 06/01/2025
32 at WAS 06/05/2025
60 vs. CON 06/01/2025
32 vs. LAS 07/03/2025
29 vs. LVA 05/17/2025
52 vs. LAS 07/03/2025

37 vs. GSV 05/27/2025 78 vs. ATL 07/13/2025 .623 vs. CON 06/01/2025

19 (2) vs. CON 06/01/2025 38 at WAS 05/30/2025 .594 vs. CON 06/01/2025

25 at IND 05/24/2025 32 at IND 05/24/2025 .941 at CHI 05/22/2025

13 at GSV 06/25/2025 37 (2) at WAS 05/30/2025 46 at WAS 05/30/2025

30 vs. GSV 05/27/2025 14 vs. GSV 05/27/2025 13 (20) vs. PHO 06/19/2025 23 at WAS 06/05/2025 20 at SEA 06/22/2025 9 at CHI 05/22/2025

56 vs. LVA 05/17/2025 16 (2) vs. LVA 07/08/2025 29 vs. CON 06/01/2025 57 vs. CON 06/01/2025 37 vs. GSV 05/27/2025 32 vs. GSV 05/27/2025

70 vs. SEA 07/06/2025 13 vs. ATL 07/13/2025 15 at ATL 06/29/2025 31 vs. ATL 07/13/2025 6 vs. SEA 07/06/2025 10 vs. CON 06/01/2025 26 vs. SEA 07/06/2025

LIBERTY LOWS

23 vs. GSV 05/29/2025 53 vs. CON 06/01/2025 353 vs. SEA 07/06/2025

4 vs. LVA 05/17/2025 18 at PHO 06/27/2025 .190 vs. LVA 05/17/2025

7 vs. GSV 05/27/2025 11 (2) vs. ATL 07/13/2025 .538 vs. GSV 05/27/2025

2 vs. CON 06/01/2025 23 vs. LAS 07/03/2025 28 at CHI 05/22/2025

15 at WAS 06/05/2025 5 at GSV 06/25/2025 13 (20) vs. PHO 06/19/2025 10 at PHO 06/27/2025 6 (2) vs. ATL 07/13/2025 0 at PHO 06/27/2025

18 vs. GSV 05/29/2025 0 (2) vs. CON 06/01/2025 6 (2) vs. ATL 07/13/2025 1 at ATL 06/29/2025 4 vs. ATL 06/17/2025 9 vs. LVA 05/17/2025

Points Points/1st Qtr. Points/2nd Qtr. Points/1st Half Points/3rd Qtr. Points/4th Qtr. Points/2nd Half

Sabrina Ionescu at IND 06/14/2025

CATEGORY

Field Goals **Field Goal Attempts** Field Goal Percentage

3-PT Field Goal 3-PT FG Attempts 3-PT FG Percentage

Free Throws Free Throw Attempts Free Throw Percentage

Offensive Rebounds **Defensive Rebounds** Total Rebounds

Assists Steals Team Fouls Personal Fouls Turnovers Blocks

Points in Paint Second Chance Points Fast Break Points Biggest Lead Bench Points Points Off Turnovers

106 at PHO 06/27/2025 32 at GSV 33 at PHO 61 at PHC 30 at IND 27 at ATL 49 at IND

OPPONENTS HIGHS

41 at PHC 82 (2) at S .529 at AT

18 at PHC 39 at PHC .486 at INI

22 vs. PH 28 vs AT 1.000 vs.

15 (3) vs. 37 vs. AT 47 vs. AT

30 at PHC 13 at SEA 14 (20) vs 25 at IND 23 at CHI 8 vs. ATL

62 at ATL 26 vs. PH 19 at IND 20 at ATL 41 at CHI 05/22/2025 22 at SEA 06/22/2025

4/2025 06/25/2025 06/14/2025 06/14/2025 A 06/22/2025 24/2025 17/2025 GSV 05/27/2025 6/27/2025 4/2025 4/2025 -2) vs. CHI 06/10/2025 5/24/2025 /A 05/17/2025 13/2025 /03/2025)5/30/2025 13/2025 ATL 07/13/2025 A 05/17/2025 22/2025

7/2025 06/27/2025 06/22/2025 05/27/2025 07/03/2025 06/17/2025

/24/2025

06/19/2025

Kayla Thornton vs. GSV 05/27/2025 7

OPPONENTS LOWS

52 vs. CON 06/01/2025

V 06/25/2025	10 vs. GSV 05/27/2025
O 06/27/2025	9 at CHI 05/22/2025
O 06/27/2025	28 vs. CON 06/01/2025
05/24/2025	8 vs. CON 06/01/2025
_ 06/29/2025	12 at IND 05/24/2025
06/14/2025	24 vs. CON 06/01/2025
0 06/27/2025	19 vs. CON 06/01/2025
SEA 06/22/2025	56 vs. LAS 07/03/2025
TL 06/29/2025	.284 at WAS 05/30/2025
0.00/07/0005	1 (0) LATE 00/00/0005
D 06/27/2025	4 (2) at ATL 06/29/2025
D 06/27/2025	16 at WAS 05/30/2025
ID 06/14/2025	.211 at ATL 06/29/2025
IO 06/19/2025	4 vs. CHI 06/10/2025
L 07/13/2025	7 (2) at PHO 06/27/2025
ATL 06/17/2025	.520 at CHI 05/22/2025
ATE 00/11/2023	.520 at GTT 05/22/2025
PHO 06/19/2025	4 vs. LAS 07/03/2025
L 07/13/2025	16 vs. CON 06/01/2025
L 07/13/2025	26 vs. CON 06/01/2025
O 06/27/2025	11 vs. CON 06/01/2025
A 06/22/2025	2 vs. LVA 07/08/2025
s. LVA 07/08/2025	14 (20) vs. LVA 07/08/2025
05/24/2025	11 vs. CHI 06/10/2025
05/22/2025	10 (5) vs. SEA 07/06/2025
. 07/13/2025	0 vs. CON 06/01/2025
_ 06/29/2025	14 vs. CON 06/01/2025
IO 06/19/2025	4 vs. LAS 07/03/2025
06/14/2025	0 at WAS 06/05/2025
_ 06/29/2025	0 (3) vs. CHI 06/10/2025
05/00/0005	



THE LAST TIME ...



BY LIBERTY	AN INDIVIDUAL	BY OPPONENT
38 PTS, Breanna Stewart: (NYL L, 79-88) vs. Minnesota, 09/15/24	Scored 30+ points	30 PTS, Layshia Clarendon: (NYL W, 96-89) vs. Los Angeles, 09/07/23
40 PTS, Breanna Stewart: (NYL W, 94-93) @ Dallas, 09/05/23	Scored 40+ points	53 PTS, Liz Cambage: (NYL L, 87-104) @ Dallas, 07/17/18
* Never Has Happened *	Scored 50+ points	53 PTS, Liz Cambage: (NYL L, 87-104) @ Dallas, 07/17/18
18 REB, Breanna Stewart: (NYL L, 79-88) vs. Minnesota, 09/15/24	Had 15+ Rebounds	16 REB, Angel Reese: (NYL W, 81-67) @ Chicago, 07/13/24
21 REB, Amanda Zahui B: (NYL L, 63-80) @ Las Vegas, 08/29/20	Had 20+ Rebounds	21 REB, Sylvia Fowles: (NYL W, 57-54) vs. Chicago, 07/11/10
16 AST, Sabrina Ionescu: (NYL W, 89-69) vs. Phoenix, 07/31/22	Had 15+ assists	16 AST, Courtney Vandersloot: (NYL W, 93-85) @ Chicago, 05/23/21
5 BLK, Jonquel Jones: (NYL W, 77-70) vs. Seattle, 09/05/24	Had 5+ Blocks	5 BLK, Shakira Austin: (NYL W, 85-80) @ Washington, 05/14/24
5 STL, Breanna Stewart: (NYL L, 93-99) @ Phoenix, 06/18/24	Had 5+ Steals	5 STL, DiJonai Carrington: (NYL W, 82-74) vs. Connecticut, 07/16/24
2 FGM, Breanna Stewart: (NYL L, 79-88) vs. Minnesota, 09/15/24	Made 10+ Field Goals	11 FGM, Skylar Diggins: (NYL W, 98-85) @ Seattle, 08/30/24
15 FGM, Breanna Stewart: (NYL W, 100-89) @ Indiana, 08/13/23	Made 15+ Field Goals	17 FGM, Liz Cambage: (NYL L, 87-104) @ Dallas, 07/17/18
7 3FGM, Sabrina Ionescu: (NYL L, 83-88) vs. Minnesota, 07/28/23	Made 7+ 3-Pointers	7 3FGM, Jewell Loyd: (NYL L, 83-99) vs. Seattle, 08/20/21
12 3FGM, Sabrina Ionescu: (NYL L, 79-88) vs. Minnesota, 09/15/24	10+ 3-Pointer Attempts	10 3FGM, Kelsey Plum: (NYL W, 75-71) vs. Las Vegas, 09/08/24
15 FTM, Kia Nurse: (NYL W, 98-92) @ Los Angeles, 06/15/19	Made 15+ Free Throws	15 FTM, Breanna Stewart: (NYL L, 71-79 (OT)) @ Seattle, 05/27/22
5 TO, Jonquel Jones: (NYL W, 98-85) @ Seattle, 08/30/24	5+ Turnovers	7 TO/6 TO, Brittney Griner/Natasha Cloud: (NYL W, 84-70) @ Phoenix, 08/26/24
11 FGM/10 FGM, Han Xu/Sabrina Ionescu: (NYL W, 116-107) @ Las Vegas, 07/06/22	Two Players with 10+ Field Goals Made	11 FGM/10 FGM, Brittney Griner/Skylar Diggins-Smith: (NYL L, 79-106) vs. Phoenix, 08/25/21
5 3FGM/5 3FGM, Sabrina Ionescu/Marine Johannès: (NYL W, 89-77) @ Atlanta, 06/24/22	Two Players with 5+ 3-Pointers Made	* Never Has Happened *
Breanna Stewart (33 PTS)/Sabrina Ionescu (24 PTS)/Kayla Thornton 20 PTS): (NYL W, 98-88) vs. Los Angeles, 06/22/24	Three Players with 20+ Points	Kelsey Plum (27 PTS)/Jackie Young (23 PTS)/A'ja Wilson (23 PTS): (NYL L, 101-107) vs. Las Vegas, 07/12/22
12 PTS, 12 REB, 12 AST, Sabrina Ionescu: (NYL W, 86-82) vs. Seattle, 07/25/23	Had a triple-double	19 PTS, 12 REB, 13 AST, Caitlin Clark: (NYL L, 78-83) @ Indiana, 07/06/24
1st period, Sabrina Ionescu: (NYL W, 82-74) vs. Connecticut, 07/16/24	Had a four-point play	3rd period, Karlie Samuelson: (NYL W, 87-71) @ Washington, 09/17/24
	A TEAM	
612 (41-67), (NYL W, 107-84) vs. Chicago, 07/15/18	Shot .600+ from the field	* Never Has Happened *
32 PTS, (NYL W, 99-67) @ Dallas, 09/12/24	Won by 20+ points	34 PTS, (NYL L, 74-108) vs. Las Vegas, 07/14/22
32 PTS, (NYL W, 99-67) @ Dallas, 09/12/24	Won by 30+ points	34 PTS, (NYL L, 74-108) vs. Las Vegas, 07/14/22
62 REB, (NYL L, 67-83) @ Phoenix, 09/05/20	Had 60+ rebounds	64 REB, (NYL L, 86-92 (OT)) vs. Indiana, 05/13/22
35 AST, (NYL W, 116-107) @ Las Vegas, 07/06/22	Had 35+ assists	* Never Has Happened *
33 AST, (NYL W, 105-91) @ Dallas, 09/10/24	Had 30+ assists	32 AST, (NYL L, 81-98) @ Las Vegas, 06/29/23
10 BLK, (NYL W, 77-70) vs. Seattle, 09/05/24	Had 10+ blocks	10 BLK, (NYL L, 76-103) @ Las Vegas, 06/17/21
16 STL, (NYL W, 81-66) @ Seattle, 07/02/23	Had 15+ steals	16 STL, (NYL L, 65-92) vs. Connecticut, 05/17/22
1st OT, (NYL W, 95-90 (OT)) @ Connecticut, 08/24/23	Overtime Win	1st OT, (NYL L, 81-92 (OT)) vs. Atlanta, 06/30/22
44 PTS (1st), (NYL W, 101-83) vs. Indiana, 07/23/23	40+ points scored in a quarter	42 PTS (4th), (NYL L, 92-101) @ Chicago, 08/07/19
73 PTS (2nd), (NYL L, 101-107) vs. Las Vegas, 07/12/22	70+ points scored in a half	71 PTS (1st), (NYL L, 74-108) vs. Las Vegas, 07/14/22
	THE LIBERTY (SINGLE-SEASON)	
3/30/2024 — 9/12/2024 (5)	Won 5 straight	-
j/30/2024 — 8/22/2024 (6)	Won 5 straight at home	-
7/10/2024 — 8/26/2024 (5)	Won 5 straight on road	-
3/20/2022 — 5/19/2023 (5)	Lost 5 straight	-
7/17/2018 — 8/19/2018 (13)	Lost 10 straight	-
//25/2020 — 9/13/2020 (11)	Lost 5 straight at home	-
7/7/2022 — 8/8/2022 (6)	Lost 5 straight on road	-



LIBERTY 2025 RECORDS WHEN...



TEAM TREND	TTL	LAST GAME	TEAM TREND	TTL	LAST GAME
<4 Liberty w/ 10+ pts	6-3	vs. ATL 7/13/25	Liberty shoot 50.0% or better	3-1	@ PHO 6/27/25
4+ Liberty w/ 10+ pts	8-3	vs. LVA 7/8/25	Opp shoots 50.0% or better	0-2	@ ATL 6/29/25
5+ Liberty w/ 10+ pts	4-1	vs. LVA 7/8/25	Liberty shoot 45.0% or better	6-1	@ PHO 6/27/25
6+ Liberty w/ 10+ pts	0-1	@ PHO 6/27/25	Liberty shoot 44.0% or below	8-3	vs. ATL 7/13/25
7+ Liberty w/ 10+ pts	0-0		Liberty shoot 40.0% or below	3-1	vs. ATL 7/13/25
3+ Liberty w/ 10+ pts	0-0		Opp shoots 45.0% or better	1-4	vs. SEA 7/6/25
iberty no 20+ pt scorer	2-2	@ PHO 6/27/25	Opp shoots 40.0% or below	7-0	vs. ATL 7/13/25
Dpp no 20+ pt scorer	9-1	vs. ATL 7/13/25	Liberty w/10+ 3-pointers made	8-0	vs. LAS 7/3/25
2+ Liberty w/20+ pt scorer	6-2	vs. LAS 7/3/25	Opp w/10+ 3-pointers made	6-2	@ PHO 6/27/25
2+ Opp w/20+ pt scorer	0-3	@ ATL 6/29/25	Liberty w/15+ 3-pointers made	2-0	vs. CON 6/1/25
3+ Liberty w/20+ pt scorer	0-0		Opp w/15+ 3-pointers made	0-2	@ PHO 6/27/25
B+ Opp w/20+ pt scorer	0-0		Liberty 3FG% 40.0% or better	4-0	vs. LAS 7/3/25
.iberty w/30+ pt scorer	1-2	vs. PHO 6/19/25	Opp 3FG% 40.0% or better	2-2	@ PHO 6/27/25
Dpp w/30+ pt scorer	1-1	@ IND 6/14/25	Liberty FT% 80.0 or better	11-4	vs. ATL 7/13/25
II 5 Starters w/10+ pts	0-0	<u>e</u>	Opp FT% 80.0 or better	6-2	vs. LVA 7/8/25
Opp 5 Starters w/10+ pts	0-0		Liberty FT% below 70.0	1-0	vs. GSV 5/27/25
+ reserves w/10+ pts	1-1	@ PHO 6/27/25	Opp FT% below 70.0	5-2	vs. ATL 7/13/25
opp 2+ reserves w/10+ pts	1-1	@ PHO 6/27/25	Liberty FTM >= Opp FTA	8-3	@ PHO 6/27/25
+ reserves w/10+ pts	0-1	@ PHO 6/27/25	Opp FTM >= Liberty FTA	3-0	vs. ATL 7/13/25
pp 3+ reserves w/10+ pts	0-1	@ F110 0/2//20	Liberty FG% >= Opp FG%	<u> </u>	vs. LVA 7/8/25
		NO ATL 7/12/05			vs. SEA 7/6/25
iberty <20 pts. in 1st qtr	4-4	vs. ATL 7/13/25	Opp FG% >= Liberty FG%	3-4	
Opp <20 pts. in 1st qtr	6-1	vs. LVA 7/8/25	Liberty w/30+ FTA	2-1	@ IND 6/14/25
iberty w/30+ pts in 1st qtr	2-0	vs. CON 6/1/25	Opp w/30+ FTA	0-0	
0pp w/30+ pts in 1st qtr	1-0	@ GSV 6/25/25	Liberty w/20+ asts	9-2	vs. ATL 7/13/25
iberty under 50 pts 1st half	10-5	vs. ATL 7/13/25	Opp w/20+ asts	6-6	vs. SEA 7/6/25
Opp under 50 pts 1st half	14-4	vs. ATL 7/13/25	Liberty w/25+ asts	4-0	vs. CON 6/1/25
iberty 50+ pts 1st half	4-1	@ IND 6/14/25	Opp w/25+ asts	1-3	@ ATL 6/29/25
0pp 50+ pts 1st half	0-2	@ PHO 6/27/25	Liberty w/30+ asts	1-0	vs. GSV 5/27/25
iberty 60+ pts in 1st half	1-0	vs. CON 6/1/25	Opp w/30+ asts	0-1	@ PHO 6/27/25
0pp 60+ pts in 1st half	0-1	@ PHO 6/27/25	Liberty asts >= Opp asts	8-0	vs. ATL 7/13/25
iberty lead by 10+ pts	10-1	vs. ATL 7/13/25	Opp asts >= Liberty asts	6-6	vs. SEA 7/6/25
Opp leads by 10+ pts	4-6	vs. ATL 7/13/25	Liberty w/12 or fewer TOs	8-2	vs. ATL 7/13/25
Sames decided by 10+ points	7-3	vs. LAS 7/3/25	Opp w/12 or fewer TOs	4-4	vs. SEA 7/6/25
Sames decided by 4-9 points	5-3	vs. ATL 7/13/25	Liberty w/20+ TOs	0-1	@ SEA 6/22/25
Sames decided by 3 or less points	2-0	@ GSV 6/25/25	Opp w/20+ TOs	3-0	vs. CHI 6/10/25
Both teams score 100+ pts	0-0		Liberty TO >= Opp TO	1-3	vs. SEA 7/6/25
Both teams under 100 pts	13-4	vs. ATL 7/13/25	Opp TO >= Liberty TO	10-1	vs. ATL 7/13/25
iberty score under 100 pts	13-6	vs. ATL 7/13/25	Liberty w/50+ REB	1-0	@ WAS 5/30/25
Opp scores under 100 pts	14-4	vs. ATL 7/13/25	Opp w/50+ REB	3-0	vs. ATL 7/13/25
iberty score 100+ pts	1-0	vs. CON 6/1/25	Liberty REB >= Opp REB	6-0	vs. LVA 7/8/25
Opp scores 100+ pts	0-2	@ PHO 6/27/25	Opp REB >= Liberty REB		vs. ATL 7/13/25
iberty score 110+ pts	0-0	0	Liberty w/10+ more REB than Opp	1-0	vs. ATL 6/17/25
Opp scores 110+ pts	0-0		Opp w/10+ more REB than NYL	4-2	vs. ATL 7/13/25
iberty tied or lead after the 3rd qtr	12-1	vs. ATL 7/13/25	Liberty w/10+ stls	7-1	vs. LVA 7/8/25
iberty tied or lead at halftime	12-1	vs. SEA 7/6/25	Opp w/10+ stis	1-3	vs. SEA 7/6/25
iberty tied or lead at handline	10-1	vs. LVA 7/8/25	2+ Liberty w/double-double	0-0	V3. OLA 110120
iberty trailing after the 3rd qtr	2-5	vs. SEA 7/6/25	2+ Opp w/double-double	1-0	
		vs. SEA 7/6/25 vs. ATL 7/13/25	3+ Liberty w/double-double		@ IND 5/24/25
iberty trailing at halftime	4-5	vs. ATL 7/13/25 vs. ATL 7/13/25	3+ Liberty W/double-double 3+ Opp w/double-double	0-0 0-0	
iberty trailing after 1st qtr	4-3				
st game Back-to-Back	1-0	vs. GSV 5/29/25	Liberty PITP >= Opp PITP	9-2	vs. ATL 7/13/25
nd game Back-to-Back	1-0	@ WAS 5/30/25	Opp PITP >= Liberty PITP	5-4	vs. SEA 7/6/25
st game after a win	9-4	vs. ATL 7/13/25	Liberty 2CP >= Opp 2CP	5-2	vs. LVA 7/8/25
st game after a loss	4-2	vs. LVA 7/8/25	Opp 2CP >= Liberty 2CP	8-3	vs. ATL 7/13/25
n Monday	0-0		Liberty FB Pts >= Opp FB Pts	11-5	vs. LVA 7/8/25
n Tuesday	4-0	vs. LVA 7/8/25	Opp FB Pts >= Liberty FB Pts	3-1	vs. ATL 7/13/25
On Wednesday	1-0	@ GSV 6/25/25	+3 Blocks	14-4	vs. ATL 7/13/25
On Thursday	4-1	vs. LAS 7/3/25	+5 Blocks	10-2	vs. ATL 7/13/25
Dn Friday	1-1	@ PHO 6/27/25			
Dn Saturday	2-1	@ IND 6/14/25			
Dn Sunday	2-3	vs. ATL 7/13/25			
lay	6-0	@ WAS 5/30/25			
une	5-5	@ ATL 6/29/25			
luly		vs. ATL 7/13/25			

July



3-1 vs. ATL 7/13/25



DATE	OPPONENT		W-L	SCORE NYL-OPP	HOME	ROAD	TOTAL	LIBERTY	рт		חח	LIBERTY	ACT	OPPONENT	пт	ATTEND
DATE 5/17	LVA	H-R	W	92-78	1-0	RECORD	1-0	HI SCORER B. Stewart	25	HI REBR	КВ	HI ASSISTS N. Cloud	9	HI SCORER A. Wilson	31	17.344
5/17	at CHI	R	W	92-76	1-0	1-0	2-0	N. Cloud	18	J. Jones	7	N. Cloud	8	R. Banham		9,025
5/24	at IND	R	W	90-88	1-0	2-0	3-0	J. Jones	26	J. Jones	12	N. Cloud	6	A. Boston	27	17,274
5/27	GSV	H	W	95-67	2-0	2-0	4-0	B. Stewart	20	J. Jones	10	N. Cloud	10	V. Burton/K. Thornton	13	14,774
5/29	GSV	н	W	82-77	3-0	2-0	5-0	B. Stewart	27	L. Fiebich	8	N. Cloud	5	J. Salaün	18	14,951
5/30	at WAS	R	W	85-63	3-0	3-0	6-0	S. Ionescu	28	J. Jones	18	B. Stewart	7	B. Sykes	20	4,200
6/1	CON	н	W	100-52	4-0	3-0	7-0	S. Ionescu	18	J. Jones	11	N. Cloud	7	T. Charles/J. Sheldon	10	
6/5	at WAS	R	W	86-78	4-0	4-0	8-0	B. Stewart	26	B. Stewart	11	S. lonescu	7	K. Iriafen	17	4,200
6/10	CHI	Н	W	85-66	5-0	4-0	9-0	S. Ionescu	23	B. Stewart	7	S. lonescu	7	A. Reese	17	16,081
6/14	at IND	R	L	88-102	5-0	4-1	9-1	S. Ionescu	34	N. Sabally	9	N. Cloud	5	C. Clark	32	17,274
6/17	ATL	H	W	86-81	6-0	4-1	10-1	S. Ionescu	34	J. Jones	10	S. lonescu/N. Cloud	5	T. Paopao	16	15,149
6/19	PHO	Н	L	81-89	6-1	4-1	10-2	B. Stewart	35	N. Sabally	7	N. Cloud	10	M. Akoa Makani	21	16,383
6/22	at SEA	R	L	79-89	6-1	4-2	10-3	B. Stewart	18	N. Sabally/B. Stewart	9	N. Cloud	8	N. Ogwumike	26	12,500
6/25	at GSV	R	W	81-78	6-1	5-2	11-3	B. Stewart	23	B. Stewart	10	N. Cloud	7	K. Martin	21	18,064
6/27	at PHO	R	L	91-106	6-1	5-3	11-4	B. Stewart	17	N. Sabally	6	S. lonescu/N. Cloud	7	S. Sabally	25	12,009
6/29	at ATL	R	L	81-90	6-1	5-4	11-5	B. Stewart	21	B. Stewart	9	N. Cloud	6	B. Jones	21	3,265
7/3	LAS	H	W	89-79	7-1	5-4	12-5	N. Cloud	23	B. Stewart	14	N. Cloud	7	D. Hamby	25	15,956
7/6	SEA	Н	L	70-79	7-2	5-4	12-6	S. Ionescu	22	S. lonescu	9	S. lonescu	6	G. Williams	16	15,515
7/8	LVA	H	W	87-78	8-2	5-4	13-6	S. Ionescu	28	L. Fiebich	9	S. lonescu	8	J. Young	19	15,041
7/13	ATL	Н	W	79-72	9-2	5-4	14-6	L. Fiebich	21	B. Stewart	10	S. lonescu	5	A. Gray	16	17,265
7/16	IND															
7/22	IND															
7/25	PHO															
7/26	LAS															
7/28	at DAL															
7/30	at MIN															
8/1	at CON															
8/3	at CON															
8/5	DAL															
8/8	at DAL															
8/10	MIN															
8/12	at LAS															
8/13	at LVA															
8/16	at MIN															
8/19	MIN															
8/21	CHI															
8/23 8/25	at ATL CON															
8/25	WAS															
8/30	at PHO															
9/2	at PHO at GSV															
9/2 9/5	at SEA															
9/9 9/9	WAS	-														
9/9 9/11	at CHI															
9/11																1



WNBA													
	LEAGUE	GAMES	W-L	PCT	GB	CONF	DIV	HOME	AWAY	L10	STRK	CONF	DIV
Minnesota Lynx	1	23	19-4	.826	0	13-2	0-0	11-0	8-4	7-3	W1	1	0
🧖 Phoenix Mercury	2	21	15-6	.714	3.0	9-6	0-0	9-3	6-3	8-2	W3	2	0
New York Liberty	3	20	14-6	.700	0	8-2	0-0	9-2	5-4	5-5	W2	1	0
Seattle Storm	4	22	13-9	.591	5.5	8-5	0-0	7-4	6-5	6-4	L1	3	0
Atlanta Dream	5	21	12-9	.571	2.5	8-6	0-0	8-3	4-6	4-6	L2	2	0
[®] Washington Mystics	6	21	11-10	.524	3.5	6-5	0-0	7-3	4-7	7-3	W3	4	0
Indiana Fever	7	21	11-10	.524	3.5	7-5	0-0	7-6	4-4	5-5	W2	3	0
* Las Vegas Aces	8	21	10-11	.476	8.0	5-6	0-0	6-4	4-7	5-5	W1	5	0
Golden State Valkyries	9	21	10-11	.476	8.0	5-7	0-0	7-4	3-7	5-5	L2	4	0
Los Angeles Sparks	10	21	7-14	.333	11.0	3-10	0-0	2-8	5-6	3-7	W1	6	0
Chicago Sky	11	21	7-14	.333	7.5	1-8	0-0	4-5	3-9	4-6	L1	5	0
^{VV} Dallas Wings	12	22	6-16	.273	12.5	2-9	0-0	4-6	2-10	5-5	L3	7	0
* Connecticut Sun	13	21	3-18	.143	11.5	2-6	0-0	2-7	1-11	1-9	L2	6	0

EASTERN CONFERENCE													
CONF GAMES W-L PCT GB CONF DIV HOME AWAY L10 STRK LEAGUE DI												DIV	
New York Liberty	1	20	14-6	.700	0	8-2	0-0	9-2	5-4	5-5	W2	3	0
Atlanta Dream	2	21	12-9	.571	2.5	8-6	0-0	8-3	4-6	4-6	L2	5	0
Indiana Fever	3	21	11-10	.524	3.5	7-5	0-0	7-6	4-4	5-5	W2	7	0
🥗 Washington Mystics	4	21	11-10	.524	3.5	6-5	0-0	7-3	4-7	7-3	W3	6	0
Chicago Sky	5	21	7-14	.333	7.5	1-8	0-0	4-5	3-9	4-6	L1	11	0
* Connecticut Sun	6	21	3-18	.143	11.5	2-6	0-0	2-7	1-11	1-9	L2	13	0

WESTERN CONFERENCE													
	CONF GAMES W-L PCT GB CONF DIV HOME AWAY L10 STRK LEAGUE DIV												
Minnesota Lynx	1	23	19-4	.826	0	13-2	0-0	11-0	8-4	7-3	W1	1	0
Phoenix Mercury	2	21	15-6	.714	3.0	9-6	0-0	9-3	6-3	8-2	W3	2	0
Seattle Storm	3	22	13-9	.591	5.5	8-5	0-0	7-4	6-5	6-4	L1	4	0
Golden State Valkyries	4	21	10-11	.476	8.0	5-7	0-0	7-4	3-7	5-5	L2	9	0
* Las Vegas Aces	5	21	10-11	.476	8.0	5-6	0-0	6-4	4-7	5-5	W1	8	0
Los Angeles Sparks	6	21	7-14	.333	11.0	3-10	0-0	2-8	5-6	3-7	W1	10	0
💙 Dallas Wings	7	22	6-16	.273	12.5	2-9	0-0	4-6	2-10	5-5	L3	12	0



						W	NBA							
				3FGM/										
	PPG	FGM/G	FG%	G	3FG%	FT%	ORPG	DRPG	RPG	APG	SPG	TOV/G	BPG	PF/G
Atlanta	5	7	9	4	9	11	4	*1	*1	5	12	2	3 T	9
Chicago	11	8	8	10	7	9	2	5	3	8	9 T	13	7	5
Connecticut	13	13	13	12	13	4	10	13	13	13	9 T	8 T	8	*1
[™] Dallas	7	6	10	11	11	3	*1	10	4	9	8	10	6	3
Golden State	10	11	12	3	12	6	3	3	2	10	7	8 T	12	7 T
Indiana	3	2	*1	8	6	12	8	6	8	6	6	7	10	2
* Las Vegas	9	12	11	7	8	*1	11	9	10	12	11	6	3 T	10
[®] Los Angeles	6	9	5	6	5	10	9	11	11	7	5	12	11	7 T
Minnesota	2	*1	2	5	2	5	7	7	9	*1	4	3	*1	13
[*] New York	*1	5	4	2	4	2	12	2	6	3	*1	4	2	12
🧖 Phoenix	4	4	6	*1	*1	7	6	8	7	4	2	5	9	6
Seattle	8	3	3	9	3	8	13	12	12	2	3	*1	5	11
🧖 Washington	12	10	7	13	10	13	5	4	5	11	13	11	13	4

EASTERN CONFERENCE

				3FGM/										
	PPG	FGM/G	FG%	G	3FG%	FT%	ORPG	DRPG	RPG	APG	SPG	TOV/G	BPG	PF/G
Atlanta	3	3	5	2	4	4	2	*1	*1	2	5	*1	2	5
Chicago	4	4	4	4	3	3	*1	4	2	4	3 T	6	3	4
Connecticut	6	6	6	5	6	2	5	6	6	6	3 T	4	4	*1
Indiana	2	*1	*1	3	2	5	4	5	5	3	2	3	5	2
^{&} New York	*1	2	2	*1	*1	*1	6	2	4	*1	*1	2	*1	6
🧖 Washington	5	5	3	6	5	6	3	3	3	5	6	5	6	3

WESTERN CONFERENCE

				3FGM/										
	PPG	FGM/G	FG%	G	3FG%	FT%	ORPG	DRPG	RPG	APG	SPG	TOV/G	BPG	PF/G
؆ Dallas	4	4	5	7	6	2	*1	5	2	5	6	6	4	*1
Golden State	7	6	7	2	7	4	2	*1	*1	6	5	5	7	3 T
* Las Vegas	6	7	6	5	5	*1	6	4	5	7	7	4	2	5
[®] Los Angeles	3	5	3	4	4	7	5	6	6	4	4	7	6	3 T
Minnesota	*1	*1	*1	3	2	3	4	2	4	*1	3	2	*1	7
🧖 Phoenix	2	3	4	*1	*1	5	3	3	3	3	*1	3	5	2
Seattle	5	2	2	6	3	6	7	7	7	2	2	*1	3	6
					* \									

* = WNBA leader | T = Tied for position



GAME	BURKE	CLOUD	DAVIS	FIEBICH	GARDNER	HARRISON	IONESCU	JOHANNÈS	JONES	SABALLY	SHERROD	STEWART
5/17/25 vs. Aces	11	9	0	7	7	0	7	-1	19	3	0	8
5/22/25 at Sky	13	27	-3	16	3	-3	5	24	15	7	-3	24
5/24/25 at Fever	10	13	0	-2	-7	0	11	-10	2	0	0	-7
5/27/25 vs. Valkyries	5	20	0	13	16	7	24	8	23	0	3	21
5/29/25 vs. Valkyries	6	14	0	8	-10	-4	4	-4	0	0	0	11
5/30/25 at Mystics	3	13	2	23	4	-2	20	2	23	0	2	20
6/1/25 vs. Sun	1	44	-6	43	5	8	38	22	40	0	1	44
6/5/25 at Mystics	-7	10	0	13	14	1	5	-1	-1	0	0	6
6/10/25 vs. Sky	12	14	-5	18	5	0	30	4	0	12	-9	14
6/14/25 at Fever	-11	-19	0		0	-14	-10	-13	0	3	0	-6
6/17/25 vs. Dream	-11	-4	0		8	-3	11	23	8	-3	-2	-2
6/19/25 vs. Mercury	-5	-2	0		-1	-7	-10	-5	-1	-1	-6	-2
6/22/25 at Storm	-7	-16	0		-2	-1	0	-10	0	-5	-4	-5
6/25/25 at Valkyries	1	-7	0		9	5	-8	12	I - INJ	-3	0	6
6/27/25 at Mercury	-11	-16	6		-1	7	-9	-5	0	-22	-4	-20
6/29/25 at Dream	3	-8	0		-11	9	-19	1	I - INJ	-6	0	-14
7/3/25 vs. Sparks	2	18	0	6	-3	10	8	-6	0	3	0	12
7/6/25 vs. Storm	1	-13	8	-20	-14	0	-11	5	0	6	8	-15
7/8/25 vs. Aces	12	0	0	5	9	0	13	1	0	2	-4	7
7/13/25 vs. Dream	9	-1		4	-4	7	4	7	0	0	0	9
Season Totals:	37	96	2	134	27	20	113	54	128	-4	-18	111
Per Game:	1.85	4.80	0.11	10.31	1.35	1.00	5.65	2.70	7.11	-0.20	-0.90	5.55
Per 48:	3.88	8.50	3.10	18.56	4.81	5.81	9.12	7.09	29.79	-0.71	-9.03	8.13





Sandy Brondello

Head Coach – 2 Time WNBA Champion (2014, 2024)



Veteran WNBA coach, player, and former Australian Olympian Sandy Brondello was named the ninth head coach in Liberty franchise history in January 2022. Brondello joined New York after an eight-year head coaching tenure with the Phoenix Mercury where she led the team to a playoff appearance in each of her eight seasons. A two-time WNBA Champion head coach, Brondello holds an overall regular season record of 244-164 (.598) over her 12 combined seasons at the helm of the New York Liberty, Phoenix Mercury and San Antonio Silver Stars - making her the sixth-winningest coach in WNBA history.

Additionally, Brondello has compiled a 39-30 postseason record throughout her head coaching career, ranking her as the second-winningest coach in league postseason history. In 2014, Sandy was named the WNBA Coach of the Year after she led Phoenix to a WNBA regular season-record 29 wins and capped the season with a WNBA Championship. In 2023, Brondello led the Liberty to the Commissioner's Cup Championship and first WNBA Finals appearance since 2002. Brondello made history in 2024 after leading the New York Liberty to its first WNBA Championship in franchise history and

the city's first professional basketball championship since 1973.

A 20-year veteran of the WNBA coaching ranks, Brondello has been affiliated with the league for 25 of its 28 seasons, including her time as a player. A proven winner internationally and in the WNBA, her 20 total years as an assistant coach and head coach have featured 17 playoff appearances, highlighted by a perfect 12-for-12 in postseason berths as a head coach.

In those 12 postseasons, Sandy led her teams to nine Semifinals round berths (formerly conference finals) and four WNBA Finals appearances in 2014, 2021, 2023, 2024 – including two titles. Prior to her time with the Mercury, Brondello served as lead assistant coach for the Los Angeles Sparks (2011-13) under 2012 WNBA Coach of the Year Carol Ross. Brondello led the San Antonio Silver Stars to a 2010 playoff berth in her debut season at the helm following five seasons on the Silver Stars bench as an assistant under Dan Hughes (2005-09), the fifth-winningest coach in league history.

A 2010 inductee into the Australian Basketball Hall of Fame, Brondello was named the 11th head coach for the Australian Women's National Basketball team on April 17, 2017. Brondello led the Australian National Team to a Bronze medal in the Paris Olympics Games, and most recently, re-signed with the Opals for the 2028 Los Angeles Summer Olympics. In addition to her work internationally with the Australian Women's National Basketball team, Brondello previously served as an assistant coach with UMMC Ekaterinburg in Russia from 2012-2017.

Brondello finished a stellar 17-year professional playing career with a five-year run in the WNBA in which she played for Detroit (1998-99), Miami (2001-02) and Seattle (2003), and was named a 1999 WNBA All-Star. She began her career with the Women's National Basketball League (WNBL) in Australia (1986-96) and was named the league MVP in 1995. The 5-7 guard was a 10-time German Cup champion while playing with BTV Wuppertal (1992-2002), a three-time European Cup All-Star selection (1994, 1996, 1997), and the 1996 European Cup MVP when she led her team to the title.

An 18-year member of the Australian National Team, Brondello is a four-time Olympian, a two-time silver medalist (2000, 2004) and was named the 1992 Australian International Player of the Year.

Brondello is married to Liberty assistant coach, Olaf Lange, and the couple have two children, Brody and Jayda.

ASSISTANT COACHES







OLAF LANGE SONIA Raman ZACH O'BRIEN







#22 Kennedy Burke

Guard • 6-1 • 182lbs • 28 • UCLA/USA

WNBA Champion with New York Liberty (2024). Two-time Ligue Féminine de Basketball (LFB) Most Valuable Player (2023, 2024). Drafted No. 22 overall by Dallas Wings in the 2019 WNBA Draft. (she/her/hers)

	GP	GS	PPG	RPG	APG	SPG	B	PG	MP	G	FG%	3F	G%	FT%		2025-26 HIGHS	CAREER HIGHS
2025-26	20	6	9.2	2.5	1.3	1.25		.65	22.	9	.500	Δ	79	.733	PTS	20 NYL at GSV 6/25/25	23 IND vs. SEA 8/20/20
-		-	•		-	1	-			-		-	-		FGM	6 2 times (NYL @ GSV, 6/25/25)	7 2 times (IND vs. SEA, 8/20/20)
Career	150	31	5.1	1.6	0.8	0.69	0.	.33	14.	3	.438	.3	57	7.689 FG		14 NYL at GSV 6/25/25	14 NYL at GSV 6/25/25
	POINTS				REB	AST	BL	.K	STL						3FGM	4 4 times (NYL vs. LAS, 7/3/25)	4 5 times (NYL vs. LAS, 7/3/25)
	10	+	20+	30+	10+	10+	3-	+	3+		DBL-D	BL	TPL	-DBL	3FGA	9 NYL at GSV 6/25/25	9 NYL at GSV 6/25/25
2025-26	10		1				1		3						FTM	4 NYL at GSV 6/25/25	7 IND vs. LAS 8/29/19
2025-20)	I						3						FTA	4 3 times (NYL @ GSV, 6/25/25)	9 IND vs. SEA 8/20/20
RECENT GAMES	S														OREB	4 NYL at GSV 6/25/25	4 3 times (NYL @ GSV, 6/25/25)
OPPONENT	W/L	MIN	FG-A	3P-A	FT-A	OR	DR	TR	Α	PF	ST	то	BS	PTS	DREB	6 NYL vs. GSV 5/29/25	6 NYL vs. GSV 5/29/25
7/13 vs. ATL	W	18:09	3-6	1-3	0-0	1	2	3	4	1	1	0	0	7	TREB	7 NYL vs. GSV 5/29/25	7 NYL vs. GSV 5/29/25
7/8 vs. LVA	W	31:34	4-7	1-4	1-3	0	0	0	0	2	6	1	0	10	ASTS	4 NYL vs. ATL 7/13/25	4 5 times (NYL vs. ATL, 7/13/25)
7/6 vs. SEA	L	24:05	1-4	0-1	2-2	0	1	1	2	1	1	1	1	4	STLS	6 NYL vs. LVA 7/8/25	6 NYL vs. LVA 7/8/25
7/3 vs. LAS	W	29:48	4-8	4-6	0-0	0	1	1	0	1	1	1	3	12	BLKS	3 NYL vs. LAS 7/3/25	4 IND at LAS 8/22/19
6/29 at ATL	L	23:10	4-10	1-6	2-3	0	0	0	1	0	3	0	0	11	MINS	32 NYL vs. LVA 7/8/25	34 IND at LAS 8/22/19

#9 Natasha Cloud

Guard • 5-10 • 160lbs • 33 • St. Joseph's (PA)/USA

10 Years Pro

2 Years Pro

5 Years Pro

	WNBA Assists Leader (2022). WNBA All-Defensive First Team (2022). WNBA Champion with Washington Mystics (2019). WNBA All-Defensive Second Team (2019,	
R	2024). (she/her/hers)	

	GP	GS	PPG	RPG	APG	SPG	B B	PG	MPO	3	FG%	3F	G%	FT%		2025-26 HIGHS	CAREER HIGHS
2025-26	19	19	9.6	3.6	6.1	1.42	> 0 :	32	28.5	5	.413	3	10	.943	PTS	23 NYL vs. LAS 7/3/25	31 PHO at LAS 7/7/24
				3.3	5.4		-		28.2		.386		09		FGM	8 2 times (NYL @ ATL, 6/29/25)	10 2 times (PHO @ LAS, 7/7/24)
Career	305	261	8.6	3.3	5.4	1.04	+ U.	24	20.2	<u> </u>	.300	.J	09	.813	FGA	17 NYL vs. LVA 5/17/25	21 WAS at MIN 7/26/23
	POIN	ITS			REB	AST	BL	Κ	STL						3FGM	4 NYL at CHI 5/22/25	5 2 times (PHO @ IND, 8/16/24)
	10	+	20+	30+	10+	10+	3+		3+)BL-D	BL	TPL	-DBL	3FGA	7 NYL vs. GSV 5/29/25	11 WAS vs. LVA 7/13/19
2025-26			3			2	-	_	2						FTM	6 NYL vs. LAS 7/3/25	10 WAS at NYL 6/25/23
2023-20	1		3			2			3					-	FTA	6 2 times (NYL vs. LAS, 7/3/25)	11 WAS at NYL 6/25/23
RECENT GAMES	5														OREB	2 NYL at SEA 6/22/25	3 WAS at CHI 6/5/22
OPPONENT	W/L	MIN	FG-A	3P-A	FT-A	OR	DR	TR	А	PF	ST	ΤO	BS	PTS	DREB	6 2 times (NYL @ IND, 5/24/25)	9 WAS vs. ATL 6/17/21
7/13 vs. ATL	W	27:25	1-5	0-2	0-0	0	1	1	4	2	2	1	0	2	TREB	7 NYL at IND 5/24/25	9 3 times (PHO @ WAS, 7/16/24)
7/8 vs. LVA	W					D	ND - Inj	jury						•	ASTS	10 2 times (NYL vs. PHO, 6/19/25)	15 WAS vs. ATL 9/8/23
7/6 vs. SEA	L	22:25	4-8	2-3	2-2	0	3	3	1	3	0	0	0	12	STLS	5 NYL at IND 5/24/25	6 WAS vs. MIN 6/8/21
7/3 vs. LAS	W	33:14	7-12	3-6	6-6	1	3	4	7	4	1	2	0	23	BLKS	2 2 times (NYL @ IND, 5/24/25)	3 PHO at CON 7/14/24
6/29 at ATL	L	33:36	8-12	2-3	2-2	0	4	4	6	2	1	2	0	20	MINS	35 NYL at IND 5/24/25	44 PHO at DAL 6/9/24

#13 Leonie Fiebich

Forward • 6-4 • 150lbs • 25 • /Germany

WNBA Champion with New York Liberty (2024). WNBA All-Rookie Team (2024). Two-time LF Endesa Most Valuable Player in Spain (2023, 2024). Olympian (2024). (she/her/hers)

	GP	GS	PPG	RPG	APG	SPG	В	PG	MP	G	FG%	3F	G%	FT%		2025-26 HIGHS	CAREER HIGHS
2025-26	13	13	8.3	4.2	1.1	0.85	0	.62	26.	7	.559	5	00	.786	PTS	21 NYL vs. ATL 7/13/25	21 NYL vs. ATL 7/13/25
-	53	28	7.1	3.3	1.6		-	.28	22.3			-		.744	FGM	8 NYL vs. ATL 7/13/25	8 NYL vs. ATL 7/13/25
Career	53	28	1.1	3.3	1.0	0.92	0.	.28	ZZ.,	3	.498	.4	50	./44	FGA	11 NYL vs. LVA 7/8/25	13 NYL vs. DAL 8/22/24
	POI	NTS			REB	AST	BL	K	STL						3FGM	4 NYL vs. ATL 7/13/25	4 5 times (NYL vs. ATL, 7/13/25)
	10	+	20+	30+	10+	10+	3.	+	3+	1	DBL-D	BL	TPL	-DBL	3FGA	6 NYL vs. LVA 7/8/25	9 NYL vs. DAL 8/22/24
2025-26			1				2	,	1						FTM	2 3 times (NYL vs. LAS, 7/3/25)	4 NYL vs. CON 7/16/24
2023-20	4		I				2		- 1						FTA	2 6 times (NYL vs. SEA, 7/6/25)	4 2 times (NYL @ DAL, 9/10/24)
RECENT GAME	s														OREB	3 NYL vs. GSV 5/29/25	5 NYL at ATL 6/6/24
OPPONENT	W/L	MIN	FG-A	3P-A	FT-A	OR	DR	TR	Α	PF	ST	то	BS	PTS	DREB	8 2 times (NYL vs. LVA, 7/8/25)	8 2 times (NYL vs. LVA, 7/8/25)
7/13 vs. ATL	W	32:39	8-9	4-5	1-1	1	3	4	4	3	1	0	0	21	TREB	9 2 times (NYL vs. LVA, 7/8/25)	9 4 times (NYL vs. LVA, 7/8/25)
7/8 vs. LVA	W	32:36	6-11	2-6	1-1	1	8	9	2	4	0	0	3	15	ASTS	4 NYL vs. ATL 7/13/25	5 4 times (NYL @ CON, 7/10/24)
7/6 vs. SEA	L	31:48	3 2-4	2-3	1-2	1	4	5	3	2	1	5	0	7	STLS	3 NYL vs. LVA 5/17/25	4 NYL at LAS 8/15/24
7/3 vs. LAS	W	32:38	1-5	1-3	2-2	0	3	3	0	3	1	1	1	5	BLKS	3 2 times (NYL vs. LVA, 7/8/25)	3 2 times (NYL vs. LVA, 7/8/25)
6/10 vs. CHI	W	24:15	i 2-6	1-4	1-2	0	1	1	0	2	1	0	0	6	MINS	33 NYL vs. ATL 7/13/25	33 NYL vs. CON 8/24/24





#7 Rebekah Gardner

Guard • 6-1 • 130lbs • 35 • UCLA/USA

Named to 2022 All-WNBA Rookie Team. Recorded a career-high of 18 points and 10 rebounds, recording her first career double-double in the WNBA 7/14/2022 at Los Angeles. (she/her/hers)

	GP	GS	PPG	RPG	APG	SPG	BPC	MF	PG	FG%	3F	G%	FT%		2025-26 HIGHS	CAREER HIGHS
2025-26	20	4	4.2	1.9	0.6	0.45	0.25	13	5.5	.484	3	91	.857	PTS	12 NYL at SEA 6/22/25	18 CHI at LAS 7/14/22
	-	-		-	0.0			-		-	-	-		FGM	5 NYL at SEA 6/22/25	8 CHI at LAS 7/14/22
Career	58	6	6.9	2.8	1.1	1.10	0.43	10	8.8	.524	.3	86	.825	FGA	10 NYL at GSV 6/25/25	12 2 times (CHI @ NYL, 7/23/22)
	POI	NTS			REB	AST	BLK	ST	L					3FGM	2 2 times (NYL @ GSV, 6/25/25)	3 CHI vs. ATL 6/17/22
	10	+	20+	30+	10+	10+	3+	3+		DBL-D	BL	TPL	-DBL	3FGA	5 NYL at GSV 6/25/25	5 NYL at GSV 6/25/25
2025-26							-	-						FTM	4 NYL at WAS 6/5/25	5 CHI vs. PHO 7/2/22
2023-20	J	1												FTA	4 NYL at WAS 6/5/25	6 2 times (CHI @ NYL, 7/23/22)
RECENT GAME	S													OREB	3 NYL at GSV 6/25/25	4 2 times (CHI @ LAS, 7/14/22)
OPPONENT	W/L	MIN	FG-A	3P-A	FT-A	OR	DR T	R A	PF	ST	то	BS	PTS	DREB	4 NYL vs. PHO 6/19/25	6 3 times (CHI vs. WAS, 5/26/23)
7/13 vs. ATL	W	2:42	0-1	0-1	0-0	0	0	0 (0	0	0	0	0	TREB	5 NYL vs. PHO 6/19/25	10 CHI at LAS 7/14/22
7/8 vs. LVA	W	17:22	1-3	0-1	0-0	2	2	1 1	3	0	0	0	2	ASTS	4 NYL vs. CON 6/1/25	5 CHI vs. ATL 6/17/22
7/6 vs. SEA	L	11:21	3-6	0-1	2-2	2	1	3 0	1	2	1	0	8	STLS	2 2 times (NYL vs. SEA, 7/6/25)	4 2 times (CHI @ MIN, 5/19/23)
7/3 vs. LAS	W	3:35	0-0	0-0	0-0	0	0) 0	0	0	0	0	0	BLKS	1 5 times (NYL @ ATL, 6/29/25)	3 CHI at NYL 7/23/22
6/29 at ATL	L	10:58	0-1	0-0	1-2	0	0	0 0	2	0	0	1	1	MINS	34 NYL at GSV 6/25/25	34 NYL at GSV 6/25/25



#21 Isabelle Harrison

Forward • 6-3 • 183lbs • 31 • Tennessee/USA

7 Years Pro

5 Years Pro

2 Years Pro

Community Assist Award (2022). Became the third player in WNBA history to have 20+ points, 8+ rebounds and 4+ steals off the bench on 6/30/2021 vs Chicago Sky, tying her career-high in points (23). AP Comeback Player of the Year (2019). (she/her/hers)

	GP	GS	PPG	RPG	APG	SPG	BPG	MP	G	FG%	3F	G%	FT%		2025-26 HIGHS	CAREER HIGHS
2025-26	18	0	3.5	2.8	0.7	0.44	0.00	9.2)	.482	1	67	.615	PTS	10 NYL at PHO 6/27/25	23 3 times (DAL @ NYL, 7/5/21)
	221	102	7.8	4.6	-	-		19.		-	-	84	.748	FGM	5 NYL at PHO 6/27/25	10 4 times (DAL @ WAS, 8/26/21)
Career	221	102	1.0	4.0	1.0	0.76	0.42	19.		.475		04	./40	FGA	8 NYL at PHO 6/27/25	18 CHI vs. DAL 9/8/24
	POIN	ITS			REB	AST	BLK	STL						3FGM	1 NYL vs. CON 6/1/25	1 7 times (NYL vs. CON, 6/1/25)
	10	+	20+	30+	10+	10+	3+	3+		DBL-D	BL	TPL	-DBL	3FGA	1 6 times (NYL vs. ATL, 7/13/25)	2 2 times (CHI @ CON, 9/19/24)
2025-26	1							1						FTM	3 NYL vs. ATL 7/13/25	8 DAL vs. IND 8/20/21
2023-20	1							1						FTA	4 NYL vs. ATL 7/13/25	10 LVA vs. PHO 5/19/17
RECENT GAMES	3													OREB	3 2 times (NYL vs. ATL, 7/13/25)	7 DAL at CON 8/18/19
OPPONENT	W/L	MIN	FG-A	3P-A	FT-A	OR	DR TF	A	PF	ST	то	BS	PTS	DREB	5 2 times (NYL @ ATL, 6/29/25)	11 CHI at NYL 7/11/24
7/13 vs. ATL	W	15:50	3-6	0-1	3-4	3	3 6	1	2	0	0	0	9	TREB	6 3 times (NYL vs. ATL, 7/13/25)	13 3 times (DAL @ CON, 8/18/19)
7/8 vs. LVA	W					DN	ID - Injury							ASTS	2 3 times (NYL vs. LAS, 7/3/25)	6 LVA vs. CHI 6/30/17
7/6 vs. SEA	L	2:28	0-1	0-0	0-0	0	0 0	0	0	0	0	0	0	STLS	3 NYL vs. CON 6/1/25	4 3 times (DAL vs. MIN, 5/21/22)
7/3 vs. LAS	W	11:48	3-5	0-0	1-3	2	2 4	2	2	2	0	0	7	BLKS		5 2 times (DAL @ ATL, 5/24/19)
6/29 at ATL	L	21:00	4-6	0-0	0-0	1	5 6	2	2	1	2	0	8	MINS	21 NYL at ATL 6/29/25	38 DAL at WAS 8/28/21

#20 Sabrina lonescu

Guard • 5-11 • 165lbs • 27 • Oregon/USA

WNBA Champion with New York Liberty (2024). All-WNBA Second Team (2022, 2023, 2024). WNBA All-Star (2022, 2023, 2024, 2025). Olympic Gold Medalist (2024). (she/her/hers)

	GP	GS	PPG	RPG	APG	SPO	Э В	PG	MP	G	FG%	3F	G%	FT%		2025-26 HIGHS	CAREER HIGHS
2025-26	19	19	18.8	4.5	5.3	1.58	3 0	.37	31.		.380	3	09	.934	PTS	34 2 times (NYL vs. ATL, 6/17/25)	37 NYL at ATL 6/9/23
						-		-		-		-			FGM	12 NYL vs. ATL 6/17/25	13 NYL vs. MIN 6/5/22
Career	162	158	16.6	5.5	5.9	1.01	0	.35	31.	4	.401	.3	57	.911	FGA	23 NYL vs. LVA 7/8/25	24 NYL vs. MIN 6/5/22
	POIN	ITS			REB	AST	BL	K	STL						3FGM	6 NYL vs. GSV 5/29/25	8 NYL at ATL 6/9/23
	10	+	20+	30+	10+	10+	3.	+	3+		DBL-DI	3L	TPL	-DBL	3FGA	15 NYL vs. GSV 5/29/25	15 NYL vs. GSV 5/29/25
2025-26	15		0	2					3						FTM	9 2 times (NYL vs. LVA, 7/8/25)	12 NYL at DAL 8/8/22
2023-20	10)	9	2				-	3						FTA	10 NYL vs. LVA 7/8/25	12 NYL at DAL 8/8/22
RECENT GAMES	5														OREB	3 NYL vs. LVA 7/8/25	6 NYL vs. SEA 7/25/23
OPPONENT	W/L	MIN	FG-A	3P-A	FT-A	OR	DR	TR	Α	PF	ST	то	BS	PTS	DREB	7 2 times (NYL vs. SEA, 7/6/25)	13 NYL vs. CHI 6/12/22
7/13 vs. ATL	W	27:55	3-20	0-7	3-3	0	2	2	5	3	1	2	0	9	TREB	9 NYL vs. SEA 7/6/25	13 3 times (NYL @ LVA, 7/6/22)
7/8 vs. LVA	W	36:02	9-23	1-9	9-10	3	5	8	8	1	2	3	1	28	ASTS	8 NYL vs. LVA 7/8/25	16 NYL vs. PHO 7/31/22
7/6 vs. SEA	L	32:29	7-19	5-11	3-3	2	7	9	6	3	2	3	0	22	STLS	4 NYL vs. CHI 6/10/25	4 3 times (NYL vs. CHI, 6/10/25)
7/3 vs. LAS	W	35:24	7-18	3-9	3-3	2	4	6	6	4	2	7	0	20	BLKS	2 2 times (NYL vs. CHI, 6/10/25)	3 2 times (NYL vs. MIN, 7/28/23)
6/29 at ATL	L	32:26	5-15	3-7	1-1	0	4	4	3	2	0	5	0	14	MINS	38 NYL vs. ATL 6/17/25	42 NYL vs. ATL 6/30/22





#23 Marine Johannès

Guard • 5-10 • 134lbs • 30 • /France

Olympic Silver Medalist (2024). FIBA EuroCup Women Champion (2023). FIBA EuroCup Women Most Valuable Player (2023). WNBA-Best Three-Point Percentage (43.7%) Among Players with 100-Plus Attempts in 2022. (she/her/hers)

	GP	GS	PPG	RPG	APG	SPG	BP	G	MPG		G%	3F	G%	FT%		2025-26 HIGHS	CAREER HIGHS
2025-26	20	1	6.7	2.3	1.4	0.70	0.2	20	18.3		429	3	52	.857	PTS	18 NYL vs. GSV 5/27/25	23 NYL vs. SEA 6/19/22
	-	10								_	-	-	-		FGM	7 NYL at SEA 6/22/25	9 NYL vs. SEA 6/19/22
Career	98	16	7.7	1.7	2.2	0.60	0.1		20.3		435	.3	87	.812	FGA	13 NYL at SEA 6/22/25	15 NYL vs. ATL 6/13/23
	POIN	ITS			REB	AST	BLł	۲	STL						3FGM	6 NYL vs. GSV 5/27/25	6 2 times (NYL vs. GSV, 5/27/25)
	10	+	20+	30+	10+	10+	3+		3+	D	BL-D	BL	TPL	-DBL	3FGA	11 NYL vs. GSV 5/27/25	11 NYL vs. GSV 5/27/25
2025-26	6						-		2						FTM	3 NYL vs. LVA 7/8/25	5 NYL vs. CON 9/1/23
2023-20	0								2						FTA	3 NYL vs. LVA 7/8/25	6 NYL vs. CON 9/1/23
RECENT GAMES	5														OREB	2 2 times (NYL vs. ATL, 6/17/25)	4 NYL vs. CON 8/30/19
OPPONENT	W/L	MIN	FG-A	3P-A	FT-A	OR	DR	TR	А	PF	ST	то	BS	PTS	DREB	5 NYL at SEA 6/22/25	5 3 times (NYL @ SEA, 6/22/25)
7/13 vs. ATL	W	13:58	2-5	2-3	0-0	0	1	1	0	0	0	0	0	6	TREB	6 NYL vs. ATL 6/17/25	6 2 times (NYL vs. ATL, 6/17/25)
7/8 vs. LVA	W	24:10	3-7	1-4	3-3	1	3	4	3	1	0	3	0	10	ASTS	6 NYL vs. CON 6/1/25	9 NYL at LVA 7/6/22
7/6 vs. SEA	L	15:17	0-1	0-1	0-0	1	2	3	1	0	0	1	0	0	STLS	4 NYL vs. GSV 5/27/25	4 2 times (NYL vs. GSV, 5/27/25)
7/3 vs. LAS	W	11:22	1-4	1-4	2-2	0	0	0	2	1	1	1	0	5	BLKS	1 4 times (NYL @ SEA, 6/22/25)	2 NYL at CON 7/24/19
6/29 at ATL	L	10:57	2-3	2-3	0-0	1	1	2	1	2	0	0	0	6	MINS	36 NYL at SEA 6/22/25	38 NYL vs. ATL 6/30/22



#35 Jonquel Jones

Center • 6-6 • 215lbs • 31 • George Washington/Bahamas

9 Years Pro

2 Years Pro

3 Years Pro

WNBA Champion & Finals Most Valuable Player with New York Liberty (2024). Commissioner's Cup Most Valuable Player (2023). All-WNBA Second Team (2017, 2019, 2022, 2024). All-WNBA Defensive Team (2019, 2021, 2022, 2024). (she/her/hers)

	GP	GS	PPG	RPG	APG	SPG	BPG	MPG	FG%	3FG%	6 FT%		2025-26 HIGHS	CAREER HIGHS
2025-26	9	9	12.1	9.6	2.3	0.56	1.11	22.9	.475	.438	.655	PTS	26 NYL at IND 5/24/25	34 NYL at LVA 6/15/24
	284	237	13.3	8.5	1.9	0.83	1.34	25.4	.516	.379		FGM	9 NYL at IND 5/24/25	12 3 times (NYL @ LVA, 6/15/24)
Career	204	231	13.3	0.0	1.9	0.03	1.34	25.4	.510	.379	.790	FGA	15 NYL at IND 5/24/25	23 CON at CHI 6/29/22
	POIN	TS			REB	AST	BLK	STL				3FGM	3 2 times (NYL vs. CON, 6/1/25)	5 2 times (CON vs. MIN, 8/17/18)
	10-	+	20+	30+	10+	10+	3+	3+	DBL-DE	BL 1	TPL-DBL	3FGA	6 NYL at WAS 5/30/25	9 CON at CHI 6/29/22
2025-26	7		1				1	-				FTM	6 NYL at IND 5/24/25	11 CON vs. DAL 8/12/17
2023-20	1	7 1 6 1 6									FTA	7 NYL at IND 5/24/25	14 CON vs. DAL 8/12/17	
RECENT GAMES	S											OREB	4 3 times (NYL vs. ATL, 6/17/25)	10 CON vs. LAS 6/27/17
OPPONENT	W/L	MIN	FG-A	3P-A	FT-A	OR D	R TR	A P	F ST	TO I	BS PTS	DREB	15 NYL at WAS 5/30/25	16 2 times (CON @ NYL, 7/11/21)
7/13 vs. ATL	W					DN	D - İnjury			÷		TREB	18 NYL at WAS 5/30/25	22 2 times (CON @ LAS, 5/31/19)
7/8 vs. LVA	W					DN	D - Injury					ASTS	6 NYL vs. LVA 5/17/25	8 NYL vs. LAS 6/20/24
7/6 vs. SEA	L					DN	D - Injury					STLS	2 NYL at WAS 5/30/25	5 2 times (CON @ CHI, 6/29/22)
7/3 vs. LAS	W					DN	D - Injury				BLKS	4 NYL at CHI 5/22/25	6 CON vs. LVA 8/23/19	
6/29 at ATL	L					Inact	ive - Injury	у			MINS	36 NYL at IND 5/24/25	41 CON at SEA 5/25/21	

#8 Nyara Sabally

Center • 6-5 • 204lbs • 25 • Oregon/Germany

Women's Basketball Super League Champion with Fenerbahçe S.K. (2025). WNBA Champion with New York Liberty (2024). Olympian (2024). (she/her/hers)

	GP	GS	PPG	RPG	APG	SPG	В	PG	MP	G	FG%	3F	G%	FT%		2025-26 HIGHS	CAREER HIGHS
2025-26	14	9	6.1	5.0	0.7	0.64	0	.93	19.3	3	.486	1	43	.680	PTS	16 NYL at PHO 6/27/25	16 NYL at PHO 6/27/25
		-					-		-				-		FGM	6 NYL at PHO 6/27/25	6 NYL at PHO 6/27/25
Career	73	9	4.0	3.4	0.4	0.49	0	.53	12.		.505		67	.711	FGA	12 NYL at IND 6/14/25	12 NYL at IND 6/14/25
	POIN	NTS			REB	AST	BL	K	STL						3FGM	1 NYL vs. ATL 7/13/25	1 3 times (NYL vs. ATL, 7/13/25)
	10	+	20+	30+	10+	10+	3	+	3+		DBL-D	BL	TPL	-DBL	3FGA	3 NYL at IND 6/14/25	3 NYL at IND 6/14/25
2025-26	2						1	_	1						FTM	4 NYL at PHO 6/27/25	6 NYL at WAS 9/17/24
2023-20	2	.							1						FTA	7 NYL at PHO 6/27/25	7 2 times (NYL @ PHO, 6/27/25)
RECENT GAMES	S														OREB	4 2 times (NYL @ IND, 6/14/25)	4 3 times (NYL @ IND, 6/14/25)
OPPONENT	W/L	MIN	FG-A	3P-A	FT-A	OR	DR	TR	Α	PF	ST	то	BS	PTS	DREB	7 2 times (NYL vs. ATL, 7/13/25)	8 2 times (NYL @ LAS, 8/28/24)
7/13 vs. ATL	W	24:10) 3-7	1-2	0-0	2	7	9	2	5	0	2	4	7	TREB	9 3 times (NYL vs. ATL, 7/13/25)	10 NYL at LAS 8/28/24
7/8 vs. LVA	W	17:50) 2-4	0-0	0-0	0	2	2	1	3	0	1	0	4	ASTS	2 NYL vs. ATL 7/13/25	3 NYL at LAS 8/15/24
7/6 vs. SEA	L	19:50) 2-7	0-1	2-4	3	3	6	0	2	0	1	1	6	STLS	4 NYL at IND 6/14/25	4 NYL at IND 6/14/25
7/3 vs. LAS	W	4:46	0-0	0-0	0-0	0	0	0	0	1	0	0	0	0	BLKS	4 NYL vs. ATL 7/13/25	4 NYL vs. ATL 7/13/25
6/29 at ATL	L	24:43	3 0-2	0-0	0-0	1	3	4	1	3	0	0	0	0	MINS	31 NYL at SEA 6/22/25	31 NYL at SEA 6/22/25





#0 Jaylyn Sherrod

Guard • 5-7 • 125lbs • 23 • Colorado/USA

WNBA Champion with New York Liberty (2024). USA Basketball 3×3 Women's National Team development camp invitee (2024). Three-time Pac-12 All-Defensive selection with Colorado. (she/her/hers)

GP	GS	PPG	RPG	APG	SPG	BPG	MPG	FG	6 3	FG%	FT%		2025-26 HIGHS	CAREER HIGHS
15	0	15	07	07	0.67	0.00	64	300	ן ו	273	778	PTS	8 NYL at SEA 6/22/25	8 2 times (NYL @ SEA, 6/22/25)
	0	-							-	-		FGM	2 2 times (NYL @ SEA, 6/22/25)	3 NYL vs. ATL 9/19/24
25	U	1.0	0.0	0.0	0.52	0.04	5.3	.384	2 .	294	.007	FGA	5 NYL vs. CON 6/1/25	5 2 times (NYL vs. CON, 6/1/25)
POIN	NTS			REB	AST	BLK	STL					3FGM	1 3 times (NYL vs. LVA, 7/8/25)	1 5 times (NYL vs. LVA, 7/8/25)
10	+	20+	30+	10+	10+	3+	3+	DBL	DBL	TPI	-DBL	3FGA	3 2 times (NYL @ SEA, 6/22/25)	3 2 times (NYL @ SEA, 6/22/25)
						-	1					FTM	3 NYL at SEA 6/22/25	3 NYL at SEA 6/22/25
							I	-	-			FTA	3 2 times (NYL @ SEA, 6/22/25)	4 NYL vs. ATL 9/19/24
3												OREB	1 2 times (NYL vs. CHI, 6/10/25)	1 4 times (NYL vs. CHI, 6/10/25)
W/L	MIN	FG-A	3P-A	FT-A	OR	DR TR	A	PF ST	ТО	BS	PTS	DREB	3 NYL at SEA 6/22/25	3 NYL at SEA 6/22/25
W												TREB	3 NYL at SEA 6/22/25	3 NYL at SEA 6/22/25
W	3:58	1-1	1-1	0-0	0	0 0	1	2 0	0	0	3	ASTS	3 NYL at SEA 6/22/25	3 NYL at SEA 6/22/25
L	2:35	0-0	0-0	0-0	0	0 0	1	0 1	1	0	0	STLS	3 NYL vs. CON 6/1/25	3 NYL vs. CON 6/1/25
W				1	· · · · · · · · · · · · · · · · · · ·							BLKS	-	1 NYL vs. DAL 8/22/24
1	9:05	0-1	0-1	0-0	0	1 1	0	1 0	1	0	0	MINS	18 NYL vs. CON 6/1/25	18 NYL vs. CON 6/1/25
	15 25 POIN 10 	15 0 25 0 POINTS 10+ W/L MIN W 3:58 L 2:35 W	15 0 1.5 25 0 1.6 POINTS 10+ 20+ S W W W 3:58 1-1 L 2:35 0-0 W	15 0 1.5 0.7 25 0 1.6 0.6 POINTS 10+ 20+ 30+ W MIN FG-A 3P-A W W 3:58 1.1 1.1 L 2:35 0-0 0-0 W	15 0 1.5 0.7 0.7 25 0 1.6 0.6 0.6 POINTS REB 10+ 20+ 30+ 10+ W MIN FG-A 3P-A FT-A W 3:58 1-1 1-1 0-0 L 2:35 0-0 0-0 0-0	15 0 1.5 0.7 0.7 0.67 25 0 1.6 0.6 0.52 POINTS REB AST 10+ 20+ 30+ 10+ 10+ W/L MIN FG-A 3P-A FT-A OR W 3:58 1-1 1-1 0-0 0 L 2:35 0-0 0-0 0 0	15 0 1.5 0.7 0.7 0.67 0.00 25 0 1.6 0.6 0.6 0.52 0.04 POINTS REB AST BLK 10+ 20+ 30+ 10+ 10+ 3+ W/L MIN FG-A 3P-A FT-A OR DR TR W 3:58 1.1 1.1 0-0 0 0 0 W 3:58 1.1 1.1 0-0 0 0 0 W 3:58 1.0+ 0.0 0 0 0 W 9:58 1.1 1.1 0-0 0 0	15 0 1.5 0.7 0.7 0.67 0.00 6.4 25 0 1.6 0.6 0.6 0.52 0.04 5.3 POINTS REB AST BLK STL 10+ 20+ 30+ 10+ 10+ 3+ 3+ 1 5 WL MIN FG-A 3P-A FT-A OR DR TR A F W 3:58 1-1 1-1 0-0 0 0 1 1 W 3:58 1-1 1-1 0-0 0 0 1 1 W 3:58 1-1 1-1 0-0 0 0 1 1 W 0 0 1 1	15 0 1.5 0.7 0.7 0.67 0.00 6.4 .300 25 0 1.6 0.6 0.6 0.52 0.04 5.3 .382 POINTS REB AST BLK STL 10+ 20+ 30+ 10+ 10+ 3+ 3+ DBL 1 W MIN FG-A 3P-A FT-A OR DR TR A PF ST W 3:58 1-1 1-1 0-0 0 0 1 2 0 L 2:35 0-0 0-0 0 0 0 1 0 1	15 0 1.5 0.7 0.7 0.67 0.00 6.4 .300 . 25 0 1.6 0.6 0.6 0.52 0.04 5.3 .382 . POINTS REB AST BLK STL 10+ 20+ 30+ 10+ 10+ 3+ 3+ DBL-DBL 1 W/L MIN FG-A 3P-A FT-A OR DR TR A PF ST TO W 3:58 1-1 1-1 0-0 0 0 1 2 0 0 L 2:35 0-0 0-0 0 0 0 1 1 1	15 0 1.5 0.7 0.7 0.67 0.00 6.4 .300 .273 25 0 1.6 0.6 0.6 0.52 0.04 5.3 .382 .294 POINTS REB AST BLK STL 10+ 20+ 30+ 10+ 10+ 3+ 3+ DBL-DBL TPI 1 1 W/L MIN FG-A 3P-A FT-A OR DR TR A PF ST TO BS W 3:58 1-1 1-1 0-0 0 0 1 2 0 0 0 L 2:35 0-0 0-0 0 0 1 0 1 1 0	15 0 1.5 0.7 0.7 0.67 0.00 6.4 .300 .273 .778 25 0 1.6 0.6 0.6 0.52 0.04 5.3 .382 .294 .667 POINTS REB AST BLK STL STL	15 0 1.5 0.7 0.7 0.67 0.00 6.4 .300 .273 .778 FGM 25 0 1.6 0.6 0.6 0.52 0.04 5.3 .382 .294 .667 FGM POINTS REB AST BLK STL 3FGM 10+ 20+ 30+ 10+ 10+ 3+ 3+ DBL-DBL TPL-DBL 3FGA 1 FTM 1 FTM W MIN FG-A 3P-A FT-A OR DR TR A PF ST TO BS PTS W 3:58 1.1 1.1 0.0 0 0 1 0 0 3 ASTL W	15 0 1.5 0.7 0.7 0.67 0.00 6.4 .300 .273 .778 PTS 8 NYL at SEA 6/22/25 25 0 1.6 0.6 0.6 0.52 0.04 5.3 .382 .294 .667 POINTS REB AST BLK STL SGM 13 times (NYL vs. LVA, 7/8/25) 10+ 20+ 30+ 10+ 10+ 3+ 3+ DBL-DBL TPL-DBL FGA 3 CML vs. LVA, 7/8/25) 10+ 20+ 30+ 10+ 10+ 3+ 3+ DBL-DBL TPL-DBL 3FGM 13 times (NYL vs. LVA, 7/8/25) 3FGM 3.014 10+ 10+ 3+ 3+ DBL-DBL TPL-DBL FTM 3 VIL at SEA 6/22/25 FTM 3 VIL at SEA 6/22/25 FTM 3 VIL at SEA 6/22/25 FTA 3 2 times (NYL vs. CHI, 6/10/25) DREB 3 NYL at SEA 6/22/25 FTA 3 2 times (NYL vs. CHI, 6/10/25) DREB 3 NYL at SEA 6/22/25 TREB 3 NYL at SEA 6/22/25 TREB



#30 Breanna Stewart

Forward • 6-4 • 170lbs • 30 • Connecticut/USA

9 Years Pro

1 Year Pro


All-WNBA First Team (2018, 2020, 2021, 2022, 2023, 2024). WNBA All-Star (2017, 2018, 2021, 2022, 2023, 2024, 2025). Olympic Gold Medalist (2016, 2020,2024). (she/her/hers)

	GP	GS	PPG	RPG	APG	SPG	; E	BPG	MP	G	FG%	3F	G%	FT%		2025-26 HIGHS	CAREER HIGHS
2025-26	20	20	19.5	6.7	3.8	1.40		.30	32.	8	.465		10	.816	PTS	35 NYL vs. PHO 6/19/25	45 NYL vs. IND 5/21/23
									-	-		-	-		FGM	11 NYL vs. PHO 6/19/25	15 3 times (NYL @ IND, 8/13/23)
Career	281	281	20.7	8.6	3.2	1.41		.46	32.	./	.469	.3	49	.834	FGA	19 2 times (NYL vs. ATL, 7/13/25)	28 SEA at DAL 5/22/21
	POIN	ITS			REB	AST	Bl	K	STL						3FGM	3 NYL vs. PHO 6/19/25	6 2 times (NYL @ MIN, 8/26/23)
	10	+	20+	30+	10+	10+	3	+	3+		DBL-D	BL	TPL	-DBL	3FGA	6 NYL at ATL 6/29/25	10 NYL at IND 8/13/23
2025-26	19		9	1	1		-	2	5						FTM	15 NYL vs. GSV 5/29/25	15 2 times (NYL vs. GSV, 5/29/25)
2025-20	13	9	9	I	4		4	2	5		4				FTA	19 NYL vs. GSV 5/29/25	19 NYL vs. GSV 5/29/25
RECENT GAME	s														OREB	4 NYL vs. LAS 7/3/25	6 2 times (NYL vs. MIN, 9/15/24)
OPPONENT	W/L	MIN	FG-A	3P-A	FT-A	OR	DR	TR	Α	PF	ST	TO	BS	PTS	DREB	10 2 times (NYL vs. LAS, 7/3/25)	17 SEA at LVA 8/22/20
7/13 vs. ATL	W	37:12	7-19	1-4	3-3	1	9	10	4	2	3	1	2	18	TREB	14 NYL vs. LAS 7/3/25	18 2 times (NYL vs. MIN, 9/15/24)
7/8 vs. LVA	W	36:30	4-14	1-2	6-9	2	5	7	5	2	2	1	1	15	ASTS	7 2 times (NYL @ SEA, 6/22/25)	9 2 times (SEA @ LAS, 9/4/20)
7/6 vs. SEA	L	35:07	4-17	0-3	0-0	2	4	6	3	0	0	2	3	8	STLS	3 5 times (NYL vs. ATL, 7/13/25)	6 2 times (NYL vs. CON, 5/27/23)
7/3 vs. LAS	W	37:26	7-18	0-2	3-3	4	10	14	4	2	2	1	1	17	BLKS	3 2 times (NYL vs. SEA, 7/6/25)	6 2 times (NYL vs. LAS, 6/22/24)
6/29 at ATL	L	34:05	7-18	1-6	6-7	2	7	9	4	3	2	3	2	21	MINS	38 NYL at IND 6/14/25	41 SEA vs. CHI 5/25/18



HEADSHOT ROSTER







PLAYER MILESTONES AND ATTENDANCE SUMMARY



PLAYER	FTM	Ν	DA	PTS	Ν	DA	REB	Ν	DA	AST	Ν	DA	STL	Ν	DA	BLK	Ν	DA	GAMES	Ν	DA	3FGM	Ν	DA
lonescu, S.	500	11		2,500		6/14/25	1,000	107		1,000	48		200	36					200	38		500	74	
Burke, K.	100		6/14/25	500		7/6/24	250	4		100		5/29/25	100		7/8/25				100		6/2/24	100	4	
Stewart, B.	1,400	29		6,000	191		2,500	96		900	6		400	4		500	91		300	19		500	54	
Cloud, N.	600	73		2,500		5/24/25	1,000	3		1,700	62		300		5/27/25				300		6/25/25	300		7/6/25
Davis, K.																								
Davis, M.																								
Fiebich, L.										100	16													
Gardner, R.																								
Harrison, I.	300		9/17/24	1,500		6/30/24	1,250	239		200		7/11/24	200	32		100	7		200		9/13/24			
Johannès, M.				500		7/23/23				200		6/10/25							100	2		200	33	
Jones, J.	800	97		4,000	228		2,500	95		600	65		200		9/3/23	400	19		300	16		300		9/12/24
Sabally, N.							250	5																
Sherrod, J.																								

"N" = Needs, "DA" = Date Acquired

NEW YORK LIBERTY Attendance Summary (As of July 15, 2025)

	top 10 ho	ome attendance			top 10 a	way attendance	
ATTENDANCE	DATE	OPPONENT	RESULT	ATTENDANCE	DATE	OPPONENT	RESULT
17,758	7/11/2024	Chicago Sky	W, 91-76	18,064	6/25/2025	Golden State Valkyries	W, 81-78
17,735	5/18/2024	Indiana Fever	W, 91-80	17,274	5/16/2024	Indiana Fever	W, 102-66
17,415	6/1/2025	Connecticut Sun	W, 100-52	17,274	7/6/2024	Indiana Fever	L, 83-78
17,401	6/2/2024	Indiana Fever	W, 104-68	17,274	6/14/2025	Indiana Fever	L, 102-88
17,344	5/17/2025	Las Vegas Aces	W, 92-78	17,274	5/24/2025	Indiana Fever	W, 90-88
17,265	7/13/2025	Atlanta Dream	W, 79-72	15,800	8/30/2024	Seattle Storm	W, 98-85
16,383	6/19/2025	Phoenix Mercury	L, 89-81	13,106	8/19/2018	Phoenix Mercury	L, 96-85
16,081	6/10/2025	Chicago Sky	W, 85-66	12,500	6/22/2025	Seattle Storm	L, 89-79
15,956	7/3/2025	Los Angeles Sparks	W, 89-79	12,009	6/27/2025	Phoenix Mercury	L, 106-91
15,515	7/6/2025	Seattle Storm	L, 79-70	11,724	8/6/2022	Phoenix Mercury	L, 76-62

OVERALL HOME ATTENDANCE (Regular Season only)

OVERALL HOME ATTENDANCE (Regular Season only)				OVERALL AWAY ATTENDANCE (Regular Season only)			
YEAR	GAMES	TOTAL	AVERAGE	YEAR	GAMES	TOTAL	AVERAGE
2018	17	47,988	2,823	2018	17	127,214	7,483
2019	17	38,067	2,239	2019	17	111,991	6,588
2020	11	0	0	2020	11	0	0
2021	16	28,113	1,757	2021	16	31,805	1,988
2022	18	95,882	5,327	2022	18	106,202	5,900
2023	20	155,535	7,777	2023	20	137,366	6,868
2024	20	254,590	12,730	2024	20	180,403	9,020
2025	11	175,874	15,989	2025	9	97,811	10,868