

NEW YORK LIBERTY 2015 GAME NOTES

MEDIA CONTACT: Vincent Novicki | vincent.novicki@msq.com | (212) 465-5962 | @nyliberty | #NYLiberty

2015 SCHEDULE/RESULTS PRESEASON Friday, May 22 vs. Chicago L, 55-83 (at University of Delaware) Wednesday, May 27 ATLANTA L, 72-85 Monday, June 1 at Minnesota L, 80-85 **REGULAR SEASON** JUNE Friday, June 5 ATLANTA MSG W, 82-73 Saturday, June 6 at Washington L, 62-67 INDIANA MSG W, 86-79 Tuesday, June 9 Thursday, June 11 PHOENIX MSG W, 68-57 WASHINGTON MSG L, 59-74 Sunday, June 14 Friday, June 19 INDIANA MSG L, 63-80 Sunday, June 21 at Atlanta MSG W, 73-64 Friday, June 26 at Tulsa L, 62-71 Sunday, June 28 LOS ANGELES MSG W, 79-70 FSPN2 Tuesday, June 30 at Chicago W. 89-81 JULY MSG W, 79-76 (OT) Thursday, July 9 at Washington Sunday, July 12 at Atlanta MSG L, 76-84 SAN ANTONIO MSG W, 84-68 Wednesday, July 15 Thursday, July 16 CONNECTICUT MSG W, 64-57 W.75-73 Saturday, July 18 at Phoenix MSG Tuesday, July 21 at Seattle ESPN3 W, 81-77 Wednesday, July 22 at Los Angeles MSG W, 59-53 Wednesday, July 29 at Indiana L.72-84 AUGUST SEATTLE Sunday, Aug. 2 MSG W, 78-62 Friday, Aug. 7 at Chicago MSG W, 77-63 CHICAGO Tuesday, Aug. 11 MSG W, 84-63 at Connecticut MSG W, 90-78 Friday, Aug. 14 Saturday, Aug. 15 THI SA MSG-L, 76-81 at San Antonio Wednesday, Aug. 19 MSG W, 73-45 Friday, Aug. 21 ATLANTA MSG W, 78-67 Sunday, Aug. 23 at Indiana MSG L, 79-80 MINNESOTA W, 81-68 Friday, Aug. 28 MSG at Connecticut MSG W, 80-66 Saturday, Aug. 29 SEPTEMBER W, 80-75 (OT) Tuesday, Sept. 1 ATLANTA MSG Thursday, Sept. 3 **CHICAGO** MSG L, 60-82 W, 75-71 at Minnesota MSG Sunday, Sept. 6 Wednesday, Sept. 9 CONNECTICUT MSG W, 74-64 Friday, Sept. 11 WASHINGTON MSG L, 55-82 Sunday, Sept. 13 at Indiana MSG L, 76-81 **Eastern Conference Semifinals** WASHINGTON Friday, Sept. 18 MSG/NBATV L, 83-86 (20T) Sunday, Sept. 20 at Washington FSPN W, 86-68 WASHINGTON Tuesday, Sept. 22 ESPN2 W, 79-74 **Eastern Conference Finals** ESPN2 Wednesday, Sept. 23 INDIANA W, 84-67 Sunday, Sept. 27 at Indiana **ESPN** 1 PM INDIANA* FSPN2 Tuesday, Sept. 29 TRA *If necessary

EASTERN CONFERENCE FINALS GAME 2: NEW YORK LIBERTY AT INDIANA FEVER

NEW YORK LIBERTY (3-1) at INDIANA FEVER (2-2)



Sunday, September 27 • 1:00 PM Indianapolis, Ind. (Bankers Life Fieldhouse) TV: ESPN

SERIES HISTORY

Playoff Record: 2015 Record: Last five meetings: Current Streak: Last Meeting: Tied, 6-6 Indiana leads, 4-2 Indiana, 4-1 W1 NYL 84, IND 67 (September 23, 2015)

LIBERTY LOOKS TO CLOSE OUT INDIANA SUNDAY ON ESPN

One win away from the WNBA Finals, the New York Liberty will look to close out its Eastern Conference Finals series against the Indiana Fever on Sunday afternoon at Bankers Life Fieldhouse at 1 p.m., on ESPN. After falling behind 1-0 in its series against Washington, New York has stormed back to win three-straight playoff games for the second time in franchise history and the first since 1999. In order to advance, the Liberty will have to do something it has not done in its history, win a road playoff game against the Fever. New York is 0-5 all-time in road games against Indiana and 8-20 on the road during the playoffs in its history. The Liberty has been the best road team in the league this season; it is 12-6 away from home.

STOKES AND BOYD NAMED TO 2015 WNBA ALL-ROOKIE TEAMS

The New York Liberty landed two players on the 2015 WNBA All-Rookie Team in Kiah Stokes and Brittany Boyd, who finished second and third respectively in the voting with nine and eight points apiece. Additionally, Stokes finished second in the WNBA Rookie of the Year voting, compiling 16 votes, five fewer than Seattle's Jewell Loyd. Stokes led all rookies in rebounds (6.4), and blocked shots (2.0), also posting three double-doubles, the only rookie to have any this year. Boyd was sixth among league rookies in scoring at 6.6 ppg and was first with 1.2 spg, while also contributing 2.3 assists and 2.7 rebounds per contest. Seattle was the only other team in the league with two All-Rookie team selections.

TALE OI	THE TAPE (PI	ayoffs)
	STAT	
83.0	PPG	82.0
73.8	OPP. PPG	83.0
.464	FG%	472
.416	OPP FG%	
.460	3PT%	299
.424	OPP 3PT%	436
.779	FT%	800
43.5	RPG	
19.3	APG	
7.3	SPG	7.8
11.8	ТО	
4.0	BLK	2.8

NEW YORK STAT LEADERS Category Player

Category	Player	Avg
Scoring:	Tina Charles	21.0
Rebounding:	Kiah Stokes	8.5
Assists:	Tina Charles	5.0
Steals:	Three Players	1.3
Blocks:	Kiah Stokes	1.5
Minutes:	Tina Charles	37.7

INDIANA STAT	LEADERS
Category	Player Avg
Scoring:	Tamika Catchings 19.8
Rebounding:	Erlana Larkins 8.0
Assists:	Briann January 4.0
Steals:	Tamika Catchings 2.0
Blocks:	Erlana Larkins 1.0
Minutes:	Tamika Catchings

	NEW YORK L	IBERTY	PROBA	BLE STAR	RTERS (P	layoff A	verages	
NO.	NAME	POS.	HT.	PPG	RPG	APG	MPG	College
8	Carolyn Swords <i>Returned to the lineup</i>	C to score six	6-6 points on 3	8.0 8-for-3 shoo	5.3 ting in gan	1.0 ne one aga	19.9 inst Indiana.	Liberty
10	Epiphanny Prince Shot 4-for-6 from 3-pe	G pint range	5-9 in game on	15.3 ie against Ir	2.8 ndiana, a ca	3.0 areer-play	32.2 off best from	Rutgers three.
30	Tanisha Wright <i>Tied for sixth in the lea</i>	G gue averag	5-11 ing 4.0 assi	7.5 ists per gam	2.8 e in the 20	4.0 15 playoffs	27.2	Penn State
31	Tina Charles <i>Ranks fourth in scoring</i>	F (21.0 ppg	6-4) and secon	21.0 d in assists	8.0 (5.0) during	5.0 2015 pla	37.7 voffs.	Connecticut
32	Swin Cash Played in career playof	F f game No.	6-1 53 on Tues	3.3 day. Career	1.0 playoff ave	0.5 rage of 10.	20.6 3 ppg.	Connecticut

2015 NEW YORK LIBERTY ROSTER

ALPHABETI	CAL						
No.	Name	Pos	Ht.	Wt.	DOB	College/COUNTRY	Exp.
9	Rebecca Allen	F	6-2	164	11/06/1992	Australia	R
15	Brittany Boyd	G	5-9	156	06/11/1993	California	R
17	Essence Carson	F-G	6-0	163	07/28/1986	Rutgers	7
32	Swin Cash	F	6-1	181	09/22/1979	Connecticut	13
31	Tina Charles	C	6-4	190	12/05/1988	Connecticut	5
10	Epiphanny Prince	G	5-9	167	01/11/1988	Rutgers	5
14	Sugar Rodgers	G	5-9	155	12/08/1989	Georgetown	2
41	Kiah Stokes	C	6-3	190	03/30/1993	Connecticut	R
8	Carolyn Swords	C	6-6	206	07/19/1989	Boston College	3
7	Avery Warley-Talbert	C	6-3	202	05/17/1987	Liberty	3
3	Erica Wheeler	G	5-7	143	05/02/1991	Rutgers	R
2	Candice Wiggins	G	5-11	147	02/14/1987	Stanford	7
30	Tanisha Wright	G	5-11	165	11/29/1983	Penn State	10

	S	VP, Business & Basket J Director of Playe Director, Playe Chief Med Off &	Assistant CoacH Assistant Coach r Development er Performance	Bill Laim Isiah Tho Kristin & Herb Will Katie Sm Teresa W Laura Ra Dr. Lisa C Dr. Jo A. I Dr. Marci	mas ernert liams eatherspoon mus allahan Hannafin		
NUMERICAL							
No.	Name	Pos	Ht.	Wt.	DOB	College/COUNTRY	Exp.
2	Candice Wiggins	G	5-11	147	02/14/1987	Stanford	7
3	Erica Wheeler	G	5-7	143	05/02/1991	Rutgers	R
7	Avery Warley-Talbert	C	6-3	202	05/17/1987	Liberty	3
8	Carolyn Swords	C	6-6	206	07/19/1989	Boston College	3
9	Rebecca Allen	F	6-2	164	11/06/1992	Australia	R
10	Epiphanny Prince	G	5-9	167	01/11/1988	Rutgers	5
14	Sugar Rodgers	G	5-9	155	12/08/1989	Georgetown	2
15	Brittany Boyd	G	5-9	156	06/11/1993	California	R
17	Essence Carson	F-G	6-0	163	07/28/1986	Rutgers	7
30	Tanisha Wright	G	5-11	165	11/29/1983	Penn State	10
31	Tina Charles	C	6-4	190	12/05/1988	Connecticut	5
32	Swin Cash	F	6-1	181	09/22/1979	Connecticut	13
41	Kiah Stokes	C	6-3	190	03/30/1993	Connecticut	R

HOW THE LIBERTY WAS BUILT

WNBA DRAFTEssence CarsonFirst round pick in the 2008 WNBA Draft, seventh overall selection.Brittany BoydFirst round pick in the 2015 WNBA Draft, ninth overall selection.Kiah StokesFirst round pick in the 2015 WNBA Draft, 11th overall selection.

SIGNINGS

Avery Warley-TalbertSigned on June 2, 2014.Carolyn SwordsSigned on February 2, 2015.Tanisha WrightSigned on February 2, 2015.Rebecca AllenSigned on February 2, 2015.Erica WheelerSigned on September 8, 2015.Candice WigginsSigned on March 9, 2015.TRADESTina CharlesAcquired from Connecticut in exchange for Kelsey Bone, 2014 first round pick Alyssa Thomas

Sugar Rodgers Swin Cash Epiphanny Prince

Acquired from Connecticut in exchange for Kelsey Bone, 2014 first round pick Alyssa Thomas and a 2015 first round draft pick. Connecticut sent its 2015 third round pick to New York. Acquired from Minnesota in exchange for the right to swap third round picks in 2015. Acquired from Atlanta in exchange for forward Delisha Milton-Jones. Acquired from Chicago in exchange for guard Cappie Pondexter in 2015.

2015 NEW YORK LIBERTY SPOTTER'S CHART



#15 BRITTANY BOYD GUARD | FIRST SEASON



#17 ESSENCE CARSON GUARD | EIGHTH SEASON



#32 SWIN CASH FORWARD | 14TH SEASON



#31 TINA CHARLES FORWARD | SIXTH SEASON



#10 EPIPHANNY PRINCE GUARD | SIXTH SEASON



#14 SUGAR RODGERS GUARD | THIRD SEASON



#41 KIAH STOKES CENTER | FIRST SEASON






#7 AVERY WARLEY-TALBERT CENTER | FOURTH SEASON



BILL LAIMBEER HEAD COACH | THIRD SEASON



#3 ERICA WHEELER GUARD | FIRST SEASON



HERB WILLIAMS ASST. COACH | FIRST SEASON



#2 CANDICE WIGGINS GUARD | EIGHTH SEASON




KATIE SMITH ASST. COACH | SECOND SEASON



#30 TANISHA WRIGHT GUARD | 11TH SEASON



TERESA WEATHERSPOON DIR. PLAYER DEVELOPMENT FIRST SEASON



11TH SEASON (THIRD WITH NEW YORK) • NOTRE DAME '79 186-145 (.562) OVERALL RECORD | 49-53 (.480) WITH NEW YORK | 46-28 (.622) PLAYOFFS

Bill Laimbeer, a WNBA Coach of the Year and threetime WNBA Champion, enters his third season as head coach of the New York Liberty.

Laimbeer previously spent eight seasons from 2002-09 as general manager and head coach of the Detroit Shock (now Tulsa Shock), where he earned WNBA Coach of the Year honors in his first full season as head coach (2003). He took over a team that finished 9-23 in the previous year and led them to a league-best 25 wins the following season. The 16-win improvement

was the largest in WNBA history. Laimbeer led the Shock to a 137-93 (.596) overall record, including six-straight playoff appearances as the squad won the WNBA Championship in 2003, 2006 and 2008.

As general manager of the Shock, Laimbeer made several key moves during his tenure that were integral in Detroit capturing three WNBA Championships, which still stand as second most in league history. In his first full season, Laimbeer drafted former All-Star and 2003 Rookie of the Year Cheryl Ford. He also acquired the Finals MVP that year Ruth Riley in the WNBA dispersal draft.

Prior to returning to the WNBA, Laimbeer spent two seasons as an assistant in the NBA with the Minnesota Timberwolves (2009-2011).

A 14-year NBA veteran, Laimbeer was a four-time All-Star for the Detroit Pistons. As a member of the famed "Bad Boys," Laimbeer totaled 13,790 points and 10,400 rebounds in his career, becoming just the 19th player in NBA history to eclipse 10,000 in both categories. A key member of back-to-back NBA Championships in 1989 and 1990, he had his jersey No. 40 retired by the franchise in 1995. Laimbeer played college ball at Notre Dame from 1975-79, graduating with a degree in economics in 1979.

Laimbeer and his wife Chris are parents to their son Eric and daughter Keri.

- Started in the WNBA by spending eight seasons as head coach of the Detroit Shock from 2002-09
- Three-time WNBA Champion (2003, 2006 and 2008)
- 2003 WNBA Coach of the Year
- 2015 WNBA Coach of the Year
- Went 137-93 as head coach of Detroit, including six-straight playoff appearances
- 14-year NBA veteran and four-time All-Star
- Won back-to-back NBA Championships in 1989 and 1990 with the Detroit Pistons
- Had his #40 retired by the Detroit Pistons in 1995.
- Played collegiately at Notre Dame from 1975-79.

LAIMBEER'S CAREER COACHING RECORD

Season 2002	Team Detroit Shock	Record 9-13 (.409)	Postseason Finish
2003	Detroit Shock	25-9 (.735)	WNBA Championship
2004	Detroit Shock	17-17 (.500)	Eastern Conference Semifinal
2005	Detroit Shock	16-18 (.471)	Eastern Conference Semifinal
2006	Detroit Shock	23-11 (.676)	WNBA Championship
2007	Detroit Shock	24-10 (.706)	WNBA Finals
2008	Detroit Shock	22-12 (.647)	WNBA Championship
2009	Detroit Shock	1-2 (.333)	
2013	New York Liberty	11-23 (.323)	
2014	New York Liberty	15-19 (.441)	
2015	New York Liberty	23-11 (.677)	
		186-145 (.562)	



ASSISTANT COACH HERB WILLIAMS FIRST SEASON

2015 LIBERTY COACHING STAFF



ASSISTANT COACH KATIE SMITH SECOND SEASON



DIR. PLAYER DEVELOPMENT TERESA WEATHERSPOON FIRST SEASON



DIR. PLAYER PERFORMANCE LAURA RAMUS FOURTH SEASON

2015 NEW YORK LIBERTY OVERALL STATISTICS (23-11)

						3-POINT				R	EBOU	NDS						
NO	PLAYER	GP-GS	MIN	FGM-FGA	FG%	FGM-FGA	FG%	FTM-FTA	FT%	OFF	DEF	TOT/AVG	AST	PF-DQ	STL	T0	BLK	PTS/AVG
31	Charles, T	34-34	1052:45	243-531	.458	1-5	.200	93-130	.715	72	216	288/8.5	83	56-0	24	82	23	580/17.1
10	Prince, E	24-23	685:49	136-291	.467	26-73	.356	63-70	.900	19	51	70/2.9	82	32-0	47	38	5	361/15.0
14	Rodgers, S	33-5	618:14	84-247	.340	41-128	.320	59-67	.881	23	50	73/2.2	48	70-0	24	33	7	268/8.1
30	Wright, T	34-34	805:19	89-212	.420	12-33	.364	60-71	.845	22	59	81/2.4	119	68-0	28	73	3	250/7.4
15	Boyd, B	30-4	430:00	59-151	.391	8-30	.267	72-101	.713	17	64	81/2.7	70	58-0	35	48	2	198/6.6
17	Carson, E	33-12	642:23	78-205	.380	12-49	.245	34-44	.773	18	57	75/2.3	43	38-0	14	35	6	202/6.1
41	Stokes, K	34-6	862:20	82-150	.547	0-2	.000	33-48	.688	60	159	219/6.4	26	76-1	24	37	67	197/5.8
8	Swords, C	34-22	510:15	67-132	.508	0-0	.000	38-47	.809	51	85	136/4.0	20	95-1	18	37	22	172/5.1
3	Wheeler, E	3-0	25:32	5-13	.385	0-5	.000	4-4	1.000	0	4	4/1.3	1	2-0	4	4	0	14/4.7
32	Cash, S	34-28	591:42	53-141	.376	8-34	.235	40-55	.727	23	59	82/2.4	47	49-0	9	37	3	154/4.5
9	Allen, R	2-0	34:05	3-10	.300	0-4	.000	0-0	.000	2	7	9/4.5	0	1-0	3	3	2	6/3.0
2	Wiggins, C	32-2	412:49	28-88	.318	20-51	.392	13-19	.684	7	53	60/1.9	26	42-0	13	32	3	89/2.8
7	Warley-Talbert, A	26-0	178:53	13-37	.351	0-0	.000	12-18	.667	24	47	71/2.7	4	29-0	7	21	3	38/1.5
	Team											256				17		
	New York Liberty	34-170	6850:00	940-2208	.426	128-414	.309	521-674	.773	338	911	1505/44.3	569	616-2	250	497	146	2529/74.4
	Team											284				47		
	OPPONENTS	34-170	6850:00	855-2176	.393	196-564	.348	510-629	.811	252	820	1356/39.9	532	633-5	246	495	131	2416/71.1

				SING	LE GAM	E HIGHS	;		AVERAGE PER GAME								AVERAGE PER 48 MIN							
NO	PLAYER	MIN	REB	AST	STL	T0	BLK	PTS	MIN	REB	AST	STL	T0	BLK	PTS	REB	AST	STL	T0	BLK	PTS			
31	Charles, T	42:07	14	5	3	5	3	31	30:57	8.5	2.4	0.7	2.4	0.7	17.1	10.9	3.2	0.9	3.1	0.9	22.0			
10	Prince, E	36:12	7	6	6	4	1	30	28:34	2.9	3.4	2.0	1.6	0.2	15.0	4.1	4.8	2.7	2.2	0.3	21.1			
14	Rodgers, S	32:14	8	5	4	3	1	23	18:44	2.2	1.5	0.7	1.0	0.2	8.1	4.7	3.1	1.6	2.1	0.5	17.3			
30	Wright, T	32:35	7	9	2	7	1	16	23:41	2.4	3.5	0.8	2.1	0.1	7.4	4.0	5.9	1.4	3.6	0.1	12.4			
15	Boyd, B	26:25	6	6	4	6	2	22	14:20	2.7	2.3	1.2	1.6	0.1	6.6	7.5	6.5	3.3	4.5	0.2	18.4			
17	Carson, E	32:13	8	7	3	3	1	16	19:27	2.3	1.3	0.4	1.1	0.2	6.1	4.7	2.7	0.9	2.2	0.4	12.6			
41	Stokes, K	35:33	11	4	4	5	8	13	25:21	6.4	0.8	0.7	1.1	2.0	5.8	10.2	1.2	1.1	1.7	3.1	9.1			
8	Swords, C	27:14	10	3	3	3	5	12	15:00	4.0	0.6	0.5	1.1	0.6	5.1	10.7	1.6	1.4	2.9	1.7	13.5			
3	Wheeler, E	17:55	2	1	3	2	0	10	8:30	1.3	0.3	1.3	1.3	0.0	4.7	6.3	1.6	6.3	6.3	0.0	21.9			
32	Cash, S	26:16	8	7	2	5	1	15	17:24	2.4	1.4	0.3	1.1	0.1	4.5	5.5	3.2	0.6	2.5	0.2	10.4			
9	Allen, R	19:12	6	0	3	2	2	6	17:02	4.5	0.0	1.5	1.5	1.0	3.0	10.6	0.0	3.5	3.5	2.3	7.0			
2	Wiggins, C	23:09	5	4	2	3	1	15	12:54	1.9	0.8	0.4	1.0	0.1	2.8	5.8	2.5	1.3	3.1	0.3	8.6			
7	Warley-Talbert, A	26:53	10	1	2	3	2	12	6:52	2.7	0.2	0.3	0.8	0.1	1.5	15.9	0.9	1.6	4.7	0.7	8.5			

2015 INDIANA FEVER OVERALL STATISTICS (20-14)

						3-POINT				R	EBOU	NDS						
NO	PLAYER	GP-GS	MIN	FGM-FGA	FG%	FGM-FGA	FG%	FTM-FTA	FT%	OFF	DEF	TOT/AVG	AST	PF-DQ	STL	T0	BLK	PTS/AVG
24	Catchings, T	30-30	798:31	125-327	.382	18-61	.295	125-144	.868	51	162	213/7.1	67	76-0	55	50	24	393/13.1
42	Johnson, S	31-27	810:45	121-259	.467	31-75	.413	66-82	.805	39	114	153/4.9	74	67-2	35	56	5	339/10.9
25	Coleman, M	34-34	841:54	127-331	.384	42-125	.336	59-79	.747	33	87	120/3.5	54	65-0	42	63	10	355/10.4
1	Zellous, S	23-1	511:15	61-161	.379	7-29	.241	64-83	.771	13	42	55/2.4	43	68-2	22	27	8	193/8.4
12	Kizer, L	33-14	590:36	112-228	.491	0-2	.000	51-58	.879	43	73	116/3.5	13	91-1	19	46	8	275/8.3
20	January, B	29-29	784:03	81-190	.426	25-58	.431	49-58	.845	14	38	52/1.8	98	65-0	30	63	6	236/8.1
11	Achonwa, N	28-17	484:21	88-160	.550	0-0	.000	47-63	.746	40	57	97/3.5	17	58-0	14	37	14	223/8.0
5	Clarendon, L	29-12	601:56	77-173	.445	13-32	.406	26-34	.765	28	50	78/2.7	57	57-0	20	47	0	193/6.7
8	Lucas, M	30-0	450:37	54-145	.372	31-83	.373	31-37	.838	1	24	25/0.8	26	42-0	11	19	3	170/5.7
33	Howard, N	30-2	343:19	47-124	.379	0-2	.000	31-43	.721	28	51	79/2.6	13	61-0	13	28	13	125/4.2
2	Larkins, E	21-3	351:48	24-59	.407	0-0	.000	26-38	.684	34	54	88/4.2	28	34-0	20	15	4	74/3.5
32	Pohlen, J	26-1	258:33	21-52	.404	15-38	.395	6-8	.750	5	17	22/0.8	16	23-0	13	11	1	63/2.4
14	Butler, B	3-0	22:32	1-5	.200	0-1	.000	0-0	.000	0	2	2/0.7	0	1-0	1	1	1	2/0.7
	Team											279				27		
	Indiana Fever	34-170	6850:00	939-2214	.424	182-506	.360	581-727	.799	329	771	1379/40.6	506	708-5	295	490	97	2641/77.7
	Team											279				45		
	OPPONENTS	34-170	6850:00	945-2149	.440	153-509	.301	534-683	.782	287	829	1395/41.0	536	703-5	264	552	167	2577/75.8

2015 NEW YORK LIBERTY VS. INDIANA FEVER REGULAR SEASON STATISTICS (1-4)

						3-POINT				R	EBOU	NDS						
NO	PLAYER	GP-GS	MIN	FGM-FGA	FG%	FGM-FGA	FG%	FTM-FTA	FT%	OFF	DEF	TOT/AVG	AST	PF-DQ	STL	TO	BLK	PTS/AVG
31	Charles, T	5-5	144:27	31-63	.492	0-1	.000	12-18	.667	7	22	29/5.8	16	11-0	4	11	6	74/14.8
10	Prince, E	3-3	83:14	13-35	.371	2-12	.167	8-9	.889	0	6	6/2.0	10	4-0	7	7	1	36/12.0
30	Wright, T	5-5	119:40	21-45	.467	4-7	.571	6-7	.857	6	9	15/3.0	15	15-0	3	8	2	52/10.4
15	Boyd, B	4-2	78:48	11-27	.407	1-4	.250	10-15	.667	5	7	12/3.0	13	7-0	3	9	0	33/8.3
14	Rodgers, S	5-0	100:01	13-37	.351	5-20	.250	7-8	.875	3	7	10/2.0	9	12-0	4	6	2	38/7.6
17	Carson, E	5-2	95:14	11-29	.379	3-7	.429	10-10	1.000	3	7	10/2.0	4	3-0	4	7	1	35/7.0
41	Stokes, K	5-2	120:25	14-20	.700	0-1	.000	3-5	.600	8	17	25/5.0	2	16-1	1	6	7	31/6.2
32	Cash, S	5-3	92:18	9-24	.375	1-6	.167	12-15	.800	4	10	14/2.8	5	8-0	1	4	0	31/6.2
8	Swords, C	5-3	54:24	8-16	.500	0-0	.000	9-10	.900	4	10	14/2.8	5	18-0	1	4	2	25/5.0
3	Wheeler, E	1-0	4:42	2-4	.500	0-1	.000	0-0	.000	0	2	2/2.0	0	0-0	1	2	0	4/4.0
7	Warley-Talbert, A	5-0	47:17	4-9	.444	0-0	.000	4-6	.667	5	12	17/3.4	2	8-0	1	5	0	12/2.4
2	Wiggins, C	5-0	59:30	2-10	.200	1-5	.200	0-0	.000	1	7	8/1.6	4	6-0	6	5	0	5/1.0
	Team											36				3		
	New York Liberty	5-25	1000:00	139-319	.436	17-64	.266	81-103	.786	46	116	198/39.6	85	108-1	36	77	21	376/75.2
	Team											41				7		
	OPPONENTS	5-25	1000:00	132-310	.426	38-90	.422	102-120	.850	39	120	200/40.0	79	94-1	37	74	15	404/80.8

2015 INDIANA FEVER VS. NEW YORK LIBERTY REGULAR SEASON STATISTICS (4-1)

						3-POINT				R	EBOU	NDS						
NO	PLAYER	GP-GS	MIN	FGM-FGA	FG%	FGM-FGA	FG%	FTM-FTA	FT%	OFF	DEF	TOT/AVG	AST	PF-DQ	STL	T0	BLK	PTS/AVG
1	Zellous, S	3-0	69:34	13-27	.481	3-7	.429	12-17	.706	1	7	8/2.7	5	6-0	3	6	1	41/13.7
42	Johnson, S	5-4	123:22	18-38	.474	6-13	.462	12-14	.857	5	18	23/4.6	13	5-0	2	8	1	54/10.8
8	Lucas, M	5-0	88:42	14-31	.452	10-22	.455	12-13	.923	1	5	6/1.2	6	5-0	4	3	1	50/10.0
12	Kizer, L	4-1	78:28	13-26	.500	0-0	.000	13-13	1.000	8	9	17/4.3	0	15-1	1	9	0	39/9.8
11	Achonwa, N	5-4	92:54	17-28	.607	0-0	.000	14-16	.875	5	11	16/3.2	2	13-0	5	7	4	48/9.6
24	Catchings, T	5-5	126:54	11-49	.224	2-13	.154	20-24	.833	5	27	32/6.4	7	13-0	6	6	6	44/8.8
20	January, B	5-5	125:23	15-33	.455	7-10	.700	6-7	.857	3	11	14/2.8	21	10-0	3	8	0	43/8.6
5	Clarendon, L	4-1	86:46	10-24	.417	4-6	.667	6-6	1.000	2	9	11/2.8	8	5-0	3	6	0	30/7.5
25	Coleman, M	5-5	108:20	12-37	.324	6-18	.333	5-6	.833	3	11	14/2.8	13	6-0	5	8	1	35/7.0
2	Larkins, E	2-0	50:58	5-6	.833	0-0	.000	2-4	.500	5	7	12/6.0	4	6-0	5	2	0	12/6.0
33	Howard, N	4-0	32:12	3-9	.333	0-0	.000	0-0	.000	1	4	5/1.3	0	8-0	0	4	1	6/1.5
32	Pohlen, J	3-0	14:51	1-2	.500	0-1	.000	0-0	.000	0	1	1/0.3	0	2-0	0	0	0	2/0.7
14	Butler, B	1-0	1:37	0-0	.000	0-0	.000	0-0	.000	0	0	0/0.0	0	0-0	0	0	0	0/0.0
	Team											41				7		
	Indiana Fever	5-25	1000:00	132-310	.426	38-90	.422	102-120	.850	39	120	200/40.0	79	94-1	37	74	15	404/80.8
	Team											36				3		
	OPPONENTS	5-25	1000:00	139-319	.436	17-64	.266	81-103	.786	46	116	198/39.6	85	108-1	36	77	21	376/75.2

2015 NEW YORK LIBERTY PLAYOFFS STATISTICS (3-1)

						3-POINT				R	EBOU	NDS						
NO	PLAYER	GP-GS	MIN	FGM-FGA	FG%	FGM-FGA	FG%	FTM-FTA	FT%	OFF	DEF	TOT/AVG	AST	PF-DQ	STL	TO	BLK	PTS/AVG
31	Charles, T	4-4	150:59	37-85	.435	1-1	1.000	9-11	.818	6	26	32/8.0	20	10-0	1	5	3	84/21.0
10	Prince, E	4-4	128:49	22-53	.415	9-18	.500	8-9	.889	3	8	11/2.8	12	6-0	5	6	1	61/15.3
14	Rodgers, S	4-0	76:01	15-37	.405	7-15	.467	13-15	.867	4	4	8/2.0	12	6-0	5	4	1	50/12.5
41	Stokes, K	4-0	105:19	16-26	.615	0-0	.000	6-7	.857	14	20	34/8.5	0	5-0	4	4	6	38/9.5
8	Swords, C	3-3	59:46	10-14	.714	0-0	.000	4-6	.667	9	7	16/5.3	3	7-0	1	4	2	24/8.0
30	Wright, T	4-4	108:59	13-25	.520	1-3	.333	3-5	.600	2	9	11/2.8	16	8-0	4	5	0	30/7.5
32	Cash, S	4-4	82:27	2-7	.286	1-4	.250	8-12	.667	1	11	12/3.0	7	9-0	3	4	3	13/3.3
17	Carson, E	4-0	52:42	6-15	.400	0-1	.000	1-1	1.000	1	3	4/1.0	2	4-0	0	2	0	13/3.3
2	Wiggins, C	4-0	58:50	4-9	.444	4-8	.500	0-0	.000	2	5	7/1.8	5	13-0	5	5	0	12/3.0
7	Warley-Talbert, A	3-1	18:55	2-3	.667	0-0	.000	1-2	.500	1	1	2/0.7	0	6-0	1	0	0	5/1.7
3	Wheeler, E	2-0	7:13	1-2	.500	0-0	.000	0-0	.000	0	0	0/0.0	0	2-0	0	2	0	2/1.0
	Team											37				6		
	New York Liberty	4-20	850:00	128-276	.464	23-50	.460	53-68	.779	43	94	174/43.5	77	76-0	29	47	16	332/83.0
	Team											36				5		
	OPPONENTS	4-20	850:00	106-255	.416	28-66	.424	55-71	.775	30	88	154/38.5	58	67-1	26	49	16	295/73.8

				SING	GLE GAM	E HIGH	5				AVER	AGE PEF	GAME				AVER	AGE PE	R 48 MI	N	
NO	PLAYER	MIN	REB	AST	STL	T0	BLK	PTS	MIN	REB	AST	STL	T0	BLK	PTS	REB	AST	STL	T0	BLK	PTS
31	Charles, T	45:19	12	9	1	2	2	22	37:44	8.0	5.0	0.3	1.3	0.8	21.0	8.5	5.3	0.3	1.3	0.8	22.3
10	Prince, E	44:09	5	4	2	2	1	26	32:12	2.8	3.0	1.3	1.5	0.3	15.3	3.4	3.7	1.6	1.9	0.3	18.9
14	Rodgers, S	26:12	3	5	2	2	1	20	19:00	2.0	3.0	1.3	1.0	0.3	12.5	4.2	6.3	2.6	2.1	0.5	26.3
41	Stokes, K	30:27	13	0	1	2	3	21	26:19	8.5	0.0	1.0	1.0	1.5	9.5	12.9	0.0	1.5	1.5	2.3	14.4
8	Swords, C	26:29	9	1	1	2	1	12	19:55	5.3	1.0	0.3	1.3	0.7	8.0	10.7	2.0	0.7	2.7	1.3	16.1
30	Wright, T	41:24	3	6	2	2	0	13	27:14	2.8	4.0	1.0	1.3	0.0	7.5	4.0	5.9	1.5	1.8	0.0	11.0
32	Cash, S	38:09	5	4	1	3	1	10	20:36	3.0	1.8	0.8	1.0	0.8	3.3	5.8	3.4	1.5	1.9	1.5	6.3
17	Carson, E	23:24	2	1	0	2	0	9	13:10	1.0	0.5	0.0	0.5	0.0	3.3	3.0	1.5	0.0	1.5	0.0	9.9
2	Wiggins, C	20:10	3	2	3	3	0	12	14:42	1.8	1.3	1.3	1.3	0.0	3.0	4.8	3.4	3.4	3.4	0.0	8.2
7	Warley-Talbert, A	9:28	1	0	1	0	0	2	6:18	0.7	0.0	0.3	0.0	0.0	1.7	4.2	0.0	2.1	0.0	0.0	10.6
3	Wheeler, E	4:07	0	0	0	2	0	2	3:36	0.0	0.0	0.0	1.0	0.0	1.0	0.0	0.0	0.0	11.1	0.0	11.1

2015 INDIANA FEVER PLAYOFFS STATISTICS (2-2)

						3-POINT				R	EBOU	NDS						
NO	PLAYER	GP-GS	MIN	FGM-FGA	FG%	FGM-FGA	FG%	FTM-FTA	FT%	OFF	DEF	TOT/AVG	AST	PF-DQ	STL	T0	BLK	PTS/AVG
24	Catchings, T	4-4	132:02	24-49	.490	8-19	.421	23-27	.852	4	21	25/6.3	13	12-0	8	7	3	79/19.8
42	Johnson, S	4-4	122:35	25-49	.510	3-13	.231	3-3	1.000	8	8	16/4.0	6	7-0	3	3	1	56/14.0
25	Coleman, M	4-4	109:57	18-47	.383	7-20	.350	6-10	.600	2	8	10/2.5	4	9-0	6	5	0	49/12.3
2	Larkins, E	4-3	118:01	15-24	.625	0-0	.000	8-9	.889	15	17	32/8.0	7	9-0	3	7	4	38/9.5
1	Zellous, S	4-0	92:59	16-28	.571	0-1	.000	5-6	.833	3	12	15/3.8	11	7-0	4	5	2	37/9.3
20	January, B	4-4	113:31	13-30	.433	2-10	.200	6-7	.857	1	9	10/2.5	16	6-0	4	9	0	34/8.5
12	Kizer, L	2-0	13:30	7-13	.538	0-0	.000	0-0	.000	5	0	5/2.5	0	0-0	0	0	0	14/7.0
11	Achonwa, N	4-1	31:49	3-13	.231	0-0	.000	3-6	.500	2	5	7/1.8	1	8-0	0	6	1	9/2.3
8	Lucas, M	1-0	9:20	1-2	.500	0-0	.000	0-0	.000	0	0	0/0.0	0	0-0	0	1	0	2/2.0
33	Howard, N	2-0	6:36	2-3	.667	0-0	.000	0-0	.000	1	0	1/0.5	1	0-0	2	0	0	4/2.0
5	Clarendon, L	4-0	25:54	2-5	.400	0-0	.000	2-2	1.000	1	2	3/0.8	5	1-0	1	1	0	6/1.5
32	Pohlen, J	3-0	23:46	0-4	.000	0-4	.000	0-0	.000	0	1	1/0.3	1	1-0	0	0	0	0/0.0
	Team											27				2		
	Indiana Fever	4-20	800:00	126-267	.472	20-67	.299	56-70	.800	42	83	152/38.0	65	60-0	31	46	11	328/82.0
	Team											21				2		
	OPPONENTS	4-20	800:00	136-275	.495	24-55	.436	36-43	.837	39	89	149/37.3	83	76-2	20	48	24	332/83.0

Date	Opponent	W/L	Team/Opp	Home	Road	Total	High Scoring	High Rebounds	High Assists	Opponent Scoring	Atter
Jun 5	ATLANTA	W	82-73	1-0	0-0	1-0	Charles-17	Charles-12	Wright-5	McCoughtry-27	8,910
Jun 6	at Washington	L	62-67	1-0	0-1	1-1	Charles-18	Stokes-9	Cash-4	Meesseman-16	7,400
Jun 9	INDIANA	W	86- 79	2-0	0-1	2-1	Charles-21	Stokes-6 Boyd-5	Wright-5	Clarendon-14	5,663
Jun 11	PHOENIX	W	68- 57	3-0	0-1	3-1	Charles-19	Stokes-11 Charles-11	Boyd-3 Carson-3	Bonner-22	5,817
Jun 14	WASHINGTON	L	59- 74	3-1	0-1	3-2	Swords-12 Carson-12	Rodgers-7	Rodgers-5	Latta-20	7,629
Jun 19	INDIANA	L	63-80	3-2	0-1	3-3	Wright-12	Charles-8 Stokes-8	Charles-5	Lucas-23	7,815
Jun 21	at Atlanta	W	73-64	3-2	1-1	4-3	Boyd-18	Charles-12	Rodgers-4	McCoughtry-17	5,805
Jun 26	at Tulsa	L	62-71	3-2	1-2	4-4	Rodgers-12	Charles-8	Wright-5	Williams-11	5,125
Jun 28	LOS ANGELES	W	79-70	4-2	1-2	5-4	Rodgers-23	Charles-9	Wright-7	Toliver-30	8,926
Jun 30	at Chicago	W	89-81	4-2	2-2	6-4	Charles-26	Charles-11	Carson-7	Delle Donne-26	5,048
July 9	at Washington	W	79-76 (OT)	4-2	3-2	7-4	Charles-21	Charles-10	Rodgers-2 Wright-2 Prince-2	Dolson-22	7,028
July 12	at Atlanta	L	76-84	4-2	3-3	7-5	Charles-22	Charles-7	Wright-4 Prince-4	McCoughtry-32	6,028
July 15	SAN ANTONIO	W	84-68	5-2	3-3	8-5	Carson-16	Cash-8	Wright-5 Rodgers-5	Robinson-18	18,61
July 16	CONNECTICUT	W	64-57	6-2	3-3	9-5	Charles-22	Charles-12	Wright-5	Bentley-15	8,81
July 18	at Phoenix	W	75-73	6-2	4-3	10-5	Charles-18	Charles-14	Prince-4	Griner-15	10,09
July 21	at Seattle	W	81-77	6-2	5-3	11-5	Charles-30	Wright-6	Wright-5	Tokashiki-14 Bird-14	4,978
July 22	at Los Angeles	W	59-53	6-2	6-3	12-5	Charles-14	Charles-14	Rodgers-2 Boyd-2	Toliver-16	5,411
July 29	at Indiana	L	72-84	6-2	6-4	12-6	Charles-18	Charles-8	Prince-4	Johnson-19	6,807
Aug 2	SEATTLE	W	78-62	7-2	6-4	13-6	Charles-29	Charles-8	Prince-5 Wright-5	Bird-14	10,68
Aug 7	at Chicago	W	77-63	7-2	7-4	14-6	Prince-30	Charles-12	Prince-5	Delle Donne-17	5,992
Aug 11	CHICAGO	W	84-63	8-2	7-4	15-6	Prince-22	Stokes-11	Charles-4 Wright-4	Pondexter-23	9,98
Aug 14	at Connecticut	W	90-78	8-2	8-4	16-6	Charles-31	Charles-8	Wright-9	Bentley-19	5,827
Aug 15	TULSA	L	76-81	8-3	8-4	16-7	Boyd-22	Charles-9	Prince-5	Sims-27	9,85
Aug 19	at San Antonio	W	73-45	8-3	9-4	17-7	Charles-18	Stokes-11	Prince-6	McBride-11	3,626
Aug 21	ATLANTA	W	78-67	9-3	9-4	18-7	Charles-25	Stokes-9	Wright-6	Hayes-17	9,30
Aug 23	at Indiana	L	79-80	9-3	9-5	18-8	Charles-18	Wright-7	Wright-6 Boyd-6	Catchings-14	7,240
Aug 28	MINNESOTA	W	81-68	10-3	9-5	19-8	Prince-22	Charles-11 Stokes-11	Wright-6	Moore-25	10,0
Aug 29	at Connecticut	W	80-66	10-3	10-5	20-8	Prince-18	Stokes-10	Charles-5	Bone-22	5,874
Sept 1	ATLANTA	W	80-75 (OT)	11-3	10-5	21-8	Rodgers-23	Stokes-7	Wright-4 Rodgers-4	McCoughtry-26	7,482
Sept 3	CHICAGO	L	60-82	11-4	10-5	21-9	Charles-17	Charles-8 Carson-8	Charles-3 Swords-3	Vandersloot-21	8,496
Sept 6	at Minnesota	W	75-71	11-4	11-5	22-9	Charles-18 Prince-18	Charles-14	Wright-7 Cash-7	Moore-23	9,12
Sept 9	CONNECTICUT	W	74-64	12-4	11-5	23-9	Prince-25	Charles-13	Prince-5	Bone-19	7,898
Sept 11	WASHINGTON	L	55-82	12-5	11-5	23-10	Warley-Talbert 12	Warley-Talbert-6 Cash-6	Rodgers-2 Charles-2	Ruffin-Pratt-15	9,74
Sept 13	at Indiana	L	76-81	12-5	11-6	23-11	Rodgers-15	Warley-Talbert-10	Rodgers-4 Charles-4	Zellous-22	9,21

			2	2015 NEW	YORK LI	BERTY P	OSTSEASON GA	ME-BY-GAME			
Date	Opponent	W/L	Team/Opp	Home	Road	Total	High Scoring	High Rebounds	High Assists	Opponent Scoring	Atten.
Eastern Con	iference Semifinal	s									
Sept 18	WASHINGTON	L	83-96 (20T)	0-1	0-0	0-1	Prince-26	Swords-9 Stokes-9	Charles-5	Latta-15	10,120
Sept 20	at Washington	W	86-68	0-1	1-0	1-1	Charles-22	Stokes-7	Wright-6	Hill-19	6,619
Sept. 22	WASHINGTON	W	79-74	1-1	1-0	2-1	Charles-22	Stokes-13	Wright-5	Latta-18	9,255
Eastern Con	iference Finals										
Sept. 23	INDIANA	W	84-67	2-1	1-0	3-1	Stokes-21	Charles-7	Charles-9	Johnson-12	7,229
Sept. 27	at Indiana										

				2015	NFW Y	ORKI	IRFRT	Y RFGI	II AR S	EASO	LGAM	E-RY	-GAN	NE TOTAL	S					
				2013			19310	1 11 5 1		Engle	(GAIN	6 91	9 m							
TEAM	DATE	MIN	FGM	FGA	FG%	3PM	3PA	3P%	FTM	FTA	FT%	OR	DR	REB	AST	STL	BLK	то	PF	PTS
atlanta	6.5	200	29	FGA 60	.483	3 PM	3PA 15	.200	21	26	.808	4	28	32	ASI 16	13	4	15	20	82
at Washington	6.6	200	29	60	.465	1	10	.200	17	20	.808	8	33	41	15	2	7	17	20 19	62
INDIANA	6.9	200	22	59	.307	5	12	.100	23	32	.719	7	20	27	23	7	7	12	18	86
PHOENIX	6.11	200	28	70	.400	3	12	.250	9	11	.818	, 16	35	51	15	4	, 7	17	15	68
WASHINGTON	6.14	200	22	70	.310	1	8	.125	14	15	.933	17	26	43	18	7	4	19	19	59
INDIANA	6.19	200	23	62	.371	4	15	.125	13	16	.813	11	26	37	13	5	1	16	21	63
at Atlanta	6.21	200	25	60	.417	3	9	.333	20	25	.800	11	27	38	15	11	8	21	22	73
at Tulsa	6.26	200	22	52	.423	3	5	.600	15	20	.750	6	26	32	13	4	8	26	25	62
LOS ANGELES	6.28	200	29	60	.483	5	14	.357	16	23	.696	5	26	31	23	3	4	9	20	79
at Chicago	6.30	200	30	66	.455	9	19	.474	20	22	.909	9	31	40	26	7	4	12	18	89
at Washington	7.9	225	28	68	.412	2	12	.167	21	25	.840	15	29	44	9	5	7	16	22	79
at Atlanta	7.12	200	25	60	.417	3	11	.273	23	34	.676	14	17	31	16	9	1	17	28	76
SAN ANTONIO	7.15	200	35	73	.479	5	15	.333	9	14	.643	11	28	39	22	7	8	12	18	84
CONNECTICUT	7.16	200	21	61	.344	3	14	.214	19	27	.704	7	34	41	10	8	10	13	9	64
at Phoenix	7.18	200	25	77	.325	4	11	.364	21	27	.778	17	28	45	11	10	3	9	14	75
at Seattle	7.21	200	35	72	.486	2	10	.200	9	14	.643	10	22	32	20	7	2	10	15	81
at Los Angeles	7.22	200	17	66	.258	0	8	.000	25	34	.735	19	36	55	8	8	4	13	14	59
at Indiana	7.29	200	28	58	.483	2	9	.222	14	18	.778	7	20	27	13	8	6	21	23	72
SEATTLE	8.2	200	31	68	.456	3	8	.375	13	18	.722	8	29	37	22	12	5	10	13	78
at Chicago	8.7	200	27	65	.415	6	16	.375	17	24	.708	6	37	43	15	7	4	14	21	77
CHICAGO	8.11	200	33	65	.508	6	11	.545	12	14	.857	7	28	35	21	9	2	14	15	84
at Connecticut	8.14	200	37	73	.507	4	8	.500	12	14	.857	9	18	27	24	10	3	7	11	90
TULSA	8.15	200	23	57	.404	6	18	.333	24	31	.774	6	18	24	14	5	2	12	23	76
at San Antonio	8.19	200	30	63	.476	4	9	.444	9	14	.643	9	34	43	19	11	3	15	20	73
ATLANTA	8.21	200	30	64	.469	5	13	.385	13	15	.867	13	25	38	21	6	3	16	14	78
at Indiana	8.23	200	32	68	.471	2	8	.250	13	18	.722	10	22	32	19	8	5	10	21	79
MINNESOTA	8.28	200	34	67	.507	4	14	.286	9	10	.900	9	32	41	18	6	2	14	23	81
at Connecticut	8.29	200	33	59	.559	2	9	.222	12	15	.800	5	25	30	17	10	2	15	12	80
ATLANTA	9.1	225	26	70	.371	8	21	.381	20	26	.769	12	22	34	18	10	6	14	16	80
CHICAGO	9.3	200	23	66	.348	0	7	.000	14	21	.667	11	25	36	12	6	4	11	14	60
at Minnesota	9.6	200	31	70	.443	7	17	.412	6	8	.750	10	21	31	22	7	6	12	17	75
CONNECTICUT	9.9	200	30	64	.469	6	13	.462	8	11	.727	10	34	44	15	4	1	12	18	74
WASHINGTON	9.11	200	20	62	.323	3	13	.231	12	12	1.000	8	21	29	9	6	1	14	13	55
at Indiana	9.13	200	27	72	.375	4	20	.200	18	19	.947	11	28	39	17	8	2	15	25	76
TOTALS		6850:00	940	2208	.426	128	414	.309	521	674	.773	338	911	1505/44.3	569	250	146	497	616	2529/74.4

2015 NEW YORK LIBERTY POSTSEASON GAME-BY-GAME TOTALS

TEAM	DATE	MIN	FGM	FGA	FG%	3PM	3PA	3 P %	FTM	FTA	FT%	OR	DR	REB	AST	STL	BLK	TO	PF	PTS
WASHINGTON	9.18	250	31	73	.425	5	14	.357	16	26	.615	12	31	43	18	4	5	14	21	83
at Washington	9.20	200	35	73	.479	3	8	.375	13	15	.867	10	23	33	18	12	1	8	19	86
WASHINGTON	9.22	200	27	68	.397	7	14	.500	18	19	.947	12	22	34	18	7	3	8	18	79
INDIANA	9.23	200	35	62	.565	8	14	.571	6	8	.750	9	18	27	23	6	7	13	18	84
TOTALS		850:00	128	276	.464	23	50	.460	53	68	.779	43	94	174/43.5	77	29	16	47	76	332/83.0

				2	015 01	PPONE	NT RE	GULA	R SEAS	ON GA	ME-B	Y-GAI	ME T	OTALS						
TEAM	DATE	MIN	FGM	FGA	FG%	3PM	3PA	3 P %	FTM	FTA	FT%	OR	DR	REB	AST	STL	BLK	TO	PF	PTS
ATLANTA	6.5	200	24	67	.358	7	20	.350	18	22	.818	12	22	34	15	8	3	19	22	73
at Washington	6.6	200	26	71	.366	4	18	.222	11	14	.786	6	27	33	17	6	2	9	15	67
INDIANA	6.9	200	24	64	.375	8	18	.444	23	25	.920	10	23	33	15	7	2	15	23	79
PHOENIX	6.11	200	19	65	.292	5	23	.217	14	18	.778	4	23	27	14	11	5	9	15	57
WASHINGTON	6.14	200	27	61	.443	10	24	.417	10	17	.588	3	28	31	18	13	6	12	18	74
INDIANA	6.19	200	27	66	.409	10	17	.588	16	19	.842	4	25	29	17	7	2	9	20	80
at Atlanta	6.21	200	19	64	.297	5	21	.238	21	25	.840	13	22	35	15	13	2	18	27	64
at Tulsa	6.26	200	21	62	.339	10	24	.417	19	21	.905	7	19	26	14	9	3	13	20	71
LOS ANGELES	6.28	200	22	60	.367	7	17	.412	19	21	.905	7	26	33	14	3	2	10	21	70
at Chicago	6.30	200	28	71	.394	5	19	.263	20	23	.870	9	24	33	16	8	2	8	19	81
at Washington	7.9	225	27	74	.365	5	20	.250	17	20	.850	9	25	34	22	3	3	12	26	76
at Atlanta	7.12	200	26	55	.473	6	15	.400	26	36	.722	9	21	30	22	7	5	15	27	84
SAN ANTONIO	7.15	200	23	62	.371	2	9	.222	20	23	.870	7	24	31	9	8	6	11	17	68
CONNECTICUT	7.16	200	21	70	.300	7	19	.368	8	11	.727	7	25	32	13	5	5	15	20	57
at Phoenix	7.18	200	28	65	.431	5	15	.333	12	14	.857	5	24	29	23	5	9	12	22	73
at Seattle	7.21	200	30	62	.484	4	13	.308	13	14	.929	6	26	32	15	6	3	14	17	77
at Los Angeles	7.22	200	20	63	.317	1	9	.111	12	12	1.000	3	30	33	15	8	7	12	24	53
at Indiana	7.29	200	30	63	.476	6	19	.316	18	22	.818	10	22	32	16	10	5	15	18	84
SEATTLE	8.2	200	24	62	.387	8	17	.471	6	9	.667	6	27	33	18	6	1	17	15	62
at Chicago	8.7	200	20	67	.299	2	11	.182	21	24	.875	5	28	33	6	6	7	13	20	63
CHICAGO	8.11	200	29	70	.414	2	8	.250	3	5	.600	8	23	31	14	6	3	17	15	63
at Connecticut	8.14	200	29	57	.509	8	18	.444	12	15	.800	2	23	25	18	7	2	17	16	78
TULSA	8.15	200	26	55	.473	6	15	.400	23	30	.767	10	25	35	17	6	2	14	23	81
at San Antonio	8.19	200	17	63	.270	3	14	.214	8	15	.533	11	22	33	11	7	6	19	11	45
ATLANTA	8.21	200	24	67	.358	4	14	.286	15	20	.750	10	18	28	9	12	1	13	12	67
at Indiana	8.23	200	27	56	.482	7	15	.467	19	24	.792	7	25	32	17	2	1	14	17	80
MINNESOTA	8.28	200	25	67	.373	2	10	.200	16	22	.727	10	21	31	16	4	4	8	13	68
at Connecticut	8.29	200	27	58	.466	6	17	.353	6	10	.600	3	20	23	15	6	6	18	18	66
ATLANTA	9.1	225	30	70	.429	4	18	.222	11	13	.846	7	25	32	14	9	1	15	26	75
CHICAGO	9.3	200	29	67	.433	9	15	.600	15	16	.938	10	28	38	16	8	9	9	18	82
at Minnesota	9.6	200	27	58	.466	5	13	.385	12	14	.857	6	22	28	18	6	5	13	14	71
CONNECTICUT	9.9	200	23	66	.348	4	19	.211	14	17	.824	10	22	32	14	5	3	8	11	64
WASHINGTON	9.11	200	32	67	.478	12	19	.632	6	8	.750	8	30	38	25	8	3	11	17	82
at Indiana	9.13	200	24	61	.393	7	21	.333	26	30	.867	8	25	33	14	11	5	14	16	81
TOTALS		6850:00	855	2176	.393	196	564	.348	510	629	.811	252	820	1356/39.9	532	246	131	495	633	2416/71

					2015	OPPO	NENT	POSTS	EASON	GAM	E-BY-0	SAME	TOT	ALS						
TEAM																PTS				
WASHINGTON																86				
at Washington	9.20	200	22	57	.386	12	21	.571	12	18	.667	6	18	24	16	3	7	14	18	68
WASHINGTON	9.22	200	27	62	.435	6	15	.400	14	16	.875	6	23	29	16	6	6	8	12	74
INDIANA	9.23	200	27	58	.466	3	10	.300	10	13	.769	8	17	25	12	9	0	14	11	67
TOTALS		850:00	106	255	.416	28	66	.424	55	71	.775	30	88	154/38.5	58	26	16	49	67	295/73.8

2015 NEW YORK LIBERTY REGULAR SEASON MISCELLANEOUS GAME-BY-GAME

						Larges	t lead	Pa	int	2nd C	hance	Fast	break	Off	TO's	Be	nch
Opponent	Date	W/L	Score	Ties	LC	NYL	Орр	NYL	Орр	NYL	OPP	NYL	OPP	NYL	OPP	NYL	OPP
ATLANTA	6/5/15	W	82-73	3	2	17	2	40	24	7	10	13	10	21	15	44	10
at Washington	6/6/15	L	67-62	15	17	4	6	26	26	6	2	8	1	6	10	23	23
INDIANA	6/9/15	W	86-79	3	7	14	6	38	24	11	13	8	11	24	16	20	33
PHOENIX	6/11/15	W	68-57	1	0	11	0	32	22	14	9	2	7	10	13	20	7
WASHINGTON	6/14/15	L	74-57	4	2	6	22	30	24	13	4	12	8	13	21	26	18
INDIANA	6/19/15	L	63-80	0	0	0	22	28	22	9	10	4	5	7	24	28	44
at Atlanta	6/21/15	W	73-64	1	3	21	4	36	14	12	13	6	15	17	19	34	13
at Tulsa	6/26/15	L	62-71	4	0	0	14	24	20	5	6	8	8	10	18	19	32
LOS ANGELES	6/28/15	W	79-70	5	1	10	4	32	18	9	11	6	0	9	8	16	10
at Chicago	6/30/15	W	89-81	6	5	15	3	34	28	12	15	9	13	12	14	34	7
at Washington	7/9/15	W	79-76 (OT)	7	8	10	9	44	14	12	20	5	4	19	16	25	10
at Atlanta	7/12/15	L	76-84	5	8	2	19	36	24	13	16	15	7	21	19	29	16
SAN ANTONIO	7/15/15	W	84-68	4	0	20	0	38	26	18	10	14	8	12	16	45	23
CONNECTICUT	7/16/15	W	64-57	10	13	8	9	22	20	6	2	2	6	6	17	20	22
at Phoenix	7/18/15	W	75-73	17	9	5	8	32	32	16	3	12	10	11	8	35	29
at Seattle	7/21/15	W	81-77	4	7	14	8	52	32	10	15	2	2	19	12	21	19
at Los Angeles	7/22/15	W	59-53	5	1	8	5	22	22	16	4	1	7	5	14	30	6
at Indiana	7/29/15	L	72-84	3	8	2	14	38	24	9	19	6	11	17	24	18	30
SEATTLE	8/2/15	W	78-62	6	7	17	4	34	20	11	10	10	2	27	7	25	25
at Chicago	8/7/15	W	77-63	3	7	19	2	28	22	5	7	11	18	10	9	22	17
CHICAGO	8/11/15	W	84-63	2	2	21	2	38	28	10	6	12	9	17	6	38	13
at Connecticut	8/14/15	W	90-78	4	3	12	5	48	26	15	7	4	12	26	10	19	19
TULSA	8/15/15	L	76-81	1	1	2	20	20	30	12	11	7	9	21	16	49	14
at San Antonio	8/19/15	W	73-45	3	0	29	0	32	18	6	15	9	7	22	9	33	13
ATLANTA	8/21/15	W	78-67	6	7	13	9	32	22	10	12	8	9	14	12	17	16
at Indiana	8/23/15	L	79-80	4	6	2	12	40	14	17	7	6	2	13	9	33	32
MINNESOTA	8/28/15	W	81-68	2	2	14	2	40	28	13	20	5	2	11	19	18	13
at Connecticut	8/29/15	W	80-66	12	11	14	2	40	32	10	9	4	9	22	18	26	15
ATLANTA	9/1/15	W	80-75 (OT)	12	11	8	10	30	36	15	4	5	11	15	22	41	34
CHICAGO	9/3/15	L	60-82	3	5	2	22	30	16	7	10	9	15	7	15	19	27
at Minnesota	9/6/15	W	75-71	6	14	10	6	28	28	9	5	11	14	21	11	21	3
CONNECTICUT	9/9/15	W	74-64	0	0	17	0	28	28	11	15	9	9	6	10	13	33
WASHINGTON	9/11/15	L	55-82	1	0	0	31	22	22	9	3	3	4	8	14	38	41
at Indiana	9/13/15	L	76-81	14	15	7	5	40	28	16	10	7	17	9	14	36	41
TOTALS	· · ·	23-11	2529-2416					1134	814	374	333	253	282	488	485	935	708
AVERAGE			74.4-71.1					33.4	23.9	11.0	9.8	7.4	8.3	14.4	14.3	27.5	20.8

2015 NEW YORK LIBERTY POSTSEASON MISCELLANEOUS GAME-BY-GAME

						Larges	t lead	Pa	int	2nd C	hance	Fast	break	Off	TO's	Be	nch
Opponent	Date	W/L	Score	Ties	LC	NYL	Орр	NYL	Орр	NYL	OPP	NYL	OPP	NYL	OPP	NYL	OPP
WASHINGTON	9/18/15	L	83-86 (20T)	14	23	10	5	26	36	17	10	7	6	4	17	6	33
at Washington	9/20/15	W	86-68	0	0	26	0	36	10	15	8	4	2	16	4	32	37
WASHINGTON	9/22/15	W	79-74	3	7	8	12	28	30	16	13	5	10	12	11	40	19
INDIANA	9/23/15	W	84-67	4	0	22	0	42	38	16	10	7	2	24	6	41	22
TOTALS		3-1	332-295					132	114	64	41	23	20	56	38	119	111
AVERAGE			83.0-73.8					33.0	28.5	16.0	10.3	5.8	5.0	14.0	9.5	29.8	27.8

2015 NEW YORK LIBERTY REGULAR SEASON SCORE BY PERIOD

					Ν	EW YOR	(LIBERT	Y]			OPPOI	VENTS			
Date	Team	W/L	1st	2nd	1st Half	3rd	4th	2nd Half	OT	Total	1st	2nd	1st Half	3rd	4th	2nd Half	OT	Total
6.5	ATLANTA	W	30	21	51	16	15	31	-	82	21	17	38	21	14	35	-	73
6.6	at Washington	L	18	15	33	14	15	29	-	62	16	16	32	19	16	35	-	67
6.9	INDIANA	W	20	18	38	24	24	48	-	86	22	19	41	13	25	38	-	79
6.11	PHOENIX	W	16	9	25	23	20	43	-	68	11	12	23	16	18	34	-	57
6.14	WASHINGTON	L	12	17	29	14	16	30	-	59	12	23	35	19	20	39	-	74
6.19	INDIANA	L	12	21	33	22	8	30	-	63	32	16	48	18	14	32	-	80
6.21	at Atlanta	W	21	19	40	15	18	33	-	73	10	18	28	13	23	36	-	64
6.26	at Tulsa	L	24	17	41	8	13	21	-	62	27	18	45	9	17	26	-	71
6.28	LOS ANGELES	W	23	18	41	16	22	38	-	79	22	16	38	15	17	32	-	70
6.30	at Chicago	W	27	21	48	25	16	41	-	89	25	11	36	25	20	45	-	81
7.9	at Washington	W	20	30	50	14	5	19	10	79	25	21	46	15	8	23	7	76
7.12	at Atlanta	L	17	15	32	25	19	44	-	76	21	23	44	16	24	40	-	84
7.15	SAN ANTONIO	W	23	16	39	22	23	45	-	84	15	15	30	23	15	38	-	68
7.16	CONNECTICUT	W	12	16	28	24	12	36	-	64	11	22	33	17	7	24	-	57
7.18	at Phoenix	W	18	18	36	12	27	39	-	75	17	20	37	18	18	36	-	73
7.21	at Seattle	W	26	14	40	17	24	41	-	81	13	32	45	13	19	32	-	77
7.22	at Los Angeles	W	14	17	31	8	20	28	-	59	14	10	24	11	18	29	-	53
7.29	at Indiana	L	21	18	39	20	13	33	-	72	24	16	40	23	21	44	-	84
8.2	SEATTLE	W	23	13	36	24	18	42	-	78	23	12	35	9	18	27	-	62
8.7	at Chicago	W	21	21	42	18	17	35	-	77	19	13	32	19	12	31	-	63
8.11	CHICAGO	W	26	19	45	21	18	39	-	84	17	19	36	13	14	27	-	63
8.14	at Connecticut	W	24	23	47	25	18	43	-	90	23	17	40	22	16	38	-	78
8.15	TULSA	L	20	15	35	16	25	41	-	76	26	20	46	21	14	35	-	81
8.19	at San Antonio	W	24	15	39	15	19	34	-	73	12	6	18	20	7	27	-	45
8.21	ATLANTA	W	16	21	37	17	24	41	-	78	18	18	36	15	16	31	-	67
8.23	at Indiana	L	20	26	46	16	17	33	-	79	28	27	55	10	15	25	-	80
8.28	MINNESOTA	W	27	16	43	17	21	38	-	81	16	22	38	11	19	30	-	68
8.29	at Connecticut	W	23	20	43	14	23	37	-	80	16	17	33	24	9	33	-	66
9.1	ATLANTA	W	18	23	41	13	13	26	13	80	21	16	37	19	11	30	8	75
9.3	CHICAGO	L	12	15	27	23	10	33	-	60	19	27	46	19	17	36	-	82
9.6	at Minnesota	W	19	20	39	24	12	36	-	75	21	22	43	16	12	28	-	71
9.9	CONNECTICUT	W	23	16	39	14	21	35	-	74	13	15	28	20	16	36	-	64
9.11	WASHINGTON	L	15	19	34	7	14	21	-	55	21	26	47	20	15	35	-	82
9.13	at Indiana	L	13	20	33	27	16	43	-	76	13	18	31	26	24	50	-	81
TOTALS		23-11	678	622	1300	610	596	1206	23	2529	644	620	1264	588	549	1137	15	2416
AVERAGE			19.9	18.3	38.2	17.9	17.5	35.5	11.5	74.4	18.9	18.2	37.2	17.3	16.1	33.4	7.5	71.1

2015 NEW YORK LIBERTY POSTSEASON SCORE BY PERIOD

					N	IEW YORI	K LIBERT	Υ						OPPO	NENTS			
Date	Team	W/L	1st	2nd	1st Half	3rd	4th	2nd Half	OT	Total	1st	2nd	1st Half	3rd	4th	2nd Half	OT	Total
9.18	WASHINGTON	L	21	15	36	20	13	33	14	83	14	22	36	19	14	33	17	86
9.20	at Washington	W	23	21	44	26	16	42	-	86	15	22	37	15	16	31	-	68
9.22	WASHINGTON	W	15	30	45	12	22	34	-	79	25	12	37	20	17	37	-	74
9.23	INDIANA	W	26	22	48	16	20	36	-	84	18	24	42	7	18	25	-	67
TOTALS		3-1	85	88	173	74	71	145	14	332	72	80	152	61	65	126	17	295
AVERAGE			21.3	22.0	43.3	18.5	17.8	36.3	14.0	83.0	18.0	20.0	38.0	15.3	13.0	31.5	17.0	73.8

LEAGUE RANKINGS (Regular Season)

74.4	8
71.1	1
.426	6
.393	1
.773	11
.309	10
.348	11
9.9	4
26.8	1
36.7	1
16.7	T-4
7.4	4
14.6	10
4.3	5
18.1	5
	.426 .393 .773 .309 .348 9.9 26.8 36.7 16.7 7.4 14.6 4.3

INDIVIDUAL LEAGUE LEADERS (Regular Season)

BRITTANY BOYD	STAT	RAN
Assists Per Game	2.3	25
Steals Per Game	1.2	15
TINA CHARLES	STAT	RAN
Points Per Game	17.1	4
Rebounds Per Game	8.5	2
Assists Per Game	2.4	21
Field Goal Percentage	.458	20
Blocks Per Game	0.7	23
Minutes Per Game	31.0	7
EPIPHANNY PRINCE	STAT	RAN
Field Goal Percentage	.467	15
Three-Point Field Goal Percentage	.356	17
Free Throw Percentage	.900	8
SUGAR RODGERS	STAT	RAN
Points Per Game	8.1	39
3-Point Field Goal Percentage	.320	27
Free Throw Percentage	.881	11
KIAH STOKES	STAT	RAN
Rebounds Per Game	6.4	11
Blocks Per Game	2.0	4
Minutes Per Game	25.4	35
CAROLYN SWORDS	STAT	RAN
Rebounds Per Game	4.0	29
Blocks Per Game	0.7	25
TANISHA WRIGHT	STAT	RAN
Assists Per Game	3.5	9
Free Throw Percentage	.845	23
Steals Per Game	0.8	35

2015 WNBA STANDINGS									
EASTERN CONFERENCE									
	W	L	PCT	GB	CONF	HOME	ROAD	L-10	STREAK
New York Liberty - e	23	11	.676	0	13-9	12-5	11-6	6-4	L 2
Chicago Sky - x	21	13	.618	2	14-8	13-4	8-9	7-3	L1
Indiana Fever - x	20	14	.588	3	13-9	11-6	9-8	5-5	W 2
Washington Mystics - x	18	16	.529	5	10-12	11-6	7-10	3-7	L1
Atlanta Dream - o	15	19	.441	8	10-12	9-8	6-11	6-4	W 1
Connecticut Sun - o	15	19	.441	8	6-16	8-9	7-10	3-7	W 1
WESTERN CONFERENCE									
	w	L	РСТ	GB	CONF	HOME	ROAD	L-10	STREAK
Minnesota Lynx - w	22	12	.647	0	16-6	13-4	9-8	4-6	L1
Phoenix Mercury - x	20	14	.588	2	15-7	13-4	7-10	5-5	L1
Tulsa Shock - x	18	16	.529	4	11-11	12-5	6-11	8-2	W 1
Los Angeles Sparks - x	14	20	.412	8	10-12	9-8	5-12	6-4	L 2
Seattle Storm - o	10	24	.294	12	8-14	8-9	2-15	4-6	L1
San Antonio Stars - o	8	26	.235	14	6-16	7-10	1-16	1-9	W 1
x - Clinched playoffs berth	o - Eliminated fr	om play	offs contention	e - Clii	nched Eastern	Conference v	v - Clinche	d Western	Conference

LIBERTY PLAYOFF BITES

- The Liberty is making its 13th appearance in the WNBA Playoffs and its first since 2012.
- New York's all-time playoff record is 27-32.
- Last Friday night's game was the first WNBA Playoffs contest at Madison Square Garden since Sept. 5, 2010.
- New York enters the postseason with home court throughout the playoffs for the first time in its history. The Liberty posted the best
 record in the Eastern Conference for the first time since 2002.
- The Liberty's 23 wins set a new franchise regular season record.
- New York is 6-6 all-time against the Fever in the postseason, and has never met Indiana in the Conference Finals, and never won a
 playoff game at Indiana (0-5 all-time).
- The Liberty has won three-straight playoff games for the second time in franchise history and the first since 1999.

MORE LIBERTY PLAYOFF NOTES

- The Liberty is 19-12 all-time in WNBA Playoffs home games.
- The Liberty is 8-20 all-time in playoff road games.
- New York is 10-14 all-time in its first game of a WNBA Playoff series.
- The Liberty is 2-2 in playoff series against the Fever. The teams have not met in the postseason since 2011 and the last series win for New York was in 2010.
- New York has won the Eastern Conference Title three times (1999, 2000, 2002) and been to the WNBA Finals four times (1997, 1999, 2000, 2002).

LAST TIME OUT: NEW YORK 84, INDIANA 67

- New York never trailed, making it two of its last three games without ever facing a deficit. The Liberty gave up more than seven 3-pointers per game against Indiana during the regular season but limited the Fever to 3-of-10 shooting from long distance on Wednesday night. New York saw its bench contribute more than 40 points for a second-straight game.
- The Liberty is one win away from the WNBA Finals for the first time since 2008, although New York ultimately lost that series to higher-seeded Detroit, 2-1.
- Shenise Johnson scored 12 points to finish as the only player in double figures for Indiana.
- Tina Charles scored 18 points with a career-best nine assists in a playoff or regular season game, and had seven assists.
- Kiah Stokes came off the bench to lead all scorers with 21 points on 9-of-11 shooting.
- The Liberty shot a 2015 season best 56.5 percent from the floor and was 8-of-14 (57.1 percent) from 3-point range.
- The 57.1 percent shooting from three was only bested by a 60.0 percent effort at Tulsa on June 26, but New York made just 3-of-5 attempts in that game.
- New York shot 50.0 percent or better from 3-point range for a second-straight game for just the second time this season.

ESSENCE CARSON WINS WNBA COMMUNITY ASSIST AWARD PRESENTED BY STATE FARM

Essence Carson of the New York Liberty has been awarded the June WNBA Cares Community Assist Award presented by State Farm for her charitable efforts and contributions throughout the tri-state area. In recognition of Carson's efforts, the WNBA and State Farm will donate \$7,500 to a charity of her choice. Carson met with contestants from the Garden of Dreams Foundation's youth talent show



at Radio City Music Hall. As part of WNBA Cares Week, she led a youth basketball clinic in her hometown of Paterson, N.J. In addition, Carson visited pediatric patients at Hospital for Special Surgery, where she had undergone ACL surgery in 2013. She spent time in the hospital's Lerner Children's Pavilion, playing games, taking photos and signing autographs.

TINA CHARLES DONATING HALF OF 2015 WNBA SALARY TO HOPEY'S HEART FOUNDATION

Liberty center Tina Charles announced she will donate half of her 2015 salary to the Hopey's Heart Foundation. She's dedicated to placing a minimum of 100 automatic external defibrillators (AED) throughout the United States each year. Nearly 390,000 out-of-hospital sudden cardiac arrests (SCA) occur annually. Having an automatic external defibrillators (AED) close by can mean the difference between life and death for a victim of SCA. Hopey's Heart Foundation is committed to improving the health of student and amateur athletes by providing health education, CPR training and lifesaving AEDs in schools, community and recreational centers. To date, Hopey's Heart has placed 142 AED's.



NEW YORK VS. INDIANA REGULAR SEASON NOTES

- Indiana won the regular season series with New York 4-1, taking the last four meetings of the season.
- The Liberty won 86-79 back on June 9. Tina Charles scored 21 points on 8-of-12 shooting in that game and New York capitalized on 16 Indiana turnovers to score 24 points.
- New York held opponents to a league-best 71.1 ppg in the regular season, but Indiana averaged 80.0 ppg against the Liberty, the best for any of the seven playoff teams.
- The Liberty has been relatively successful at containing Tamika Catchings. In five meetings against New York this season, Catchings is averaging just 9.6 ppg and shooting .224 from the field.
- Both Tina Charles and Epiphanny Prince were below their season scoring averages against the Fever, with Charles averaging 14.8 ppg and Prince 12.8 ppg.
- New York struggled to stop the 3-point shot in its series against Washington, and Indiana poses the same challenge. During the regular season against New York, the Fever shot 38-for-90 (.422) from 3-point range and averaged 7.6 3-pointers per game.

CHARLES THROWS A COMPLETE GAME

Liberty All-Star Tina Charles had one of the most complete offensive games of her career in the Liberty's game one win over Indiana, displaying why head coach Bill Laimbeer believes she can be the "best player in the world," as she finished with 18 points, a career-best nine assists, and seven rebounds. If those stat tallies seem unique, they are, according to Elias only twice before has a player posted at least 18 points, 9 dimes and 7 rebounds in WNBA Playoff history, and not since Tamika Catchings in 2009:

Cynthia Cooper	Houston vs. Los Angeles	August 30, 1999	23 points, 7 rebounds, 12 assists
Tamika Catchings	Indiana at Phoenix	October 1, 2009	19 points, 9 rebounds, 11 assists
Tina Charles	New York vs. Indiana	September 23, 2015	18 points, 7 rebounds, 9 assists

PRETTY GOOD FOR A ROOKIE

Kiah Stokes was nearly perfect in scoring a game-high 21 points on 9-of-11 shooting in the Liberty's game one win over Indiana. She bested her previous career-high of 13 points and had never made more than six field goals in a game. According to Elias, the last time a rookie led both teams outright in scoring during a Playoff game was Shavonte Zellous, when she posted 23 points for the Detroit Shock in a 72-56 win over Indiana on Sept. 23, 2009. Stokes' college career high was 19 points, during her junior year.

FLIPPING THE SCRIPT

Although it led the league in points allowed per game and defensive field goal percentage, the Liberty ranked just eighth during the regular season in scoring. That has been much different during the playoffs, with New York leading the WNBA's eight playoff games averaging 83.0 ppg. The Liberty has scored at least 83 points in three of its four playoff contests, and in the only other reached 79. To put that in perspective, in 34 regular season games New York scored 83 or more points five times.

SUGAR RUSH

After going 0-for-3 from the field and scoring just one point in the Liberty's playoff opener, Sugar Rodgers has now scored in double figures in 3-straight games, averaging 16.3 ppg over that stretch. She came off the bench to finish with 14 points on 4-of-6 3-point shooting in the game one win over Indiana, and over her last three playoff games she is shooting 7-of-13 (.538) from 3-point range. Since breaking a

2015 GAME-BY-GAME LEADERS/CO-LEADERS

	Pts	Reb	Ast	Stl	Blk
Rebecca Allen					1
Brittany Boyd					
Essence Carson	2	1	2	1	1
Swin Cash		2	2	3	3
Tina Charles	21	23	8	4	8
Epiphanny Prince	7		8	13	2
Sugar Rodgers	4	1	7	8	
Kiah Stokes	1	12		5	26
Carolyn Swords	1	1	1	5	7
Avery Warley-Talbert	1	2			1
Erica Wheeler				1	
Candice Wiggins				4	1
Tanisha Wright		2			

10+pts...... 20+pts......10+rebs...... 10+asts

8			
6			
5			
33	12	13	
24	6		
15	3		
6		8	
5			
1			
1			
3			

MISCELLANEOUS STATISTICS 2015

Most points scored	90	at Connecticut (8/14)
Fewest points scored	55	vs Washington (9/11)
Most points allowed		vs. Washington (9/18)
Fewest points allowed	45	at San Antonio (8/19)
Largest margin victory		
Smallest margin victory	+2	75-73 at Phoenix (7/18)
Largest margin of defeat	27	55-82 vs. Washington (9/11)
Smallest margin of defeat	1	
Largest lead	+29	
Largest lead blown (loss)	+10	
Largest deficit		
Largest deficit overcome for win		
Largest rebounding margin		
Opp. largest rebounding margin	11	24-35 vs. Tulsa (8/15)
Largest points in the paint margin	+30	44-14 at Washington (7/9)
Opp. largest point in the paint margin	10	20-30 vs. Tulsa (8/15)
	10	
Largest second chance points margin	+13	16-3 at Phoenix (7/18)
Opp. largest second chance points margin		

MISCELLANEOUS STATS

Offense 70+	23-6
Offense 70 or less	3-6
Defense 70+	12-11
Defense 70 or less	14-1
50% or better FG	5-0
45%-49% FG	11-2
Jnder 44% FG	9-10
Ahead at start of 4Q	21-2
Behind at start of 4Q	3-10
Games decided by 5 or more	21-10
ong Win Streak	W5
Long Lose Streak	L3

5+ast	3+stl 3+blk	Double-Doubles
	1	
2	3	
1	1	
	1	
6	1	13
8	8	
3		
	1	3
	2 1	
		•••••
	1	
	2	
16		

NEW YORK'S RECORD WHEN...

Overall	26-12
At home	14-(
On the road	12-0
Against Eastern Conference	16-10
Against Western Conference	
After a win	16-9
After a loss	9-3
In overtime	2-
Games decided by 1-3 points	2-2
Games decided by 4-5 points	
Games decided by 6-10 points	
Games decided by 11-20 points	
Games decided by 20+ points	2-2
Causia a 70 a mainte	22
Scoring 70+ points	
Scoring under 70 points	-3-10
Opponent scores 70+ points	- 12 1 م ا
Opponent scores under 70 points Shooting under 44 percent	14-
Shooting under 44 percent	
Shooting 50-54 percent	
Shooting 55-59 percent	
Shooting 60 percent or higher	
should be percent of higher	
Outrebound opponent	22-1
Opponent outrebounds New York	
Creates more turnovers	14-2
Opponent creates more turnovers	
Scores more points off turnovers	16-3
Opponent scores more points off turnovers	
Scores more points in the paint	20-8
Opponent scores more points in the paint	
Scores more 2nd chance points	
Opponent scores more 2nd chance points	
Scores more fast break points	
Opponent scores more fast break points	13-0
Leading at the start of the 2nd Quarter	17-
Trailing at the start of the 2nd Quarter	
Tied at the start of the 2nd Quarter	
Leading at the half	
Trailing at the half	
Tied at the half	0-
Leading at the start of the 4th Quarter	
Trailing at the start of the 4th Quarter	
Tied at the start of the 4th Quarter	
On Monday	0-0
On Tuesday	6-0
On Wednesday	5-
On Thursday	3-
On Friday	
On Saturday	
On Sunday	5-4
In lune	
In June	
In July	
In July In August	8-2
In July	8-2
In July In August	8-2
In July In August	8-2
In July In August	8-2

12-game stretch where she failed to reach double figures with 23 points against Atlanta on Sept. 1, Rodgers has been averaging 10.9 ppg and has reached double figures six times.

CHARLES PLAYING LIKE AN MVP

All-Star Tina Charles has led the Liberty into the Eastern Conference Finals for the first time since 2010, and she is averaging 21.0 ppg, the fourth-best mark in the league during this year's playoffs. Charles has imposed her will on opposing defenses all season long, but has taken her game to another level over the last two weeks.

- In four postseason games she is shooting 37-of-85 (.435) and playing nearly 38 minutes a game.
- Postseason success is not foreign to Charles, who in 11-career playoff games is averaging 18.4 points and 9.6 rebounds per game, which
 ranks 7th and 4th respectively for the postseason in WNBA history.
- Her 66 points in the Washington series set a new Liberty playoff record, breaking the old series point total mark of 59, set by Tamika Whitmore in 2002 against the Indiana Fever.

RODGERS SETS LIBERTY PLAYOFF FREE THROW MARK

Sugar Rodgers came off the bench to pour in 20 points in New York's 79-74 closeout win over the Washington Mystics on Sept. 22. A large chunk of her scoring came at the free throw line, where she was a perfect 10-for-10. The 10 made free throws set a Liberty playoff record, breaking the previous all-time best mark of eight, held by Vickie Johnson (2001) and Cappie Pondexter (2012).

SWORDS RETURNS TO STARTING LINEUP

Liberty center Carolyn Swords was back in the New York starting lineup after missing game three of the Washington series with a right foot injury. She scored six points in 15 minutes of action, going 3-for-3 fom the field.

NEW YORK ERASES LARGEST DEFICIT OF THE SEASON

The Liberty was able to come back from a 25-13 deficit against the Washington Mystics in game three of the series, the largest point total overcome for a win this season. There was just one other time all season the Liberty managed to come back from a double-digit deficit and win, that came against the Atlanta Dream on Sept. 1, when New York trailed 55-45 but was able to pick up an 80-75 victory in overtime. New York is 2-9 this year when falling behind by at least 10 points.

PRINCE SETS LIBERTY PLAYOFF SINGLE-GAME SCORING RECORD

Epiphanny Prince set a new Liberty playoff single-game scoring record with 26 points in game one against Washington on Sept. 18. She surpassed the previous New York record of 24 points, from Tari Phillips against Houston in game one of the WNBA Finals in 2000. Prince shot 11-of-16 from the field and also had five rebounds and four assists. Her previous personal best for a playoff game was 19 points against Atlanta last season when she was a member of the Chicago Sky. Her 44 minutes played would have also been a New York playoff all-time best, if not for Tina Charles setting that mark herself, playing 45 minutes against the Mystics in game one.

NEED FOR PROTECTING THE ROCK

After giving the ball away 18 times in its game one loss to Washington, which led to a 17-4 advantage in points off turnovers for the Mystics, New York bounced back to match its season low of just eight turnovers in consecutive games, and outscored Washington off turnovers 28-15 to close out the series. Taking care of the basketball is critical for every team, but the Liberty has proven wins and losses can often hinge on the turnover battle. New York is 14-2 this season when it commits fewer turnovers and is 16-3 when it scores more points off turnovers. The Liberty ranked just 10th in the league in turnovers, averaging 14.6 per game, due in large part to its tough start to the year. Through the first eight games of the season, New York turned the ball over 18.5 times per game, posting a 4-4 record during that stretch. Since then, the Liberty turned the ball over just 13.4 times per game, and went 19-7. New York is turning it over just 11.8 times per game in the playoffs.

BILL LAIMBEER NAMED 2015 WNBA COACH OF THE YEAR

New York Liberty Head Coach Bill Laimbeer led his team to a league-best 23-11 record to complete the most successful regular season in franchise history and was named the 2015 WNBA Coach of the Year. This marks the second such honor for Laimbeer, who also won in 2003 with the Detroit Shock, and it is the first time any Liberty head coach has received the honor in the franchise's 19-year history. Laimbeer received 23 votes from a national panel of 39 sportswriters and broadcasters. Laimbeer's other WNBA Coach of the Year honor came in his first full season guiding the Shock, which went a league-best 25-9 in 2003 after finishing 9-23 the previous season.

MISSING BRITTANY BOYD

All season long, rookie guard Brittany Boyd has provided the Liberty with a big spark off the bench as a high-energy, change-of-pace player, but she has missed the last seven games after fracturing her wrist against the Chicago Sky on Sept. 3. She averaged 6.6 points per game this year, over a steal per game, and 2.3 assists per game, scoring in double figures 10 times with a net plus/minus of +96. New York averaged 27.5 bench points per game during the regular season.

BUCKING THE SEASON TREND

Heading into the final game of the regular season, New York had never blown a lead of more than six points and was a flawless 19-0 when leading heading into the fourth quarter. The Liberty then lost consecutive games after leading heading into the fourth quarter and saw a double-digit lead disappear for the first time. Prior to game one against Washington, New York had not lost any game where it led by at least eight points at any time. Although it was in the first quarter, the Liberty led 18-8 against the Mystics, losing a game after holding a double-digit lead for the first time all season.

BIG TIME EXPERIENCE

There are several Liberty players that have extensive playoff experience, and four have won a WNBA Championship. Swin Cash has played in 53-career postseason games and won three WNBA Championships, two with Detroit (2003 & 2006) and one with Seattle (2010). Tanisha Wright was teammates with Cash during the Seattle Storm's 2010 championship season. Candice Wiggins captured a title as a member of the Minnesota Lynx in 2011, and Sugar Rodgers was on the Lynx 2013 championship squad. Head Coach Bill Laimbeer has won three WNBA Championships, all three as the head coach of the Detroit Shock (2003, 2006, 2008), and has a career playoff coaching record of 46-28 (.622). Additionally, Essence Carson has been to the playoffs with the Liberty in 2008, 2010, 2011 and 2012, Epiphanny Prince helped Chicago reach the WNBA Finals last season, and also played in the postseason in 2013. Tina Charles made back-to-back playoff appearances in Connecticut (2011, 2012), and Avery Warley-Talbert was also a member of the Sky's 2013 playoff team.

#BURNBRIGHT LACE UP FOR THE LIBERTY

As the only women's professional sports team in NYC, the Liberty has ignited a movement that is bigger than basketball, and we hope it inspires the next generation of women and girls to stand tall and #BurnBright in everything they do. Some members of the Liberty will be wearing custom sea foam and orange laces for the playoffs to support the movement, and in arena during game one of the Eastern Conference semifinals, New York debuted a #BurnBright commercial directed by Spike Lee, empowering girls to chase their dreams.

LIBERTY SEASON HEADLINES

- New York entered the WNBA Playoffs as the top overall seed for the first time in franchise history.
- New York was 23-11 overall, posting the most regular season wins in franchise history, passing the previous mark of 22. .
- The Liberty needed just 22 games to surpass its win total (15) from a year ago.
- The Liberty posted a five-game winning streak during the month of July, its longest stretch of consecutive wins since 2010.
- The 2010 season was also the last time New York won three-straight games on the road. •
- New York swept the season series with Phoenix for the first time since 2012, both games from Los Angeles for the first time since 2010, and went 2-0 against Minnesota for the first time since 2007.
- The Liberty is 10-2 against the Western Conference this season. •
- New York is 14-6 at Madison Square Garden and owns the league's best road record at 12-6. •

TINA CHARLES 3K - 2K

With her 12th double-double of the season to the tune of 16 points and 13 rebounds in a win over Connecticut on Sept. 9, Tina Charles also eclipsed 2,000-career rebounds, becoming just the 18th player in WNBA history to do so. Earlier this season, she passed 3,000 points. Over just six WNBA seasons, Charles already ranks as one of the most prolific rebounders in league history, with her career-average of 10.2 rebounds per game ranking first all-time. This year, she averaged 8.5 rebounds per game, which was second-best in the WNBA.

NEW YORK SIGNS GUARD ERICA WHEELER FOR THE REST OF THE SEASON

The New York Liberty signed guard Erica Wheeler to a rest of season contract on September 7. New York used the roster hardship provision to add Wheeler, after rookie point quard Brittany Boyd underwent surgery to repair a fractured wrist. Wheeler is in her first year in the league, after graduating from Rutgers University in 2013. During the 2015 preseason, she signed a Training Camp contract with the Atlanta Dream, and appeared in 17 games averaging 4.5 points and 1.5 assists per game. A former Rutgers University standout, Wheeler scored 1,027-career points for the Scarlet Knights, and graduated ranked third in program history in 3-point field goals with 157.

EPIPHANNY PRINCE NAMED EASTERN CONFERENCE PLAYER OF THE MONTH FOR AUGUST

Epiphanny Prince was named the WNBA Eastern Conference Player of the Month for the first time in her career on Sept. 3. For the Liberty, it has repeat Player of the Month winners after Tina Charles received the honor for the month of July. The two-time All-Star helped guide the Liberty to a league-best 8-2 record for the month. She paced all Eastern Conference players in steals (2.6 spg) in August, tied for second in assists (4.2 apg), and ranked fifth in scoring (17.8 ppg). She also finished fourth in field goal percentage (.527, 68-of-129) and free throw shooting (.939, 31-of-33). Prince scored 15 points or more in seven of 10 games for the month, including three consecutive outings with at least 22 points. She tallied a season-high 30 points and added five assists in a 77-63 victory at the Chicago Sky on Aug. 7.

BRITTANY BOYD UNDERGOES WRIST SURGERY

New York Liberty rookie quard Brittany Boyd successfully underwent surgery on her left wrist. The procedure, which was performed by Dr. Richard Hotchkiss at Hospital for Special Surgery, repaired a fracture which she suffered during the third quarter of the Liberty's game against the Chicago Sky on September 3. Expected recovery time is 5-6 weeks.

STOKES SECOND IN VOTING FOR ROOKIE OF THE YEAR

Kiah Stokes had one of the most impressive rookie seasons in the WNBA and made a solid case for being considered the league's Rookie of the Year, finishing second in the voting with 16 points, five behind Jewell Loyd's winning tally of 21. In terms of total all-around impact and overall team success, it is tough to argue any first year player is more critical to team success than Stokes, who led all rookies in blocks and rebounds per game and field goal percentage. With Stokes helping anchor the interior, the Liberty led the league in points against and defensive field goal percentage, and was the toughest team to score against in the paint.

Category	STAT	ROOKIE RANK	LEAGUE RANK
Blocks Per Game	2.0	1	4
Rebounds Per Game	6.4	1	11
Field Goal Percentage	.547	1	-
Minutes Per Game	25.4	2	35
Points Per Game	5.8	7	-
Net Plus/Minus	+119	1	8

KIAH STOKES NAMED WNBA ROOKIE OF THE MONTH

Kiah Stokes of the New York Liberty was named the WNBA Rookie of the Month presented by Samsung for games played in August. Stokes led all rookies in rebounds (8.3 rpg), field goal percentage (.564, 31-for-55), and blocks (1.5 bpg) for the month. She also placed second in minutes per game (27.8 mpg), third in free throw percentage (.833, 10-for-12), and fifth in points (7.2 ppg). Stokes ranked fourth among all WNBA players in rebounds and field goal percentage while tying for fifth in blocks. She collected 10 or more rebounds in five of her 10 games played in August.

EPIPHANNY PRINCE NAMED PLAYER OF THE WEEK A SECOND TIME

Guard Epiphanny Prince was named the Eastern Conference Player of the Week for the second time this season and the fourth of her career on Aug. 31; she previously received the honor two weeks prior on Aug. 17. Prince, who helped New York post a 2-0 record for the week, led the Eastern Conference in scoring (20.0 ppg), was tied for second in steals (2.0 spg), ranked fifth in field goal percentage (.586 on 17-of-29 shooting), and tied for seventh in assists (3.0 apg). She scored 22 points in a win over Minnesota and followed that up with 18 points in a win at Connecticut the next night.

WNBA ALL TIME SCORING

1. 2.

3.

4.

5.

6.

7.

8. 9.

10

1.	Tina Thompson	7488
2.	Tamika Catchings*	6947
3.	Diana Taurasi*	6722
4.	Katie Smith	6452
5.	Lisa Leslie	6263
6.	Lauren Jackson	6007
7.	Cappie Pondexter*	5887
8.	Becky Hammon	5841
9.	DeLisha Milton-Jones*	5571
10.	Katie Douglas	5560
11.	Sue Bird*	5087
12.	Tangela Smith	5048
13.	Taj McWilliams-Franklin	5013
14.	Swin Cash*	4955
15.	Sheryl Swoopes	4875

WNBA ALL TIME GAMES PLAYED

DeLisha Milton-Jones*	499
Tina Thompson	496
Katie Smith	482
Tangela Smith	463
Ticha Penicheiro	454
Becky Hammon	450
Swin Cash*	448
Taj McWilliams-Franklin	440
Tully Bevilaqua	426
Tamika Catchings*	423

WNBA ALL TIME MINUTES PLAYED

1.	Tina Thompson	16,088
2.	Katie Smith	15,725
3.	DeLisha Milton-Jones*	14,395
4.	Taj McWilliams-Franklin	13,546
5.	Tamika Catchings*	13,542
6.	Sue Bird*	13,370
7.	Swin Cash*	12,849
8.	Ticha Penicheiro	12,797
9.	Tangela Smith	12,735
10.	Katie Douglas	12,629

*Active player

HOME/AWAY SPLITS

New York posted a 12-5 record at Madison Square Garden and a 11-6 record in road arenas. Here is a closer look at how the team has fared both home and away.

	HOME/ROAD SPLITS	
HOME	STAT	AWAY
12-5	RECORD	11-6
73.6	PPG	75.2
70.7	OPP. PPG	71.4
.424	FG%	427
.388	OPP FG%	
.314	3PT%	
.379	OPP 3PT%	
.773	FT%	773
43.6	RPG	
17.1	APG	16.4
6.9	SPG	7.8
14.0	ТО	15.2
4.2	BLK	4.4

TANISHA WRIGHT DISHING THE ROCK

Tanisha Wright recorded a New York Liberty individual season-high nine assists in its 90-78 win at Connecticut on August 14. She led New York and ranked 9th in the WNBA this season, averaging 3.5 assists per game and is one of the best all-time at distributing the basketball, ranking 14th in league history with 1,127-career assists.

WNBA All-Time Assists

13.	Vickie Johnson	1,205
14.	Tanisha Wright	1,127
15.	Swin Cash	1,090

LENDING A HAND

Distributing the basketball proved to be a key to New York's success this season. The Liberty averaged 16.7 assists per game, which ranked fifth in the league, and in its wins the team averaged more than three more assists per game. In 23 victories, New York was averaging 17.8 assists per game, compared to just 14.5 in its eight losses. For the year, the Liberty recorded an assist on 60.5 percent of its made baskets. Tanisha Wright (3.5) led New York in assists.

LIBERTY LIMITING FIELD GOAL PERCENTAGE

- The Liberty ranked 1st in the league in opponent field goal percentage, limiting teams to 39.3 percent, and first allowing 71.1 ppg.
- New York held 19 opponents under 40.0 percent shooting, the league average for field-goal percentage was .425.
- In its 73-64 win at Atlanta on June 21, the Liberty held the Dream to just 29.7 percent shooting, on 19-for-64 from the field.
- The Liberty had not held an opponent to under 30-percent on the road since June 1, 2007, when it held Minnesota to .274 (20-for-73) from the field in a 70-60 victory.
- New York held four teams under 30 percent from the field, doing so three times on the road, most recently limiting San Antonio to just 27.0 shooting on August 19.
- San Antonio posted the lowest field goal percentage for a NY foe since 2012, when Phoenix shot just 17-of 69 (.246).
- New York held the Stars to just 45 points in its win on August 19, which matches the fewest points allowed in a WNBA game this season.

PRINCE FACTOR

Although she missed the first 10 games of the season due international obligations, since rejoining the Liberty at the end of June, guard Epiphanny Prince had no trouble fitting in, helping lead New York to a 17-6 mark after she made her debut at Washington on July 9. She has scored in double figures in 23-of-27 games this season, posting a season-high 30 points at Chicago on August 7, while averaging 15.0 ppg. Her ability to create for others has also played a key role, as she has four-plus assists in 14 games and was second on the team averaging 3.4 assists and first with 2.0 steals per game. Tina Charles also saw her production take off. Over the last 22 games prior to clinching home court, she averaged 18.9 ppg while shooting 49.4 percent from the field, during the first 10 games of the season she averaged 15.1 ppg, shooting 38.7 percent.

TINA CHARLES NETS SEASON-HIGH 31 POINTS IN WIN AT CONNECTICUT

All-Star Tina Charles topped 30 points for a second time this season, scorching the Connecticut Sun to the tune of 31 points in a 90-78 Liberty win on August 14. Charles matched her career high of 14 made field goals, and finished one point shy of her career-best of 32. She also scored 30 points in an 81-77 win at Seattle back on July 21. Charles ranked fourth in the WNBA averaging 17.1 ppg this season, and was second with 8.5 rebounds per game.

TINA CHARLES PLAYER OF THE WEEK/MONTH OF JULY

Tina Charles was named the Eastern Conference Player of the Week on Aug. 3, and followed that up with her fifth-career Player of the Month award just 24 hours later. Charles was tabbed as the East's top player for July after leading the Liberty to a 6-2 record, while averaging 19.9 points and 9.5 rebounds per game; New York went 4-2 on the road during the stretch. It is the second time she has been named Player of the Month as a member of the Liberty. In two games the week prior to her Player of the Week nod, she posted 18 points and eight boards at Indiana, then erupted for 29 points in a win over Seattle.

BECKY HAMMON INDUCTED INTO LIBERTY RING OF HONOR

One of the greatest players to ever wear a Liberty uniform and a perennial fan favorite, Becky Hammon was inducted into the New York Liberty Ring of Honor with a halftime ceremony on August 2. Undrafted out of Colorado State, Hammon went on to enjoy a 16-year WNBA career, the first eight of which were spent in New York, where she helped lead the franchise to three WNBA Finals appearances (1999, 2000, 2002). She ranks second in franchise history in games played (227) and is third in points scored (2,367) and fourth in assists (575). Hammon became the sixth member of the Liberty Ring of Honor, joining current Director of Player Development Teresa Weatherspoon, Sue Wicks, Kym Hampton, Rebecca Lobo and Vickie Johnson.

NEW YORK OWNS THE PAINT

Getting to the basket and protecting the rim emerged as two strengths of this year's New York Liberty team. The Liberty averaged 33.4 ppg in the paint, which may have ranked just third in the league, but New York was outscored in the paint just twice during the regular season. The Liberty led the league in defensive field goal percentage at .393. New York allowed just 23.9 ppg in the paint, by far the fewest in the league; Minnesota is second at 29.2.

NY Liberty Defense	FGA	FGM	FG%	FG% WNBA Rank
Shots 1-5 Feet	326	650	.502	2nd
Shots 6-10 Feet	66	212	.311	2nd
Shots 11-15 Feet	73	225	.324	1st
All Field Goals	855	2176	.393	1st



The New York Liberty and DraftKings on June 4 announced a marketing partnership that makes the daily fantasy sports destination the Marquee Partner of the Liberty.

As the Liberty's new Marquee Partner, DraftKings' logo will appear on the team's home and away uniforms and shooting shirts for all games. This will provide DraftKings with premium brand exposure to fans in-arena, and to consumers via national and local television broadcasts and media coverage.

This new relationship is part of a comprehensive, long-term marketing partnership that makes the daily fantasy sports destination a Signature Partner of MSG with year-round brand exposure across the company's unrivaled set of sports, entertainment and media properties in New York. Through the expansive partnership, DraftKings will be the exclusive Official Daily Fantasy Sports Partner of MSG's teams – including the New York Knicks, Rangers, Liberty and Westchester Knicks – and The World's Most Famous Arena.

LEAGUE RANKINGS (Playoffs)

NK

	STAT	RAP
Points Per Game	83.0	1
Opponent Points Per Game	73.8	3
FG Percentage	.464	4
Opponent FG Percentage	.416	2
Free Throw Percentage	.779	2 5
3FG Percentage	.460	2
Opponent 3FG Percentage	.424	6
Offensive Rebounds Per Game	10.8	Ŀ
Defensive Rebounds Per Game	23.5	5
Rebounds Per Game	34.3	4
Assists Per Game	19.3	2
Steals Per Game	7.3	
Turnovers Per Game	11.8	5 5
Blocks Per Game	4.0	5
Fouls Per Game	19.0	7

INDIVIDUAL LEAGUE LEADERS (Playoffs)

SWIN CASH Blocks Per Game	STAT 0.8*	RANK T-15
TINA CHARLES	STAT	RANK
Points Per Game	21.0*	4
Rebounds Per Game	8.0*	6
Assists Per Game	5.0*	2
Field Goal Percentage	.435*	19
Blocks Per Game	0.8*	T-15
Minutes Per Game	37.7*	2
EPIPHANNY PRINCE	STAT	RANK
Points Per Game	15.3*	T-11
Assists Per Game	3.0*	T-13
Three Point Field Goal Percentage	.500*	T-7
Free Throw Percentage	.889*	T-10
Steals Per Game	1.3*	T-14
Minutes Per Game	32.2*	13
SUGAR RODGERS	STAT	RANK
Points Per Game	12.5*	15
Assists Per Game	3.0*	T-13
Three Point Field Goal Percentage	.467*	12
Free Throw Percentage	867*	14
Steals Per Game	1.3*	T-14
KIAH STOKES	STAT	RANK
Rebounds Per Game	8.5*	5
Field Goal Percentage	.615*	2
Free Throw Percentage	.857*	16
Blocks Per Game	1.5*	6
CAROLYN SWORDS	STAT	RANK
Rebounds Per Game	5.3*	19
CANDICE WIGGINS	STAT	RANK
Three Point Field Goal Percentage	.500*	T-7
Steals Per Game	1.3*	T-14
TANISHA WRIGHT	STAT	RANK
Assists Per Game	4.0*	T-6
Field Goal Percentage	.520*	Ť-9
Minutes Per Game	31.9	14

TINA CHARLES NAMED EASTERN CONFERENCE PLAYER OF THE WEEK

For the first time this season, New York center Tina Charles was tabbed as the WNBA Eastern Conference Player of the Week on July 20. Charles was a force for New York, as the Liberty went 3-0 in the previous week, picking up wins over San Antonio, Connecticut and Phoenix, scoring in double figures in all three games with a pair of double-doubles averaging 18.0 points and 10.7 rebounds per game while shooting 44.4 percent from the field. She had 22 points and 12 rebounds in a big home win over the Sun and followed that up with 18 points and a season-high 14 rebounds as New York won at Phoenix, 75-73, for the first time since 2012.

KIAH STOKES BLOCKS FRANCHISE RECORD 8 SHOTS

Liberty rookie Kiah Stokes was a shot-blocking machine in the team's 64-57 win over Connecticut on July 16, as she came off the bench to record a franchise single-game record eight blocks. Five of those swatted shots came in the fourth quarter, when New York limited the Sun to just 3-of-16 shooting. The previous Liberty single-game record for blocked shots was six, set by Shameka Christon at Phoenix on July 16, 2006. In a short period of time, Stokes has established herself as a premier defender in the WNBA, ranking fourth in the league with 2.0 blocks per game while displaying the ability to guard nearly any player on the floor.

TINA CHARLES - MS. 3,000

Tina Charles became the 10th-fastest player in WNBA history to score 3,000 points when she finished with 21 points and 10 rebounds in a win over Washington on July 9. With 3,413-career points, she now ranks 45th in WNBA history, while her 17.3 ppg scoring average is the 10th-best mark all-time. Charles led New York in scoring (17.1 ppg) and rebounding (8.5 rpg) this season. She had 12 double-doubles this season and her 109 over her six-year career already rank second all-time, trailing just Lisa Leslie's record of 157.

LIBERTY HOST 18,617 FANS DURING CAMP DAY WIN

The New York Liberty defeated the San Antonio Stars, 84-68, Wednesday afternoon at Madison Square Garden in front of 18,617 people, the largest crowd to watch a Liberty game at The Garden since 2002. It was the sixth-largest crowd to ever see a Liberty regular season game at Madison Square Garden, and the most fans since the team drew 19,563 against the Charlotte Sting on August 11, 2002.

CLIMBING THE CAREER CHARTS

With her 21 points against Washington on July 9, Tina Charles became the 10th-fastest player to reach 3,000-career points, doing so in just 175-career games. She also entered No. 50 in the all-time WNBA scoring list at 3,005 points, and in New York's game against Indiana on August 23, she moved past Monique Currie for 45th place all-time and 16th amongst active players. Her 10.2 rpg career-average is the best in WNBA history and her 17.3 ppg career scoring average is currently 10th all-time.

WNBA All-Time Scoring			WNBA All-Time Rebounding			
45.	Tina Charles	3,413	16.	Sancho Lyttle	2,090	
46.	Crystal Langhorne	3,369	17.	Tina Charles	2,018	
47.	Monique Currie	3,286	18.	Tammy Sutton-Brown	2,010	
48.	Shameka Christon	3,044	19.	Erika DeSouza	1,989	

WIGGINS POURS IN FIVE 3-POINTERS AT CHICAGO

Candice Wiggins was a flame thrower on the June 30 matchup at Chicago, shooting 5-of-5 from 3-point range for a season high 15 points. The performance enabled the sharp-shooting guard to break out of a bit of a scoring slump to start the season, where she hit just one 3-pointer through the first nine games of the year. She has hit a career-best six 3-pointers two times, the last of which actually came against the Liberty on Sept. 1, 2013, when she was a member of the Tulsa Shock.

ROOKIE REBECCA ALLEN TO MISS REMAINDER OF 2015 SEASON

The New York Liberty have been short handed to start the season due to Epiphanny Prince's commitment to compete in the EuroBasket Women 2015 Tournament during the month of June, but that lineup became a little thinner when it was announced that dynamic rookie forward Rebecca Allen will miss the remainder of the 2015 season in order to surgically repair a left-knee injury. That absence leaves the Liberty with 10 active players on the roster until Prince returns.

ISIAH THOMAS NAMED TEAM PRESIDENT

Naismith Memorial Basketball Hall of Famer Isiah Thomas was named the President of the New York Liberty on May 5; he will oversee basketball and business operations for the franchise. Thomas played a critical role in the Liberty's busy offseason, which featured a number of trades and free agent signings, resulting in a new look team that features a blend of veteran leaders and exciting young talent heading into 2015. Additionally, Thomas created the Director of Player Development position now held by Liberty legend Teresa Weatherspoon, the first such position for any franchise in the WNBA. Thomas played 13 seasons for the Detroit Pistons, winning back-to-back NBA titles with Liberty head coach Bill Laimbeer in 1989-90. He has held NBA front office positions with the Toronto Raptors, Indiana Pacers and New York Knicks, spent three years as the head men's basketball coach at Florida International University, and currently works as an analyst for NBA TV.

NEW YORK LIBERTY STAT COMPARISON VS. 2015 WNBA PLAYOFF TEAMS

	Average	vs. Chicago	vs. Indiana	vs. Washington	vs. Los Angeles	vs. Minnesota	vs. Phoenix	vs. Tulsa
Points Per Game	74.4	77.5	75.2	63.8	69.0	78.0	71.5	69.0
Points Allowed Per Game	71.1	72.3	80.8	74.8	61.5	69.5	65.0	76.0
Field Goal Percentage	.426	.431	.436	.352	.365	.474	.361	.413
Opponent Field Goal Percentage	.393	.385	.426	.410	.341	.416	.362	.402
3-Point Field Goal Percentage	.309	.396	.266	.163	.227	.355	.304	.391
Opponent 3-Point Field Goal Percentage	.348	.340	.422	.383	.308	.304	.263	.410
Rebounds Per Game	44.3	45.8	39.6	44.3	50.5	42.5	58.5	38.5
Opponent Rebounds Per game	39.9	40.5	40.0	44.3	39.0	35.5	37.0	39.0
Turnovers Per Game	16.0	13.3	16.8	18.8	12.0	15.0	15.0	23.5
Opponent Turnovers Per Game	14.0	12.3	14.8	12.8	12.0	12.0	11.5	7.5

LIBERTY MAKES A SPLASH IN THE DRAFT

The Liberty made five picks in the 2015 WNBA Draft, including a pair of first rounders, despite entering the day without a first-round pick, which had been sent to Connecticut in 2014 to acquire All-Star center Tina Charles. New York traded Alex Montgomery to San Antonio and selected All-American point guard Brittany Boyd from California. Additionally, the Liberty traded guard Anna Cruz and two picks to the Minnesota Lynx, selecting center Kiah Stokes from the University of Connecticut with the 11th overall pick.

NEW YORK STATE OF MIND

This year's team will have a local feel with three players hailing from the NYC metropolitan area: Tina Charles (Brooklyn – Christ the King), Epiphanny Prince (Queens - Murry Bergtraum), and Essence Carson (Paterson, N.J. - Paterson Eastside). Additionally, veteran guard Tanisha Wright was born in Brooklyn before moving to Pittsburgh as a child.

FRESH LOOK

This New York Liberty roster will look very different from a year ago. Of the 18 players that reported to camp in 2014, three remain on the active roster heading into 2015 (Tina Charles, Essence Carson, Sugar Rodgers). Carson is the only member of the Liberty that was on the roster when head coach Bill Laimbeer took over prior to the 2013 season.

RILL IS RACK

Head coach Bill Laimbeer returns for his third season with the New York Liberty. Laimbeer has won three WNBA titles (2003, 2006, 2008), all with the Detroit Shock, and was named the WNBA Coach of the Year in 2003 when he led the Shock to the first of three championships.

CONNECTICUT CONNECTION

Including 2015 First Round draft pick Kiah Stokes, the Liberty have a University of Connecticut connection, with three former Huskies on the squad (Tina Charles, Swin Cash), which ties for the most in the league (Seattle, Washington).

WELCOME HOME SPOON!

Liberty legend Teresa "T-Spoon" Weatherspoon rejoins the franchise as its first Director of Player Development, Weatherspoon, who played for the Liberty for seven seasons from 1997-2003, is in the Madison Square Garden Walk of Fame. She was a consultant with the team last season, and was the head coach at her alma mater Louisiana Tech from 2009-13. Weatherspoon is the Liberty's all-time leader in assists (1,306) and steals (453).

VETERAN LEADERSHIP

New York's roster is balanced with young players and veteran leaders who have WNBA titles on their resumes, including a pair of offseason acquisitions in Tanisha Wright and Candice Wiggins.

Swin Cash – The Liberty traded for Swin during the 2014 season and then resigned her this winter. A 13-year veteran, Swin has won three WNBA titles, including two with Bill Laimbeer when she played for the Detroit Shock (2003, 2006). She won her third league championship as a member of the Seattle Storm in 2010. Entering her 14th season in the league, Cash is tied for the second-longest WNBA tenure, trailing just Atlanta's DeLisha Milton-Jones.

Tanisha Wright – Wright played her first 10 WNBA seasons with Seattle, winning a WNBA title in 2010. She has been named to the WNBA All-Defensive team four times and has been exceedingly reliable during her career, as she is the only player in league history to compete in at least 32 games for nine consecutive seasons for the same team.

Candice Wiggins - Wiggins was a member of Minnesota's WNBA Championship team in 2011. She was drafted by the Lynx in 2008 and played there for six seasons before suiting up last year for the Los Angeles Sparks.

HERB WILLIAMS JOINS COACHING STAFF

Longtime NBA coach Herb Williams has joined the New York Liberty staff as an assistant coach. Williams began his coaching career as a New York Knicks assistant in 2003, before serving as the interim head coach in 2004 and 2005. The Columbus, Ohio, native, played collegiately at The Ohio State University from 1977-81, then enjoyed an 18-year playing career before joining the coaching ranks in 2003.

ALL-TIME PLAYOFF RECORDS

ALL TIME GAMES PLAYED

1.

2.

4.

4 6.

7.

9.

McWilliams-Franklin, Taj	64
Catchings, Tamika	60
Hammon, Becky	60
Brunson, Rebekkah	59
Whalen, Lindsay	59
Douglas, Katie	56
Cash, Swin	53
Johnson, Vickie	53
Leslie, Lisa	52
Riley, Ruth	52
Smith, Tangela	52

ALL TIME GAMES STARTED

1.	McWilliams-Franklin, Taj	64
2.	Catchings, Tamika	59
	Whalen, Lindsay	59
4.	Douglas, Katie	55
5.	Johnson, Vickie	53
6.	Leslie, Lisa	52
7.	Cash, Swin	50
	Smith, Tangela	50
9.	Nolan, Deanna	48
10.	Milton-Jones, DeLisha	47

ALL TIME POINTS PER GAME

1.	Cooper, Cynthia	23.3
2.	McCoughtry, Angel	22.2
3.	Parker, Candace	20.9
4.	Taurasi, Diana	20.9
5.	Pondexter, Cappie	19.8
6.	Augustus, Seimone	18.6
7.	Charles, Tina	18.4
8.	Moore, Maya	18.3
9.	Nolan, Deanna	18.1
10.	Delle Donne, Elena	17.6

ALL TIME REBOUNDS PER GAME

1.	Parker, Candace	9.9
2.	Fowles, Sylvia	9.8
3.	Ford, Cheryl	9.8
4.	Charles, Tina	9.6
5.	Larkins, Erlana	9.1
6.	Leslie, Lisa	9.1
7.	Catchings, Tamika	8.9
8.	Williams, Natalie	8.4
9.	Griffith, Yolanda	8.0
10.	de Souza, Erika	7.8

ALL TIME BLOCKS PER GAME

Griner, Brittney	3.07
Leslie, Lisa	2.54
Dydek, Margo	2.46
Charles, Tina	1.91
Bullett, Vicky	1.86
Fowles, Sylvia	1.80
Parker, Candace	1.79
Jackson, Lauren	1.52
Delle Donne, Elena	1.50
Riley, Ruth	1.48
	Leslie, Lisa Dydek, Margo Charles, Tina Bullett, Vicky Fowles, Sylvia Parker, Candace Jackson, Lauren Delle Donne, Elena

LIBERTY TEAM HIGHS

POINTS		at Connecticut (8/14)
FIELD GOALS MADE		
FIELD GOALS ATTEMPTED		
3-POINT FG MADE	9	at Chicago (6/30)
3-POINT FG ATTEMPTED		vs. Atlanta (9/1)
FREE THROWS MADE		at Los Angeles (7/22)
FREE THROWS ATTEMPTED		at Atlanta (7/12)
OFFENSIVE REBOUNDS		at Los Angeles (7/22)
DEFENSIVE REBOUNDS		
TOTAL REBOUNDS	55	at Los Angeles (7/22)
ASSISTS		
STEALS		vs. Atlanta (6/5)
BLOCKED SHOTS		vs. Connecticut (7/16)
TURNOVERS		at Tulsa (6/26)

OPPONENT TEAM HIGHS

DOINTC	··· WL:
POINTS	
FIELD GOALS MADE32	vs. Washington (9/11)
FIELD GOALS ATTEMPTED78	vs. Washington (9/18)
3-POINT FG MADE12	
3-POINT FG ATTEMPTED24	vs. Washington (6/14)
	at Tulsa (6/26)
FREE THROWS MADE26	at Atlanta (7/12)
	at Indiana (9/13)
FREE THROWS ATTEMPTED36	at Atlanta (7/12)
OFFENSIVE REBOUNDS13	at Atlanta (6/21)
DEFENSIVE REBOUNDS	at Los Angeles (7/22)
	vs. Washington (9/11)
	vs. Washington (9/18)
TOTAL REBOUNDS40	vs. Washington (9/18)
ASSISTS25	vs. Washington (9/11)
STEALS	
	at Atlanta (6/21)
BLOCKED SHOTS9	
	vs. Chicago (9/3)
TURNOVERS21	

LIBERTY TEAM LOWS

POINTS		vs. Washington (9/11)
FIELD GOALS MADE		at Los Angeles (7/22)
FIELD GOALS ATTEMPTED		at Tulsa (6/26)
3-POINT FG MADE	0	at Los Angeles (7/22)
	0	vs. Chicago (9/3)
3-POINT FG ATTEMPTED	5	at Tulsa (6/26)
FREE THROWS MADE		
FREE THROWS ATTEMPTED	8	
OFFENSIVE REBOUNDS		
DEFENSIVE REBOUNDS		at Atlanta (7/12)
TOTAL REBOUNDS		
ASSISTS	8	at Los Angeles (7/22)
STEALS		
BLOCKED SHOTS		5x, last at Washington (9/20)
TURNOVERS	8	3x, last vs. Washington (9/22)

OPPONENT TEAM LOWS

POINTS	45	at San Antonio (8/19)
FIELD GOALS MADE		at San Antonio (8/19)
FIELD GOALS ATTEMPTED		
3-POINT FG MADE		
3-POINT FG ATTEMPTED		
FREE THROWS MADE		vs. Chicago (8/11)
FREE THROWS ATTEMPTED	5	vs. Chicago (8/11)
OFFENSIVE REBOUNDS		at Connecticut (8/14)
DEFENSIVE REBOUNDS		
TOTAL REBOUNDS		
ASSISTS		
STEALS		
BLOCKED SHOTS	0	vs. Indiana (9/23)
TURNOVERS		
		, , ,

LIBERTY INDIVIDUAL HIGHS

POINTS		Tina Charles at Connecticut (8/14)
FIELD GOALS MADE		Tina Charles 2x, last at Connecticut (8/14)
FIELD GOALS ATTEMPTED		Tina Charles vs. Washington (9/18)
3-POINT FG MADE	5	Candice Wiggins at Chicago (6/30)
	5	Sugar Rodgers vs. Atlanta (9/1)
		Sugar Rodgers vs. Atlanta (9/1)
FREE THROWS MADE		Sugar Rodgers vs. Washington (9/22)
FREE THROWS ATTEMPTED		Tina Charles vs. Connecticut (7/16)
OFFENSIVE REBOUNDS	6	Tina Charles 2x, last at Phoenix (7/18)
DEFENSIVE REBOUNDS		Tina Charles vs. Atlanta (6/5)
TOTAL REBOUNDS		Tina Charles 3x, last at Minnesota (9/6)
ASSISTS	9	Tanisha Wright at Connecticut (8/14)
		Tina Charles vs. Indiana (9/23)
		Epiphanny Prince at Connecticut (8/14)
BLOCKED SHOTS	8	
TURNOVERS	7	Tanisha Wright at Tulsa (6/26)
MINUTES		Tina Charles vs. Washington (9/18)

OPPONENT INDIVIDUAL HIGHS

POINTS		Angel McCoughtry at Atlanta (7/12)
FIELD GOALS MADE		Stefanie Dolson at Washington (7/9)
FIELD GOALS ATTEMPTED		Elena Delle Donne at Chicago (6/30)
		Maya Moore vs. Minnesota (8/28)
3-POINT FG MADE	6	Tayler Hill at Washington (9/20)
3-POINT FG ATTEMPTED	9	Cappie Pondexter at Chicago (6/30)
	9	Shoni Schimmel vs. Atlanta (9/1)
	9	lvory Latta vs. Washington (9/22)
FREE THROWS MADE		Odyssey Sims vs. Tulsa (8/15)
FREE THROWS ATTEMPTED		Angel McCoughtry at Atlanta (7/12)
OFFENSIVE REBOUNDS		Jayne Appel at San Antonio (8/19)
		Emma Meesseman vs. Washington (9/18)
DEFENSIVE REBOUNDS		Nneka Ogwumike vs. Los Angeles (6/28)
TOTAL REBOUNDS		Nneka Ogwumike vs. Los Angeles (6/28)
ASSISTS		Courtney Vandersloot at Chicago (6/30)
STEALS	6	Sancho Lyttle at Atlanta (6/21)
BLOCKED SHOTS	7	Brittney Griner at Phoenix (7/18)
TURNOVERS	6	Erika DeSouza at Atlanta (7/12)
MINUTES		Nneka Ogwumike vs. Los Angeles (6/28)
		Maya Moore vs. Minnesota (8/28)

On Wednesday, June 3, the New York Liberty hosted the Summer Tip Off presented by Chase as a part of its WNBA Cares Week initiative. The Liberty saw every member of the 2015 squad, in addition to coaches, and Liberty legends, fan out across New York City and New Jersey to host 11 youth basketball clinics simultaneously. The Libs held at least one clinic in every one of NYC's five boroughs in addition to two in New Jersey. More than 1,000 local youth were impacted through the clinics, and every participant was provided with tickets to the season opener at Madison Square Garden. In addition to Madison Square Garden Marquee partner Chase, the New York City Parks and Recreation Department, Paterson Eastside High School and Queen City Academy stepped up to bring basketball to kids across the NYC metro area.

CHASE 🗘

TRANSACTIONS: First round pick in the 2015 WNBA Draft, ninth overall selection.



COLLEGE HIGHLIGHTS: Earned a 2015 AP All-American (2nd Team) selection as a senior with the University of California 2015 Pac-12 All-Defensive Team
2015 WBCA All-Region Named to the All-Pac 12 Team and All-Pace 12 Defensive Team three years in a row (2013, 2014, 2015) Averaged 13.4
points, 7.7 rebounds, and 6.8 assists per game in collegiate career One of four players in the country named to the midseason lists for the Wade Trophy,
Naismith Trophy, Wooden Award, Nancy Lieberman Award and the Dawn Staley Award One of just three players in the country to average at least 14
points, 6 rebounds and 5 assists with her 14.5 points, 6.8 rebounds, 5.8 assists and 2.9 steals per game.

2015 SEASON: Had surgery to repair broken bone in left wrist on Sept. 5, will miss 5-6 weeks... Named to the 2015 WNBA All-Rookie Team, finishing third with eight votes... Scored 12 of her 14 points in the first half, also dishing out 3 assists, in her WNBA regular season debut against Atlanta (6/5)... Made her 1st WNBA start vs. Indiana (6/9), dished out 5 assists... Received her 2nd start at point guard vs. Phoenix (6/11), had 7 points, 4 assists, and 1 turnover... Scored 11 points with her first-career 3-pointer against Indiana (6/19)... Came off the bench to score 18 points with 2 assists, 2 steals, 2 blocks in a win at Atlanta (6/21)... Had 6 points, 3 rebounds and 2 assists in just 8:30 in a win at Chicago (6/30)... Came off the bench to score 10 points with 2 assists and 2 steals at Atlanta (7/12)... Scored 6 points with 4 rebounds and 2 assists in 11 minutes off the bench in a win over Connecticut (7/16)... Scored 11 of her 13 points in the 4th guarter and had three steals in the final three minutes to help New York come back from an 8-point 4th guarter deficit to win at Phoenix (7/18)... Had a season-high 6 rebounds to go along with 7 points in a win at Chicago (8/7)... Poured in a season-high 22 points (6-11 FG), 16 in the second half, while shooting 8-of-10 from the line, to lead the Liberty offensively against Tulsa (8/15)... Had 10 points with 4 assists and 2 steals in a win at San Antonio (8/19)... Sparked a second-half comeback win against Atlanta, finishing with 7 points, 4 assists and 5 rebounds (8/21)... Doled out a season-high 6 assists with 14 points and 6 rebounds in 22 minutes off the bench at Indiana (8/23).

PTS 22.....vs. Tulsa (8/15/15) FGMvs. Tulsa (8/15/15) 3FGM 2.....vs. Tulsa (8/15/15) REB 6.....2x, last at Indiana (8/23/15) AST..... 6.....at Indiana (8/23/15) STL 4...2x, last at San Antonio (8/19/15) BLK..... at Atlanta (6/21/15) MIN 26vs. Indiana (6/9/15) **CAREER HIGHS** PTSvs. Tulsa (8/15/15) FGM 6.....vs. Tulsa (8/15/15) .. 2.....vs. Tulsa (8/15/15) 3FGM REB 6.....2x, last at Indiana (8/23/15) AST.....at Indiana (8/23/15) STL 4...2x, last at San Antonio (8/19/15) BLK.....at Atlanta (6/21/15) MIN 26.....vs. Indiana (6/9/15)

SEASON HIGHS

2015 GAME-BY PRESEASON	Y-GAME S	TATISTI	cs																		
Opponent	Date	MIN	FGM	FGA	FG%	3PM	3PA	3P%	FTM	FTA	FT%	OR	DR	REB	AST	STL	BLK	T0	PF	PTS	+/-
vs. Chicago	5.22	18:44	2	10	.200	0	1	.000	3	4	.750	1	1	2	2	1	0	3	1	7	-14
ATLANTA	5.27	12:01	2	6	.333	0	1	.000	0	0	.000	1	3	4	2	0	0	2	0	4	-18
At Minnesota	6.1	18:22	2	9	.222	1	2	.500	2	4	.500	0	5	5	4	1	0	3	1	7	-3
REGULAR SEAS				_																	
ATLANTA	6.5	19:30	4	7	.571	0	2	.000	6	6	1.000	1	3	4	3	4	0	3	4	14	12
@ Washington	6.6	14:44	1	5	.200	0	1	.000	0	0	.000	0	3	3	3	0	0	2	3	2	-3
INDIANA	6.9	26:25	3	7	.429	0	0	.000	2	2	1.000	0	1	1	5	0	0	4	2	8	5
PHOENIX	6.11	21:52	3	10	.300	0	0	.000	1	1	1.000	0	5	5	3	2	0	1	2	7	10
WASHINGTON	6.14	24:54	2	8	.250	0	2	.000	7	7	1.000	2	3	5	3	2	0	5	3	9	-2
INDIANA	6.19	25:52	4	11	.364	1	3	.333	2	2	1.000	3	2	5	2	2	0	2	4	11	1
@ Atlanta	6.21	24:02	5	10	.500	1	2	.500	7	8	.875	1	4	5	2	2	2	6	3	18	11
@ Tulsa	6.26	9:29	1	1	1.000	0	0	.000	1	2	.500	0	2	2	2	1	0	1	4	3	4
LOS ANGELES	6.28	14:57	2	5	.400	0	1	.000	0	2	.000	1	1	2	2	0	0	1	2	4	-1
@ Chicago	6.30	8:30	2	3	.667	0	1	.000	2	2	1.000	0	3	3	2	0	0	1	0	6	8
@ Washington	7.9	4:55	0	0	.000	0	0	.000	0	0	.000	0	0	0	0	0	0	0	1	0	1
@ Atlanta	7.12	18:34	3	4	.750	1	1	1.000	3	10	.300	1	4	5	2	2	0	1	2	10	9
SAN ANTONIO	7.15	14:21	1	4	.250	0	0	.000	2	2	1.000	0	2	2	2	2	0	2	4	4	4
CONNECTICUT	7.16	11:07	2	7	.286	0	1	.000	2	4	.500	0	4	4	2	1	0	1	0	6	-4
@ Phoenix	7.18	14:32	3	6	.500	0	0	.000	7	10	.700	0	2	2	1	3	0	1	3	13	0
@ Seattle	7.21	10:32	0	1	.000	0	0	.000	1	2	.500	0	1	1	3	0	0	2	1	1	-2
@ Los Angeles	7.22	11:26	0	3	.000	0	2	.000	0	0	.000	0	3	3	2	1	0	1	1	0	6
@ Indiana	7.29	4:46	0	0	.000	0	0	.000	0	0	.000	0	0	0	0	1	0	2	0	0	-7
SEATTLE	8.2	9:41	0	7	.000	0	1	.000	0	0	.000	1	1	2	3	1	0	0	1	0	-11
@ Chicago	8.7	12:45	2	5	.400	0	1	.000	3	6	.500	0	6	6	2	2	0	0	5	7	10
CHICAGO	8.11	8:19	1	2	.500	1	1	1.000	2	2	1.000	0	1	1	3	2	0	0	3	5	2
@ Connecticut	8.14	6:11	1	2	.500	0	0	.000	0	0	.000	0	0	0	1	1	0	0	0	2	5
TULSA	8.15	24:45	6	11	.545	2	5	.400	8	10	.800	2	1	3	3	1	0 0	2	3	22	9
@ San Antonio	8.19	13:43	4	7	.571	0	0	.000	2	2	1.000	1	1	2	4	4	0	2	2	10	16
ATLANTA	8.21	19:34	3	4	.750	1	2	.500	0	0	.000	1	4	5	4	0	0	1	1	7	8
@ Indiana	8.23	21:45	4	9	.444	0	1	.000	6	11	.545	2	4	6	6	0	0	1	1	14	5
MINNESOTA	8.28	8:22	4	3	.000	0	1	.000	2	2	1.000	0	2	2	2	0	0	2	1	2	-4
@ Connecticut	8.29	9:44	1	2	.500	0	0	.000	2	2	1.000	0	0	0	1	2	0	2	0	4	12
ATLANTA	9.1	7:27	2	4	.500	1	1	1.000	2	2	.000	0	0	0	0	2	0	1	1	5	-11
CHICAGO	9.3	7:16	0	3	.000	0	1	.000	4	6	.667	1	1	2	2	1	0	1	1	4	-3
		7.10	DNP	5	.000	U		.000	4	0	.007			2	2		U			4	-5
@ Minnesota	9.6																				
CONNECTICUT	9.9		DNP																		
WASHINGTON	9.11		DNP																		
@ Indiana	9.13		DNP																		
EASTERN CON	FERENCE	SEMIFIN	NALS																		
WASHINGTON	9.18		DNP																		
at Washington	9.20		DNP																		
WASHINGTON	9.22		DNP																		
EASTERN CON	FERENCE	FINALS																			
INDIANA	9.23		DNP																		
at Indiana	9.27																				
YEAR-BY-YE		DACES																			
	AR AVEI TEAM	G	GS	MPG	FG%	3	P%	FT%	ORE	B	DREB	RPO	G	APG	SPG		BPG	TO	P	FI	PPG
	NYL	30	4	14.3	.391		67	.713	0.6		2.1	2.7		2.3	1.1		0.0	1.6			5.6
Career	INIL	<u>30</u>	4	14.3	.391 .391		67	.713	0.0		2.1 2.1	2.7		2.3 2.3	1.2		0.0 0.0	1.0 1.6			5.6 5.6
YEAR-BY-YE																					
<u>SEASON</u>	TEAM	G	GS	MIN	FGM-	A 3F	PM-A	FTM-A	ORE	B	DREB	REB	}	AST	STL		BLK	T0	F	PF I	<u>PTS</u>
2015	NYL	30	4	430	59 - 15	1 8	- 30	72 - 101	17		64	81		70	35		2	48	5	. 8	198
Career		30	4	430	59 - 15			72 - 101	17		64	81		70	35		2	48			98

TRANSACTIONS: First round pick in 2008 WNBA Draft, seventh overall selection.



CAREER HIGHLIGHTS: Returned to play in 26 games last season, making 11 starts, after missing most of the 2013 season with a torn ACL... Selected to represent the Eastern Conference in the 2011 WNBA All-Star Game... Ranks seventh in Liberty history with 1,790 points... Averaged a career-best 11.6 points per game and scored in double figures in 20 games during the 2012 season... Two-time winnner of the WNBA Community Assist Award presented by State Farm (June 2014, June 2015)... Graduated ranked 17th on the Rutgers All-Time scoring list and was named the BIG EAST Defensive Player of the Year three times... From Paterson, N.J. (Paterson Eastside)

2015 SEASON: Won the WNBA Community Assist Award presented by State Farm for the month of June; second time in her career she has earned the Community Assist award... Started at guard and scored 5 points with 3 assists in a win over Atlanta in the regular season opener (6/5)... Scored season-high 14 points against Indiana (6/9) and was perfect from 3-point range going 3-for-3... Scored in double figures for the 2nd-straight game vs. Phoenix with 10 points on 2-for-4 shooting from three, dished out 3 assists and grabbed 4 boards (6/11)... Led all Liberty scorers with 12 points (6-11 FG) vs. Washington (6/14)... Scored all 7 points in the 1st quarter at Tulsa (6/26)... Played a season-high 32 minutes, finishing with 9 points and 4 assists in a win over Los Angeles (6/28)... Dished out a career-high 7 assists to go along with eight points in a road win over Chicago (6/30)... Came off the bench to lead the Liberty with a season-high 16 points (7-12 FG) in just 18 minutes in a win over San Antonio (7/15)... Scored 6 points with a season-best 3 steals in a win at Seattle (7/21)... Grabbed 7 rebounds and scored 12 points, getting to the line 10 times, in a win at Los Angeles (7/22)... Finished with 11 points (5-8 FG) in a win over Seattle (8/2)... Tied for the team lead with a season-high eight rebounds, also scoring four points against Chicago (9/3)... Had 7 points and 3 rebounds in a win over Connecticut (9/9)... Came off the bench to score 9 points in a win at Washington in the Eastern Conference Semifinals (9/20).

2015 GAME-BY-GAME STATISTICS

Opponent	Date	MIN	FGM	FGA	FG%	3PM	3PA	3P%	FTM	FTA	FT%	OR	DR	REB	AST	STL	BLK	T0	PF	PTS	H
vs. Chicago	5.22	21:07	2	6	.333	1	2	.500	0	0	.000	0	2	2	2	1	0	1	2	5	
ATLANTA	5.27	20:45	4	8	.500	0	1	.000	2	3	.667	0	1	1	3	0	0	1	1	10	
@ Minnesota	6.1	23:07	3	11	.273	0	3	.000	0	0	.000	2	1	3	5	1	1	0	0	6	
REGULAR SEAS	ON																				
ATLANTA	6.5	16:29	2	5	.400	0	1	.000	1	1	1.000	0	0	0	3	0	1	2	5	5	
@ Washington	6.6	10:04	1	5	.200	0	2	.000	0	0	.000	0	1	1	0	0	0	0	0	2	
INDIANA	6.9	23:40	5	8	.625	3	3	1.000	1	1	1.000	0	1	1	1	1	0	0	1	14	
PHOENIX	6.11	25:12	4	9	.444	2	4	.500	0	0	.000	0	4	4	3	0	0	2	3	10	
WASHINGTON	6.14	29:25	6	11	.545	0	1	.000	0	1	.000	1	5	6	0	1	0	1	1	12	
INDIANA	6.19	23:39	1	6	.167	0	1	.000	0	0	.000	2	3	5	0	1	0	2	0	2	
@ Atlanta	6.21	24:09	1	5	.200	0	0	.000	2	2	1.000	3	1	4	3	2	0	0	4	4	
@ Tulsa	6.26	23:36	3	8	.375	1	2	.500	0	1	.000	0	1	1	1	0	0	2	0	7	
LOS ANGELES	6.28	31:34	4	9	.444	1	4	.250	0	0	.000	1	1	2	4	0	1	1	0	9	
@ Chicago	6.30	30:25	2	10	.200	0	3	.000	4	4	1.000	1	3	4	7	0	0	1	2	8	
@ Washington	7.9	20:57	2	5	.400	0	2	.000	2	2	1.000	2	1	3	1	0	1	2	1	6	
@ Atlanta	7.12	16:29	0	2	.000	0	0	.000	0	0	.000	1	1	2	1	1	0	0	2	0	
SAN ANTONIO	7.15	18:01	7	12	.583	1	3	.333	1	1	1.000	1	1	2	1	0	0	1	1	16	
CONNECTICUT	7.16	11:00	1	5	.200	0	1	.000	0	0	.000	0	0	0	0	0	0	1	1	2	
@ Phoenix	7.18	16:02	4	6	.667	0	0	.000	0	0	.000	2	0	2	0	0	0	1	0	8	
@ Seattle	7.21	20:44	3	6	.500	0	0	.000	0	0	.000	1	2	3	3	3	0	0	1	6	
@ Los Angeles	7.22	29:11	3	8	.375	0	1	.000	6	10	.600	1	6	7	1	1	0	2	1	12	
@ Indiana	7.29	18:30	3	6	.500	0	1	.000	2	2	1.000	0	1	1	1	1	1	2	0	8	
SEATTLE	8.2	17:47	5	8	.625	0	0	.000	1	2	.500	1	1	2	1	0	0	0	0	11	
@ Chicago	8.7		DNP																		
CHICAGO	8.11	21:21	4	6	.667	1	1	1.000	0	0	.000	0	0	0	3	1	0	2	1	9	
@ Connecticut	8.14	18:27	1	7	.143	0	2	.000	0	0	.000	0	1	1	1	0	0	0	2	2	
TULSA	8.15	15:08	2	5	.400	0	1	.000	0	0	.000	0	1	1	1	0	1	0	3	4	
@ San Antonio	8.19	22:12	2	4	.500	0	0	.000	1	2	.500	0	3	3	1	1	0	1	0	5	
ATLANTA	8.21	9:57	1	5	.200	0	2	.000	0	0	.000	0	0	0	0	0	0	1	0	2	
@ Indiana	8.23	7:29	1	2	.500	0	0	.000	2	2	1.000	1	0	1	1	0	0	1	0	4	
MINNESOTA	8.28	15:02	0	4	.000	0	2	.000	0	0	.000	0	3	3	0	0	0	0	3	0	
@ Connecticut	8.29	12:21	2	6	.333	0	1	.000	0	0	.000	0	0	0	1	0	0	0	0	4	
ATLANTA	9.1	9:40	1	3	.333	1	1	1.000	0	0	.000	0	2	2	2	0	0	1	1	3	
CHICAGO	9.3	22:55	1	3	.333	0	1	.000	2	4	.500	0	8	8	0	0	0	3	1	4	
@ Minnesota	9.6	10:52	1	6	.167	1	4	.250	0	0	.000	0	0	0	0	0	1	1	0	3	
CONNECTICUT	9.9	15:56	2	6	.333	1	2	.500	2	2	1.000	0	3	3	0	0	0	0	1	7	
WASHINGTON	9.11	32:13	2	7	.286	0	1	.000	2	2	1.000	0	1	1	1	0	0	3	1	6	
@ Indiana	9.13	21:56	1	7	.143	0	2	.000	5	5	1.000	0	2	2	1	1	0	2	2	7	
EASTERN CONF	ERENCE	SEMIFIN	ALS																		
WASHINGTON	9.18	9:44	1	2	.500	0	0	.000	0	0	.000	0	1	1	0	0	0	2	2	2	
at Washington	9.20	23:24	4	8	.500	0	0	.000	1	1	1.000	1	1	2	1	0	0	0	1	9	
WASHINGTON	9.22	2:40	0	0	.000	0	0	.000	0	0	.000	0	0	0	0	0	0	0	0	0	
FASTERN CONE																					
EASTERN CONF INDIANA	9.23	16:54	1	5	.200	0	1	.000	0	0	.000	0	1	1	1	0	0	0	1	2	

FGM 7 vs. San Antonio (7/15/15)
3FGM
REB 8 vs. Chicago (9/3/15)
AST 7 at Chicago (6/30/15)
STL 3at Seattle (7/21/15)
BLK 1 5x, last at Minnesota (9/6/15)
MIN 32 vs. Los Angeles (6/28/15)
CAREER HIGHS
PTSat Detroit (9/10/09)
FGM 11 2x, last vs. San Antonio (7/8/12)
3FSM 4 vs. Sacramento (7/23/09)
REB 11 at Chicago (7/6/12)
AST 7 at Chicago (6/30/15)

SEASON HIGHS

16...

..... vs. San Antonio (7/15/15)

..... vs. Connecticut (8/18/11)

PTS...

STL

PLAYOFF HIGHS

. . 5.....

PTS	20	2x, last at Atlanta(9/7/10)
FGM	9	2x, last at Atlanta (9/7/10)
3FGM	2	at Indiana (8/29/10)
REB	5	3x, last at Indiana (9/19/11)
AST	3	vs. Indiana (9/17/11)
STL	2	3x, last at Indiana (9/19/11)
BLK	1	vs. Connecticut (9/29/12)
MIN	30	vs. Connecticut (9/29/15)

#17 ESSENCE CARSON GUARD • 6-1 • 8TH SEASON • RUTGERS



YEAR-BY-		RAGES															
SEASON	TEAM	G	GS	MPG	FG%	3P% F	T%	OREB	DREB	RPO	j Af	G	SPG	BPG	T0	PF	PP(
2008	NYL	34	30	19.0	.376	.276 .0	674	0.7	1.5	2.2	0.9	9	0.9	0.2	1.0	1.4	6.6
2009	NYL	34	34	25.3	.408	.333 .9	917	0.7	1.4	2.1	1.4	1	1.0	0.2	1.5	2.2	10.
2010	NYL	34	0	9.6		.160 .0	688	0.4	1.2	1.6	0.7		0.4	0.2	0.7	0.7	3.7
2011	NYL	32	5	22.7			738	1.0	1.8	2.8	1.		1.1	0.6	1.4	1.9	11.
2012	NYL	34	23	27.3		.343	778	0.9	2.6	3.4	1.		1.0	0.7	1.7	1.5	11.
2013	NYL	4	4	29.5			857	1.0	4.5	5.5	1.8		0.5	0.5	2.5	1.5	14.
2014	NYL	26	11	14.0	.354	.292 .8	833	0.3	1.3	1.7	0.9)	0.3	0.1	1.0	0.9	3.3
2015	NYL	33	12	19.5	.380	.245	773	0.5	1.7	2.3	1.	3	0.4	0.1	1.0	1.2	6.1
Career		231	119	19.9	.404	.316 .	770	0.7	1.7	2.4	1.	2	0.8	0.3	1.3	1.4	7.7
YEAR-BY-	FAR TOT	A1 S															
SEASON	TEAM	G	GS	MIN	FGM-A	3PM-A		FTM-A	OREB	DREB	REB	AST	STL	BLK	то	PF	PT:
2008	NYL	34	30	646	92 - 245	8 - 29		31 - 46	25	51	76	31	32	8	35	49	22
2009	NYL	34	34	859	131 - 321	34 - 102		44 - 48	24	48	72	46	37	10	54	76	34
2010	NYL	34	0	325	50 - 123	4 - 25		22 - 32	14	40	54	25	14	8	26	23	12
2011	NYL	32	5	725	139 - 318	24 - 62		59 - 80	31	59	90	53	38	20	46	60	36
2012	NYL	34	23	927	158 - 395	36 - 105		42 - 54	29	88	117	58	37	25	59	52	39
2013	NYL	4	4	118	22 - 40	1-3		12 - 14	4	18	22	7	2	2	10	6	57
2014	NYL	26	11	365	35 - 99	7 - 24		10 - 12	9	34	43	23	9	4	26	23	87
2015	NYL	33	12	642	78 - 205	12 - 49		34 - 44	18	57	75	43	14	6	35	38	202
Career		231	119	4607	705 - 1746	126 - 39	92	54 - 330	154	395	549	286	183	83	291	327	179
CAREER P	LAYOFF A	VERAG	ES														
SEASON	TEAM	G	GS	MPG	FG%	3P% F	T%	OREB	DREB	RPO	j Af	G	SPG	BPG	T0	PF	PP
2008	NYL	6	6	16.8			500	0.2	1.3	1.5	0.8		0.2	0.3	0.67	1.83	
2010	NYL	5	0	25.0			800	1.2	2.0	3.2	0.0		0.8	0.6	1.80	3.40	13.
2011	NYL	3	0	22.0			667	1.3	2.0	3.3	1.		2.0	0.3	2.00	1.67	9.0
2012	NYL	2	2	28.5			000	0.5	3.5	4.0	1.(0.5	0.5	2.00	1.00	
2015	NYL	3	0	12.0	.500	.000 1	.000	0.3	0.7	1.0	0.		0.0	0.0	0.7	1.0	3.7
Career		20	8	20.0	.436	.259 .	706	0.7	1.7	2.4	0.	8	0.6	0.4	1.3	2.0	7.8
CAREER P SEASON	LAYOFF 1 TEAM	G G	GS	MIN	FGM-A	3PM-A		FTM-A	OREB	DREB	REB	AST	STL	BLK	то	PF	PT
	MIV/I			101	16.22			1 2				r					

SEASON	TEAM	G	GS	MIN	FGM-A	3PM-A	FTM-A	OREB	DREB	REB	AST	STL	BLK	T0	PF	PTS
2008	NYL	6	6	101	16-33	1-6	1-2	1	8	9	5	1	2	4	11	34
2010	NYL	5	0	125	30-56	4-9	4-5	6	10	16	3	4	3	9	17	68
2011	NYL	3	0	66	10-28	1-5	6-9	4	6	10	4	6	1	6	5	27
2012	NYL	2	2	57	6-24	1-6	0-0	1	7	8	2	1	1	4	2	13
2015	NYL	3	0	36	5 - 10	0 - 0	1 - 1	1	2	3	1	0	0	2	3	11
Career		20	8	401	68 - 156	7 - 27	12 - 17	13	34	47	16	12	7	25	39	155

TRANSACTIONS: Acquired from Atlanta in exchange for forward Delisha Milton-Jones.



CAREER HIGHLIGHTS: Three-time WNBA Champion (2003, 2006, 2010) ... Four-time WNBA All-Star selection (2003, 2005, 2009, 2011)... Two-time WNBA All-Star game MVP (2009, 2011)... 2003 and 2004 All-WNBA Second Team... 2011 WNBA All-Defensive Second Team... Ranks seventh in WNBA history in career free throws (1.356), eighth in games started (409), seventh in minutes (12.849), 10th in rebounds (2.416), 7th in games played (448), 14th in scoring (4,955), 15th in assists (1,090), 18th in field goals (1,712) and 21st in blocks (244)... Averaging 11.1 points, 5.4 rebounds and 2.4 assists in 14 seasons in the WNBA... Has appeared in 53 career postseason games.

2015 SEASON: Scored 15 points on 6-of-8 shooting with a pair of steals in a win over Atlanta in the season opener (6/5)... Led New York with 4 assists, also scoring 4 points with 3 boards at Washington (6/6)... Nailed a clutch three with 40 seconds to go vs. Phoenix (6/11) which sealed a win; scored 7 points with 2 assists and 2 rebounds... Came off the bench to finish with 8 points, 3 rebounds and a 3-pointer against Indiana (6/19)... Had 8 points, 4 rebounds and a blocked shot at Tulsa (6/26)... Led New York with 8 rebounds and moved past Tully Bevilaqua for eighth in WNBA history in all-time games played (426) in a win over San Antonio (7/15)... Connected on a pair of 3-point shots to finish with 6 points and 5 rebounds in a win over Connecticut (7/16)... Netted 7 points in a win over Chicago (8/11)... Reached double figures for a second time, netting 10 points (4-6 FG) with 2 assists in a win at Connecticut (8/14)... Had a season-best 5 assists to go along with 7 points in a win over Atlanta (8/21)... Shot 4-of-5 from the field to score eight points in a win over Minnesota (8/28)... Third double-figure scoring game of the season, finishing with 11 points (4-7 FG) and six rebounds in a win at Connecticut (8/29)... Tied for the team lead by dishing out a season-high 7 assists in a win at Minnesota (9/6)... Scored 11 points (3-5 FG) and made all 5 attempts at the line at Indiana (9/13)... Scored 10 points with 5 rebounds and 4 assists in game one of the Eastern Conference Semifinals against Washington (9/18).

SEASON HIGHS PTS..... 15.....vs. Atlanta (6/9/15) FGM 6 vs. Atlanta (6/9/15) 3FGM 2.....vs. Connecticut (7/16/15) REB 8..... vs. San Antonio (7/15/15) AST...... 7.....at Minnesota (9/6/15) STL vs. Atlanta (6/9/15) BLK..... 1.... 3x, last vs. Washington (9/11/15) MIN 24......2x, last at Indiana (7/29/15) **CAREER HIGHS** PTS...... 29.....at Sacramento (6/19/04)

FGM	11	at Cleveland (7/29/03)
3FGM	5	at Los Angeles (9/13/12)
REB	15	3x, last at Connecticut (9/9/12)
AST	9	2x, last at Charlotte (9/4/04)
STL	6	vs. Houston (7/6/04)
BLK	5	at Houston (6/14/08)
MIN	45	2x, last at Phoenix (7/14/10)

PLAYOFF HIGHS

PTS	26	at Cleveland (8/29/03)
FGM	9	2x, last at Phoenix (9/5/10)
3FGM	4	at Los Angeles (8/28/10)
REB	12	vs. Los Angeles (9/16/03)
AST	9	vs. Los Angeles (9/16/03)
STL	3	4x, last at Los Angeles (8/28/10)
BLK	2	.7x, last vs. Atlanta (9/12/10)
MIN	40	3x, last vs. Los Angeles (9/16/03)

2015 GAME-BY-GAME STATISTICS PR

PRESEASON																					
Opponent	Date	MIN	FGM	FGA	FG%	3PM	3PA	3 P %	FTM	FTA	FT%	OR	DR	REB	AST	STL	BLK	T0	PF	PTS	+/-
vs. Chicago	5.22	13:31	2	3	.667	0	0	.000	0	0	.000	0	1	1	0	0	0	1	2	4	-14
ATLANTA	5.27	11:45	0	2	.000	0	0	.000	0	0	.000	0	0	0	0	0	0	1	0	0	-6
@ Minnesota	6.1	12:49	2	3	.667	1	1	1.000	0	0	.000	0	2	2	4	0	0	2	1	5	-12
REGULAR SEAS																					
ATLANTA	6.5	24:20	6	8	.750	1	2	.500	2	2	1.000	0	2	2	0	2	0	3	1	15	5
@ Washington	6.6	22:02	0	5	.000	0	1	.000	4	4	1.000	1	2	3	4	0	0	0	1	4	-4
INDIANA	6.9	19:47	2	6	.333	0	1	.000	4	6	.667	1	2	3	3	0	0	1	3	8	-2
PHOENIX	6.11	15:28	3	4	.750	1	1	1.000	0	0	.000	0	2	2	2	0	1	1	2	7	-1
WASHINGTON	6.14	14:43	1	4	.250	0	1	.000	2	2	1.000	1	1	2	2	0	0	2	1	4	+8
INDIANA	6.19	20:07	2	7	.286	1	3	.333	3	4	.750	1	2	3	0	1	0	1	1	8	-11
@ Atlanta	6.21	21:07	0	2	.000	0	1	.000	1	2	.500	0	4	4	1	1	0	3	3	1	-1
@ Tulsa	6.26	20:32	2	3	.667	0	0	.000	4	4	1.000	0	4	4	0	1	1	5	4	8	-1
LOS ANGELES	6.28	17:36	1	3	.333	0	1	.000	1	2	.500	2	0	2	2	1	0	1	1	3	2
@ Chicago	6.30	17:38	0	2	.000	0	1	.000	0	0	.000	0	2	2	2	0	0	0	3	0	10
@ Washington	7.9	14:11	0	2	.000	0	0	.000	0	0	.000	1	1	2	1	0	0	0	1	0	1
@ Atlanta	7.12	11:50	1	5	.200	0	1	.000	2	2	1.000	1	0	1	0	0	0	0	1	4	-18
SAN ANTONIO	7.15	17:50	1	4	.250	0	0	.000	0	2	.000	1	7	8	0	0	0	1	1	2	8
© Phoenix	7.16	23:19 14:00	2	4	.500 .000	2 0	3 1	.667 .000	0	0	.000 .500	2	3	5 3	1 0	0	0	2 0	1 0	6 2	13
@ Proenix @ Seattle	7.18 7.21	21:23	0	2	.000	0	1	.000	2	4	.500	1	2	3	0	0	0	1	0	2	6 -6
-	7.21	10:49	2	3	.400	0	0	.000	2	0	.007	2	1	2	0	0	0	0	2	0	-0 -10
@ Los Angeles @ Indiana	7.22	24:07	1	4	.000	0	1	.000	0	0	.000	1	3	4	2	0	0	0	1	2	-10
SEATTLE	8.2	15:18	2	4	.230	0	0	.000	0	0	.000	0	2	4	2	0	0	0	0	4	-10
@ Chicago	8.7	16:45	0	3	.000	0	2	.000	0	0	.000	0	2	2	4	0	0	1	2	0	3
CHICAGO	8.11	15:09	2	6	.333	0	0	.000	3	4	.750	0	2	2	4	0	0	1	1	7	2
@ Connecticut	8.14	17:20	4	6	.667	0	1	.000	2	3	.667	0	1	1	2	0	0	1	0	10	1
TULSA	8.15	10:12	-	1	.000	0	0	.000	1	2	.500	0	0	0	0	0	0	1	2	1	-20
@ San Antonio	8.19	8:49	1	5	.200	0	0	.000	0	0	.000	0	0	0	0	0	0	0	1	2	1
ATLANTA	8.21	18:47	3	7	.429	1	2	.500	0	0	.000	1	0	1	5	0	0	2	1	7	-3
@ Indiana	8.23	12:01	1	2	.500	0	0	.000	0	0	.000	0	1	1	0	0	0	1	0	2	-6
MINNESOTA	8.28	23:57	4	5	.800	0	0	.000	0	0	.000	1	0	1	1	1	0	3	3	8	17
@ Connecticut	8.29	26:16	4	7	.571	1	2	.500	2	2	1.000	2	4	6	1	1	0	0	2	11	4
ATLANTA	9.1	10:58	1	2	.500	0	-	.000	0	0	.000	0	1	1	3	0	0	1	2	2	-10
CHICAGO	9.3	14:42	1	4	.250	0	1	.000	0	0	.000	0	0	0	0	0	0	0	0	2	-14
@ Minnesota	9.6	17:10	1	4	.250	0	2	.000	0	0	.000	0	0	0	7	0	0	1	2	2	8
CONNECTICUT	9.9	22:07	1	2	.500	1	1	1.000	0	2	.000	0	1	1	2	0	0	2	2	3	17
WASHINGTON	9.11	15:06	1	5	.200	0	2	.000	0	0	.000	2	4	6	0	1	1	1	1	2	-22
@Indiana	9.13	16:16	3	5	.600	0	1	.000	5	5	1.000	1	2	3	0	0	0	1	3	11	-13
EASTERN CONF	ERENCE	SEMIFIN	IALS																		
WASHINGTON	9.18	38:09	2	5	.400	1	3	.333	5	8	.625	0	5	5	4	1	1	3	4	10	6
at Washington	9.20	18:13	0	0	.000	0	0	.000	3	4	.750	0	5	5	1	1	1	0	3	3	5
WASHINGTON	9.22	11:13	0	2	.000	0	1	.000	0	0	.000	0	0	0	1	0	0	1	2	0	-13
EASTERN CONF	ERENCE	FINALS																			
INDIANA	9.23	14:52	0	0	.000	0	0	.000	0	0	.000	1	1	2	1	1	1	0	0	0	4
at Indiana	9.27																				

#32 SWIN CASH FORWARD • 6-1 • 14TH SEASON • UCONN



YEAR-BY-	YEAR AVE	RAGES														
SEASON	TEAM	G	GS	MPG	FG%	3 P %	FT%	OREB	DREB	RPG	APG	SPG	BPG	T0	PF	PPG
2002	DET	32	32	33.7	.408	.206	.762	2.4	4.5	6.9	2.7	1.1	0.9	3.1	2.7	14.8
2003	DET	33	33	33.2	.453	.300	.682	2.0	3.9	5.8	3.6	1.3	0.7	3.2	2.3	16.6
2004	DET	32	32	34.5	.469	.348	.721	2.4	4.1	6.5	4.2	1.3	0.9	2.5	2.6	16.4
2005	DET	21	21	21.8	.381	.200	.656	2.0	2.2	4.2	2.0	0.5	0.2	2.2	2.1	5.7
2006	DET	34	34	29.1	.384	.077	.762	1.9	3.1	4.9	3.1	0.5	0.3	2.5	2.5	10.5
2007	DET	31	31	30.9	.410	.000	.760	1.7	4.4	6.1	2.5	0.6	0.4	2.6	2.3	11.1
2008	SEA	31	28	29.9	.389	.125	.772	1.5	3.9	5.4	1.9	0.6	1.0	2.2	2.3	11.3
2009	SEA	32	29	34.2	.392	.323	.797	1.9	4.8	6.7	2.6	0.8	0.5	2.8	3.1	12.2
2010	SEA	34	34	30.8	.435	.407	.807	1.9	4.1	6.0	2.0	0.5	0.5	2.8	3.1	13.8
2011	SEA	34	34	33.2	.396	.285	.846	1.5	5.4	6.9	2.4	0.9	0.6	2.7	2.9	13.3
2012	CHI	34	34	30.0	.367	.281	.765	1.6	4.2	5.8	2.3	1.0	0.5	2.7	2.4	10.6
2013	CHI	34	34	28.3	.415	.270	.853	1.3	4.4	5.6	2.2	0.9	0.5	1.8	3.0	9.3
2014	ATL	17	1	8.7	.233	.000	.400	0.1	0.8	0.9	0.7	0.3	0.1	0.7	1.2	1.5
2014	NYL	15	4	16.2	.354	.100	.833	0.8	2.1	2.9	1.4	0.4	0.1	1.4	1.5	4.5
2015	NYL	34	28	17.4	.376	.235	.727	0.7	1.7	2.4	1.4	0.2	0.0	1.0	1.4	4.5
Career		448	409	28.7	.408	.278	.760	1.6	3.7	5.4	2.4	0.8	0.5	2.4	2.4	11.1

YEAR-BY-Y	EAR TOT	ALS														
SEASON	TEAM	G	GS	MIN	FGM-A	3PM-A	FTM-A	OREB	DREB	REB	AST	STL	BLK	T0	PF	PTS
2002	DET	32	32	1079	144 - 353	13 - 63	173 - 227	77	145	222	86	37	31	100	85	474
2003	DET	33	33	1097	195 - 430	12 - 40	146 - 214	65	128	193	119	43	23	108	76	548
2004	DET	32	32	1105	180 - 384	8 - 23	158 - 219	78	130	208	135	44	29	81	84	526
2005	DET	21	21	458	48 - 126	2 - 10	21 - 32	42	46	88	43	12	6	47	44	119
2006	DET	34	34	991	124 - 323	1 - 13	109 - 143	63	105	168	106	20	11	88	85	358
2007	DET	31	31	959	126 - 307	0 - 3	92 - 121	54	135	189	79	19	13	81	70	344
2008	SEA	31	28	927	114 - 293	1 - 8	122 - 158	46	121	167	58	21	32	69	72	351
2009	SEA	32	29	1094	139 - 355	10 - 31	102 - 128	62	152	214	82	28	16	91	98	390
2010	SEA	34	34	1046	161 - 370	35 - 86	113 - 140	65	138	203	68	19	17	98	106	470
2011	SEA	34	34	1128	151 - 381	35 - 123	115 - 136	52	182	234	81	32	21	94	100	452
2012	CHI	34	34	1021	126 - 343	32 - 114	75 - 98	55	142	197	79	34	17	94	81	359
2013	CHI	34	34	961	118 - 284	17 - 63	64 - 75	43	148	191	74	31	20	64	101	317
2014	ATL	17	1	149	10 - 43	0 - 9	6 - 15	2	14	16	12	6	3	13	21	26
2014	NYL	15	4	243	23 - 65	1 - 10	20 - 24	12	32	44	21	6	2	22	22	67
2015	NYL	34	28	592	53 - 141	8 - 34	40 - 55	23	59	82	47	9	3	37	49	154
Career		448	409	12849	1712 - 4198	175 - 630	1356 - 1785	739	1677	2416	1090	361	244	1087	1094	4955

CAREER P	LAYOFF A	VERAG	ES													
SEASON	TEAM	G	GS	MPG	FG%	3 P %	FT%	OREB	DREB	RPG	APG	SPG	BPG	T0	PF	PPG
2003	DET	8	8	36.1	.413	.200	.808	3.0	3.4	6.4	4.4	0.5	0.6	3.50	2.62	16.3
2005	DET	2	2	25.5	.308	.000	.727	2.5	2.0	4.5	3.5	1.5	1.0	2.00	2.00	8.0
2006	DET	10	10	26.2	.363	.000	.720	1.9	4.2	6.1	3.2	0.3	0.3	2.20	2.20	7.6
2007	DET	11	11	25.2	.451	.000	.565	1.5	2.4	3.8	1.6	0.4	0.2	1.64	2.09	8.6
2008	SEA	3	0	14.7	.333	.000	.000	1.0	2.7	3.7	0.7	0.3	0.7	1.00	1.00	2.7
2009	SEA	3	3	38.7	.487	.400	.840	2.0	3.3	5.3	1.7	2.3	1.0	2.00	3.33	21.0
2010	SEA	7	7	31.4	.506	.500	.786	1.3	3.6	4.9	3.0	1.3	0.7	3.14	3.00	16.1
2011	SEA	3	3	32.0	.333	.286	.750	2.7	6.0	8.7	2.0	1.0	0.7	1.33	2.33	7.0
2013	CHI	2	2	28.0	.333	.000	.875	0.0	1.5	1.5	1.0	1.5	0.5	1.00	2.50	5.5
2015	NYL	3	3	22.7	.286	.250	.667	0.0	3.3	3.3	2.0	0.7	0.7	1.3	3.0	4.3
Career		53	50	28.2	.422	.324	.755	1.7	3.3	5.0	2.5	0.8	0.5	2.1	2.4	10.3

CAREER P	LAYOFF T	OTALS														
SEASON	TEAM	G	GS	MIN	FGM-A	3PM-A	FTM-A	OREB	DREB	REB	AST	STL	BLK	T 0	PF	PTS
2003	DET	8	8	289	43-104	2-10	42-52	24	27	51	35	4	5	28	21	130
2005	DET	2	2	51	4-13	0-1	8-11	5	4	9	7	3	2	4	4	16
2006	DET	10	10	270	29-80	0-3	18-25	19	42	61	32	3	3	22	22	76
2007	DET	11	11	277	41-91	0-3	13-23	16	26	42	18	5	2	18	23	95
2008	SEA	3	0	44	4-12	0-1	0-0	3	8	11	2	1	2	3	3	8
2009	SEA	3	3	116	19-39	4-10	21-25	6	10	16	5	7	3	6	10	63
2010	SEA	7	7	220	39-77	13-26	22-28	9	25	34	21	9	5	22	21	113
2011	SEA	3	3	96	8-24	2-7	3-4	8	18	26	6	3	2	4	7	21
2013	CHI	2	2	56	2-6	0-3	7-8	0	3	3	2	3	1	2	5	11
2015	NYL	3	3	68	2 - 7	1-4	8 - 12	0	10	10	6	2	2	4	9	13
Career		53	50	1496	191 - 453	22 - 68	142 - 188	91	174	265	135	41	28	113	125	546



TRANSACTIONS: Acquired from Connecticut in exchange for Kelsey Bone, 2014 first round pick Alyssa Thomas and a 2015 first round draft pick. Connecticut sent its 2015 third round pick to New York.

CAREER HIGHLIGHTS: Ranks 46th in WNBA history with 3,413-career points... WNBA Most Valuable Player in 2012 ... Four-time WNBA All-Star (2011, 2013, 2014, 2015) ... Won a gold medal with Team USA at the 2012 Summer Olympic Games in London... Five-time WNBA Eastern Conference Player of the Month... Named the Eastern Conference Player of the Week 14 times in her career... Has 109 double-double performances in 198 career games, which ranks second in league history behind Lisa Leslie's 157 ... Her 10.2 rebounds per game is the best rate in WNBA history and her 17.2 ppg scoring average ranks 10th all-time... Led league in rebounding three-straight seasons (2010-12) ... Holds the top-two single-season rebounding totals in WNBA history (398 in 2010 and 374 in 2011) ... Became the fastest player in WNBA history to record 400, 500, 600 and 700 career rebounds ... First player in WNBA history to record three games with 20-points and 20-rebounds ... Set WNBA record 23 double-doubles in a season in 2011 ... Topped 3,000 points on July 9, 2015, tying for the 10th-fastest in WNBA history to reach the threshold, doing so in 175-career games layed... Established rookie records for most rebounds in a game with 23 and double-doubles in a season with 22 ... Unanimous choice for WNBA Rookie of the Year in 2010 ... Selected by the Connecticut Sun in the first round (First overall) of the 2010 WNBA Draft.

2015 SEASON: Voted a starter for the 2015 WNBA All-Star Game (4th All-Star apperance and second time voted a starter)... Named the Eastern Conference Player of the Month for July... Named the Eastern Conference Player of the Week on July 20 and again on August 3... Opened her 2nd season with the Liberty by posting a double-double with 17 points and 12 rebounds in a win over Atlanta (6/5)... Shot 8-for-12 from the field to turn in a 21-point performance in a win over Indiana (6/9)... In a win over Phoenix, had second double-double of season with 19 points, 11 rebounds (6/11)... Recorded 100th-career double-double with 13 points and 12 rebounds in a win a Atlanta (6/21)... Erupted for 26 points (10-19 FG) to go along with 11 rebounds and 5 assists to lead New York to a road win at Chicago (6/30)... Eclipsed 3,000-career points in a win at Washington, scoring 21 with 10 rebounds; tied for the 10th-fastest player in WNBA history to reach the 3,000-point plateau, doing so in 175-career games (7/9)... Best shooting day of the season, going 10-of-15 to finish with 22 points at Atlanta (7/12)... Led all scorers with 22 points (7-13 FG) and 12 rebounds for her sixth double-double of the season in a win over Connecticut (7/16)... Led New York with 18 points and a season-high 14 rebounds, scoring 6 points with 6 rebounds in the 4th quarter of a comeback win at Phoenix (7/18)... Erupted for 30 points (14-24 FG), scoring 12 points in the 4th quarter, her 3rd 30-point game as a member of the Liberty, to lead New York to an 81-77 comeback win at Seattle (7/21)... Torched Seattle for 29 points (11-18 FG) to go along with a team-high 8 rebounds and 2 blocks in a Liberty win (8/2)... Posted a double-double with 18 points and a game-high 12 rebounds in a win at Chicago (8/7)... Season-high 31 points (14-21 FG), second 30-point game of the season, while matching a career-best with 14 field goals, also hauling in 8 rebounds in a win at Connecticut (8/14)... Led the Liberty to a win over Atlanta scoring a game-high 25 points (10-17 FG) with 7 rebounds in 36 minutes of action (8/21)... Posted 18 points with 11 rebounds and 3 assists, snapping a six-game drought without a double-double, in a victory over Minnesota (8/28)... Played a season-high 42 minutes, scoring 17 points with 5 rebounds and 2 blocks in an overtime win over Atlanta (9/1)... Turned in one of the most impressive performances of the season with 18 points, a season-high 14 rebounds, her second-career 3-pointer, and 3 blocked shots in a win at Minnesota (9/6)... Reigned in her 2.000th-career rebound, the 18th player in WNBA history to do so, in posting a double-double of 16 points and 13 rebounds in a win over Connecticut (9/9)... Scored 22 points with a team-high 5 assists and 8 rebounds while playing a career-playoff high 45 minutes in game one of the Eastern Conference Semifinals against Washington (9/18)... Posted second-straight 22-point game, shooting 10-of-21 to lead all scorers in a win at Washington in the Eastern Conference Semifinals (9/20)... Third-straight game with 22 points, also pulling down 12 rebounds to post a double-double with 4 assists while playing all 40 minutes in a close out win over Washington in the Eastern Conference Semifinals (9/22)... Dominated in a win over Indiana in game one of the Eastern Conference Finals, posting a career-high 9 assists with 18 points and 7 rebounds (9/23).

2015 GAME-BY-GAME STATISTICS

vs. Chicago ATLANTA @ Minnesota REGULAR SEASC ATLANTA @ Washington INDIANA PHOENIX WASHINGTON INDIANA @ Atlanta	6.5 6.6 6.9 6.11 6.14 6.19 6.21	18:13 26:27 30:22 31:44 30:09 30:29 25:36	DNP 6 8 6 8 8 8 9	- Coac 10 10 13 19 12	h's Decisio .600 .800 .462 .421	on 0 0	0 0	.000 .000	0 3	0 3	.000 1.000	0 0	1	1	1	0	1 2	2	4	12 19	-
 Minnesota REGULAR SEASC ATLANTA Washington INDIANA PHOENIX WASHINGTON INDIANA Atlanta 	6.1 DN 6.5 6.6 6.9 6.11 6.14 6.19 6.21	26:27 30:22 31:44 30:09 30:29 25:36	8 6 8 8	10 13 19	.800	0	0			-					-						-
REGULAR SEASC ATLANTA @ Washington INDIANA PHOENIX WASHINGTON INDIANA @ Atlanta	0N 6.5 6.6 6.9 6.11 6.14 6.19 6.21	30:22 31:44 30:09 30:29 25:36	6 8 8	13 19	.462			.000	3	3	1 000	0			0	2	2	3	2	19	
ATLANTA @ Washington INDIANA PHOENIX WASHINGTON INDIANA @ Atlanta	6.5 6.6 6.9 6.11 6.14 6.19 6.21	31:44 30:09 30:29 25:36	8 8	19		0					1.000	0	5	5	0	3	2	5			
@ Washington INDIANA PHOENIX WASHINGTON INDIANA @ Atlanta	6.6 6.9 6.11 6.14 6.19 6.21	31:44 30:09 30:29 25:36	8 8	19		0															
INDIANA PHOENIX WASHINGTON INDIANA @ Atlanta	6.9 6.11 6.14 6.19 6.21	30:09 30:29 25:36	8		421		1	.000	5	8	.625	0	12	12	3	1	0	3	1	17	
PHOENIX WASHINGTON INDIANA @ Atlanta	6.11 6.14 6.19 6.21	30:29 25:36		12	.421	0	0	.000	2	2	1.000	1	7	8	3	0	0	2	1	18	
WASHINGTON INDIANA @ Atlanta	6.14 6.19 6.21	25:36	9	12	.667	0	0	.000	5	7	.714	0	4	4	4	3	1	3	1	21	
INDIANA @ Atlanta	6.19 6.21		,	19	.474	0	0	.000	0	0	.000	6	5	11	2	0	2	3	0	19	
@ Atlanta	6.21		3	17	.176	0	0	.000	0	0	.000	3	5	7	3	0	1	2	2	6	
-		28:17	3	13	.231	0	1	.000	0	1	.000	2	6	8	5	0	0	1	2	6	
- 7 1		31:58	5	20	.250	0	0	.000	3	4	.750	2	10	12	2	2	1	3	0	13	
@ Tulsa	6.26	30:28	4	14	.286	0	0	.000	1	2	.500	1	7	8	1	1	1	4	1	9	
LOS ANGELES	6.28	33:57	7	17	.412	0	0	.000	2	3	.667	0	9	9	5	0	0	2	3	16	
@ Chicago	6.30	34:25	10	19	.526	0	0	.000	6	7	.857	3	8	11	5	0	1	2	1	26	
@ Washington	7.9	36:34	8	20	.400	0	0	.000	5	6	.833	1	9	10	1	1	0	4	3	21	
@ Atlanta	7.12	34:57	10	15	.667	0	0	.000	2	3	.667	2	5	7	1	0	0	5	0	22	
SAN ANTONIO	7.15	25:29	6	12	.500	0	0	.000	2	3	.667	2	4	6	1	1	2	3	2	14	
CONNECTICUT	7.16	31:42	7	13	.538	0	0	.000	8	12	.667	2	10	12	1	0	1	3	2	22	
@ Phoenix	7.18	33:49	7	20	.350	0	0	.000	4	5	.800	6	8	14	2	2	0	2	0	18	
@ Seattle	7.21	33:37	14	24	.583	0	0	.000	2	3	.667	2	3	5	2	2	0	0	2	30	
@ Los Angeles	7.22	28:54	4	11	.364	0	0	.000	6	8	.750	5	9	14	1	0	0	1	3	14	
@ Indiana	7.29	35:18	6	12	.500	0	0	.000	6	8	.750	2	6	8	2	0	2	3	4	18	
SEATTLE	8.2	32:23	11	18	.611	0	0	.000	7	8	.875	3	5	8	3	0	2	3	4	29	
@ Chicago	8.7	28:40	7	18	.389	0	0	.000	4	6	.667	1	11	12	1	1	1	2	2	18	
CHICAGO	8.11	26:01	2	10	.200	0	0	.000	0	0	.000	1	7	8	4	1	0	3	1	4	
@ Connecticut	8.14	31:59	14	21	.667	0	0	.000	3	3	1.000	3	5	8	3	1	0	0	1	31	
TULSA	8.15	27:34	5	10	.500	0	0	.000	3	4	.750	0	8	8	1	0	0	1	1	13	
@ San Antonio	8.19	23:24	9	12	.750	0	0	.000	0	0	.000	1	4	5	4	0	0	2	2	18	
ATLANTA	8.21	36:03	10	17	.588	0	0	.000	5	6	.833	2	5	7	1	1	0	3	1	25	
@ Indiana	8.23	31:27	9	16	.563	0	0	.000	0	0	.000	0	4	4	1	1	1	3	4	18	
MINNESOTA	8.28	37:02	9	20	.450	0	1	.000	0	0	.000	3	8	11	3	2	0	2	1	18	
@ Connecticut	8.29	31:00	7	9	.778	0	0	.000	1	2	.500	0	4	4	5	1	0	4	2	15	
ATLANTA	9.1	42:07	6	16	.375	0	0	.000	5	8	.625	2	3	5	2	1	2	4	3	17	
CHICAGO	9.3	32:12	8	24	.333	0	0	.000	1	1	1.000	4	4	8	3	0	0	2	1	17	
@ Minnesota	9.6	36:12	8	19	.421	1	1	1.000	1	3	.333	5	9	14	0	2	3	2	1	18	
CONNECTICUT	9.9	35:43	7	15	.467	0	1	.000	2	3	.667	3	10	13	2	0	0	3	2	16	
WASHINGTON	9.11	13:57	1	6	.167	0	0	.000	0	0	.000	2	0	2	2	0	0	1	2	2	
@ Indiana	9.13	19:16	5	10	0.500	0	0	.000	1	2	.500	3	2	5	4	0	2	1	0	11	
EASTERN CONFE	ERENCE	SEMIFIN	ALS																		
WASHINGTON	9.18	45:19	10	27	.370	0	0	.000	2	3	.667	1	7	8	5	0	1	2	4	22	
at Washington	9.20	29:18	10	21	.476	1	1	1.000	1	2	.500	0	5	5	2	1	0	1	2	22	
WASHINGTON	9.20	39:56	9	21	.409	0	0	.000	4	4	1.000	3	9	12	4	0	0	2	2	22	
EACTEDN CONFL																					
EASTERN CONFE Indiana	9.23	36:26	8	15	.533	0	0	.000	2	2	1.000	2	5	7	9	0	2	0	2	18	
at Indiana	9.23	30.20	0	15	.222	U	0	.000	2	2	1.000	2	3	/	9	U	2	0	2	10	

 SEASON HIGHS

 PTS
 31
 at Connecticut (8/14/15)

 FGM
 14
 2x, last at Connecticut (8/14/15)

 3FGM
 1
 at Minnesota (9/6/15)

 REB
 14
 3x, last at Minnesota (9/6/15)

 AST
 5
 4x, last at Connecticut (8/29/15)

 STL
 3
 vs. Indiana (6/9/15)

 BLK
 3
 at Minnesota (9/6/15)

 MIN
 42
 vs. Atlanta (9/1/15)

CAREER HIGHS

PTS	32	vs. Minnesota (7/6/14)
FGM	14	. 3x, last at Connecticut (8/14/15)
3FGM	1	2x, last at Minnesota (9/6/15)
REB	23	2x, last vs. Los Angeles (6/28/11)
AST	7	vs. Indiana (9/2/11)
STL	4	vs. Atlanta (7/17/10)
BLK	8	vs. Washington (8/8/10)
MIN	46	at Chicago (6/23/11)

PLAYOFF HIGHS

PTS	25	at New York (9/29/12)
FGM	10	3x, last vs. Washington (9/20/15)
3FGM	1	2x, last at Washington (9/20/15)
REB	17	at Atlanta (9/18/11)
AST	9	vs. Indiana (9/23/15)
STL	2	2x, last vs. Indiana (10/5/12)
BLK	4	2x, last vs. Indiana (10/5/12)
MIN	45	vs. Washington (9/18/15)



SEASON	TEAM	G	GS	MPG	FG%	3P%	T% OR	B DREE	6 RP	G A	PG S	SPG	BPG	T0	PF	PPG
2010	CON	34	34	31.0	.487	.000	763 3.8	7.9	11.	.7 1.	5 ().7	1.6	2.0	2.1	15.5
2011	CON	34	34	33.4	.468	.000 .	687 3.7	7.3	11.	.0 1.	9 ().7	1.7	2.2	2.6	17.6
2012	CON	33	33	33.2	.499	.200 .	802 3.7	6.7	10.	.5 1.	7 ().5	1.4	2.2	1.9	18.0
2013	CON	29	29	32.8	.400	.000	752 3.4	6.7	10.	.1 1.	4 ().9	0.9	2.2	2.0	18.0
2014	NYL	34	34	32.9	.462	.000 .	752 2.6	6.8	9.4	2.	2 1	.2	0.8	2.2	1.7	17.4
2015	NYL	34	34	31.0	.458	.200 .	715 2.1	6.4	8.5	2.	4 ().7	0.6	2.4	1.6	17.1
		198	198	32.4	.461	.118	744 3.2	7.0	10	.2 1	9 ().8	1.2	2.2	2.0	17.2
Career YEAR-BY-\	/EAR TOT/		170	52.4			,									
			170	52.4			,,,,,,,,,,,,,,,,,,,,,,,,,,,,,,,,,,,,,,,	,		- 1			1.15			
YEAR-BY-1		ALS														
YEAR-BY-\ SEASON	TEAM	ALS G	GS	MIN	FGM-A	3PM-A	FTM-A	OREB	DREB	REB	AST	STL	BLK	то	PF	PTS
YEAR-BY- 1 <u>SEASON</u> 2010	TEAM CON	ALS G 34	GS 34	MIN 1054	FGM-A 206 - 423	3PM-A 0-1	FTM-A 116 - 152	OREB 129	DREB 269	REB 398	AST 51	STL 25	BLK 57	T0 71	PF 72	PTS 528
YEAR-BY-Y <u>SEASON</u> 2010 2011	TEAM CON CON	ALS G 34 34	GS 34 34	MIN 1054 1136	FGM-A 206 - 423 254 - 543	3PM-A 0 - 1 0 - 3	FTM-A 116 - 152 92 - 134	OREB 129 126	DREB 269 248	REB 398 374	AST 51 63	STL 25 26	BLK 57 60	T0 71 75	PF 72 89	PTS 528 600
YEAR-BY- 1 <u>SEASON</u> 2010	TEAM CON	ALS G 34	GS 34	MIN 1054	FGM-A 206 - 423	3PM-A 0-1	FTM-A 116 - 152	OREB 129	DREB 269	REB 398	AST 51	STL 25	BLK 57	T0 71	PF 72	PTS 528
YEAR-BY- <u>SEASON</u> 2010 2011 2012	TEAM CON CON	ALS G 34 34	GS 34 34	MIN 1054 1136	FGM-A 206 - 423 254 - 543	3PM-A 0-1 0-3 1-5	FTM-A 116 - 152 92 - 134	OREB 129 126	DREB 269 248	REB 398 374	AST 51 63	STL 25 26	BLK 57 60	T0 71 75	PF 72 89	PTS 528 600
YEAR-BY-Y <u>SEASON</u> 2010 2011	TEAM CON CON CON	ALS G 34 34 33	GS 34 34 33	MIN 1054 1136 1096	FGM-A 206 - 423 254 - 543 250 - 501	3PM-A 0-1 0-3 1-5	FTM-A 116 - 152 92 - 134 93 - 116	OREB 129 126 123 98	DREB 269 248 222	REB 398 374 345	AST 51 63 57	STL 25 26 17	BLK 57 60 47	T0 71 75 74	PF 72 89 64	PTS 528 600 594 521
YEAR-BY- SEASON 2010 2011 2012 2013	TEAM CON CON CON CON	ALS G 34 34 33 29	GS 34 34 33 29	MIN 1054 1136 1096 951	FGM-A 206 - 423 254 - 543 250 - 501 218 - 545	3PM-A 0-1 0-3 1-5 0-3	FTM-A 116 - 152 92 - 134 93 - 116 85 - 113	OREB 129 126 123 98	DREB 269 248 222 195	REB 398 374 345 293	AST 51 63 57 42	STL 25 26 17 27	BLK 57 60 47 28	T0 71 75 74 64	PF 72 89 64 57	PTS 528 600 594

CAREER P	CAREER PLAYOFF AVERAGES															
SEASON	TEAM	G	GS	MPG	FG%	3P%	FT%	OREB	DREB	RPG	APG	SPG	BPG	T0	PF	PPG
2011	CON	2	2	36.0	.313	.000	.625	3.5	8.5	12.0	2.0	1.0	2.5	2.00	2.00	12.5
2012	CON	5	5	36.0	.469	.500	.696	4.2	5.8	10.0	1.0	0.8	2.6	1.80	3.60	18.6
2015	NYL	3	3	38.3	.414	1.000	.778	1.3	7.0	8.3	3.7	0.3	0.3	1.7	2.7	22.0
Career		11	11	36.7	.429	.667	.714	3.1	6.5	9.6	2.6	0.6	1.9	1.6	2.9	18.4

CAREER P	LAYOFF 1	OTALS														
SEASON	TEAM	G	GS	MIN	FGM-A	3PM-A	FTM-A	OREB	DREB	REB	AST	STL	BLK	T0	PF	PTS
2011	CON	2	2	72	10-32	0-0	5-8	7	17	24	4	2	5	4	4	25
2012	CON	5	5	180	38-81	1-2	16-23	21	29	50	5	4	13	9	18	93
2015	NYL	3	3	115	29 - 70	1-1	7 - 9	4	21	25	11	1	1	5	8	66
Career		11	11	403	85 - 198	2 - 3	30 - 42	34	72	106	29	7	21	18	32	202

TRANSACTIONS: Acquired via trade from Chicago for guard Cappie Pondexter in 2015.

#10 EPIPHANNY PRINCE GUARD • 6-9 • 6TH SEASON • RUTGERS

CAREER HIGHLIGHTS: In 2011, led the WNBA in steals (79) and steals per game (2.3) ... Averaged 14.1 ppg, 3.1 apg, 2.6 rpg, and 1.9 spg last season ... Chicago's all-time leader in 3-point field goals with 226, making at least 50 3-pointers in three of her five pro seasons... Has 2,486 points over her six-year career... Averaged double figures in scoring for five-straight seasons with a career-high of 18.1 ppg in 2012... Named to the All-Star team for the first time in 2011... Played for Dynamo Kursk in Russia during 2012-2015 offseasons ... Drafted by the Chicago Sky with the fourth overall pick in the 2010 WNBA Draft on April 8, 2010... From Fort Greene, Brooklyn.

2015 SEASON: Named the Eastern Conference Player of the Month for August for the first time in her career on Sept. 3... Missed the first 10 games of the season to compete in the Eurobasket Women 2015 Tournament... Named the Eastern Conference Player of the Week for the third time in her career and the 1st as a member of the Liberty on Aug. 17, after averaging 18.0 ppg, 4.3 apg and 3.3 spg in three games the previous week... Made her New York Liberty debut in a win at Washington, coming off the bench to score 12 points with a pair of assists in 31 minutes of action (7/9)... First start in a Liberty uniform, scoring 14 points, all in the second half, with a team-high 4 assists and 3 steals at Atlanta (7/12)... Made her Madison Square Garden debut as a member of the Liberty and scored 13 points with 4 assists in a win over San Antonio (7/15)... Finished with 10 points and nailed a 3-pointer in a win over Connecticut (7/16)... Came through in the clutch, scoring 4 points in the final 30 seconds, including the game-winning free throws with 1.7 remaining, to finish with a season-best 17 points in a comeback win at Phoenix (7/18)... Pulled down 7 rebounds and scored 13 points in a win at Los Angeles (7/22)... Filled up the stat sheet with 17 points (7-13 FG), 4 assists and 3 steals at Indiana (7/29)... Dished out a team-best 5 assists to go along with 11 points in a win over Seattle (8/2)... Torched Chicago for 30 points (11-14 FG) while knocking down 4-of-5 3-pointers, the most points for a player in their first game against a former team in WNBA history (8/7)... Second-straight game with over 20 points, finishing with 22 on 9-of-13 shooting to go along with 2 assists and a team-high 3 steals in a win over Chicago (8/11)... Third-straight 20-point game, finishing with 23 (9-17 FG) while filling out the stat sheet with a season-high 6 assists, 7 rebounds and 6 steals, which matched a career-high, in a win at Connecticut (8/14)... Matched a season-high of 6 assists, also scoring 10 points in a win at San Antonio (8/19)... Filled up the stat sheet again, scoring 18 points with 3 assists, 5 rebounds and 2 steals in a win over Atlanta (8/21)... Scored 15 points with 4 assists and 4 steals against Indiana (8/23)... Led New York with 22 points (10-16 FG) for her fourth 20-point game of the season in a win over Minnesota (8/28)... Led New York with 18 points with 4 assists and 4 steals in a win at Connecticut (8/29)... Tied for the team lead with 18 points (8-14 FG) while matching her season-best of 6 assists in a season-high 36 minutes of action in a win at Minnesota (9/6)... Impressive stat line of a game-high 25 points with 7 rebounds, 5 assists and 4 steals in a win over Connecticut (9/9)... Set a New York Liberty playoff record with 26 points, nailing 3 3-pointers with 4 assists in 44 minutes of action in game one of the Eastern Conference Semifinals against Washington (9/18)... Hit a career-playoff best 4 3-pointers to finish with 17 points in a win over Indiana in game one of the Eastern Conference Finals (9/23).

Opponent	Date	MIN	FGM	FGA	FG%	3PM	3PA	3P%	FTM	FTA	FT%	OR	DR	REB	AST	STL	BLK	TO	PF	PTS	+/-
vs. Chicago	5.22		DNP																		
ATLANTA	5.27		DNP																		
@ Minnesota	6.1		DNP																		
REGULAR SEAS	ON																				
ATLANTA	6.5		DNP																		
@ Washington	6.6		DNP																		
NDIANA	6.9		DNP																		
PHOENIX	6.11		DNP																		
WASHINGTON	6.14		DNP																		
INDIANA	6.19		DNP																		
@ Atlanta	6.21		DNP																		
@ Tulsa	6.26		DNP																		
LOS ANGELES	6.28		DNP																		
@ Chicago	6.30		DNP																		
@Washington	7.9	30:48	5	12	.417	0	1	.000	2	3	.667	1	2	3	2	1	1	4	3	12	3
@ Atlanta	7.12	29:35	4	12	.333	1	4	.250	5	6	.833	2	1	3	4	3	0	1	4	14	-2
SAN ANTONIO	7.15	26:12	5	9	.556	1	3	.333	2	3	.667	1	1	2	4	0	0	1	1	13	1(
CONNECTICUT	7.16	28:29	4	14	.286	1	5	.200	1	1	1.000	1	2	3	1	2	0	2	1	10	9
@ Phoenix	7.18	25:24	5	14	.357	2	4	.500	5	5	1.000	1	2	3	4	1	0	2	0	17	9
@ Seattle	7.21	22:23	4	10	.400	1	4	.250	1	1	1.000	0	0	0	4	2	0	3	2	10	-3
@ Los Angeles	7.22	26:19	3	13	.231	0	1	.000	7	7	1.000	2	5	7	0	2	0	4	1	13	-1
@ Indiana	7.29	31:24	7	13	.538	1	5	.200	2	3	.667	0	3	3	4	3	1	4	3	17	1
SEATTLE	8.2	29:09	5	9	.556	1	2	.500	0	0	.000	0	3	3	5	2	1	1	0	11	22
@ Chicago	8.7	30:47	11	14	.786	4	5	.800	4	5	.800	0	1	1	5	1	0	3	1	30	11
CHICAGO	8.11	27:17	9	13	.692	0	1	.000	4	4	1.000	0	1	1	2	3	0	1	1	22	16
@ Connecticut	8.14	33:06	9	17	.529	1	1	1.000	4	5	.800	3	4	7	6	6	0	0	1	23	16
TULSA	8.15	26:29	2	11	.182	1	5	.200	4	4	1.000	1	1	2	5	1	0	1	1	9	-14
@ San Antonio	8.19	22:46	4	9	.444	0	2	.000	2	2	1.000	0	3	3	6	3	0	0	0	10	6
ATLANTA	8.21	31:06	6	13	.462	3	5	.600	3	3	1.000	2	3	5	3	2	1	4	1	18	14
@ Indiana	8.23	33:39	5	14	.357	0	3	.000	5	5	1.000	0	2	2	4	4	0	2	1	15	-3
MINNESOTA	8.28	29:52	10	16	.625	1	4	.250	1	1	1.000	1	3	4	2	0	1	1	3	22	19
@ Connecticut	8.29	31:20	7	13	.538	0	2	.000	4	4	1.000	0	1	1	4	4	0	1	0	18	8
ATLANTA	9.1	34:24	4	12	.333	1	2	.500	2	3	.667	0	3	3	2	1	0	0	2	11	1
CHICAGO	9.3	30:08	5	7	.714	0	0	.000	0	0	.000	0	3	3	2	1	0	0	2	10	-2
@ Minnesota	9.6	36:12	8	14	.571	1	2	.500	1	1	1.000	2	1	3	6	1	0	1	2	18	3
CONNECTICUT	9.9	35:35	10	15	.667	3	4	.750	2	2	1.000	2	5	7	5	4	0	1	1	25	16
WASHINGTON	9.11	15:14	3	9	.333	2	4	.500	1	1	1.000	0	0	0	0	0	0	0	1	9	-1
@ Indiana	9.13	15:02	3	10	.300	0	0	.000	0	0	.000	1	1	2	1	2	0	0	3	6	7
EASTERN CONF	ERENCE		ALS																		
WASHINGTON	9.18	44:09	11	16	.688	3	5	.600	1	2	.500	1	4	5	4	1	1	2	4	26	-1
at Washington	9.20	24:37	3	13	.231	1	4	.250	4	4	1.000	1	1	2	3	1	0	0	0	11	12
WASHINGTON	9.22	30:52	2	12	.167	1	3	.333	2	2	1.000	0	1	1	3	1	0	2	1	7	-6
EASTERN CONF																					
INDIANA	9.23	29:11	6	12	.500	4	6	.667	1	1	1.000	1	2	3	2	2	0	2	1	17	12

SEASON HIGHS

PTS	30	at Chicago (8/7/15)
FGM	11	at Chicago (8/7/15)
3FGM	4	at Chicago (8/7/15)
REB	73x, I	ast vs. Connecticut (9/9/15)
AST	63	x, last at Minnesota (9/6/15)
STL	6	at Connecticut (8/14/15)
BLK	15x, I	ast vs. Minnesota (8/28/15)
MIN	36	at Minnesota (9/6/15)

CAREER HIGHS

PTS	33	at Atlanta (6/2/12)
FGM	12	2x, last at Atlanta (6/2/12)
3FGM	6	2x, last at Phoenix (5/27/13)
REB	9	at Alanta (6/2/12)
AST	9	vs. Los Angeles (9/2/12)
STL	6	.2x, last at Connecticut (8/14/15)
BLK	2	3x, last at Indiana (8/16/14)
MIN	41	vs. Minnesota (8/11/13)

PLAYOFF HIGHS

PTS	26	vs. Washington (9/18/15)
FGM	11	vs. Washington (9/18/15)
3FGM	4	vs. Indiana (9/23/15)
REB	8	at Atlanta (8/22/14)
AST	7	at Atlanta (8/22/14)
STL	3	3x, last at Phoenix (9/9/14)
BLK	3	at Indiana (8/30/14)
MIN	44	vs. Washington (9/18/15)
		5 ()

#10 EPIPHANNY PRINCE GUARD • 6-9 • 6TH SEASON • RUTGERS



SEASON	TEAM	G	GS	MPG	FG% 3	<u>8P% FT</u>	% OREB	DREB	RPO	G AF	G S	SPG	BPG	T0	PF	PP(
2010	CHI	34	2	19.6	.427 .	338 .78	4 0.4	1.6	2.0	2.	7 .	1.6	0.1	1.7	2.0	9.8
2011	CHI	34	27	29.4	.375 .	.80 .80	4 0.7	1.4	2.1	3.	0 2	2.3	0.3	1.6	2.2	13.0
2012	CHI	26	25	30.0	.442	407 .89	9 0.9	2.6	3.5	3.	1 [·]	.8	0.2	2.0	2.2	18.
2013	CHI	31	31	30.0	.376 .	396 .90	0 0.6	2.1	2.7	3.	0 .	1.6	0.3	1.3	1.5	15.
2014	CHI	26	24	32.3	.383 .	327 .87	6 0.6	2.3	3.0	3.	8	1.8	0.4	1.7	2.4	15.
2015	NYL	24	23	28.6	.467 .	356 .90	0 0.8	2.1	2.9	3.4	4	.9	0.2	1.5	1.3	15.
Career		175	132	28.0	.408 .	373 .86	i0 0.7	2.0	2.6	3.	1 '	1.9	0.3	1.7	1.9	14.
YEAR-BY- SEASON	TEAM	ALS G	GS	MIN	FGM-A	3PM-A	FTM-A	OREB	DREB	REB	AST	STL	BLK	TO	PF	DT
YEAR-BY-			~		TCH A	2014 4	FT14 A		DDED	DED	ACT	CTI	DLV	70	DE	PTS
2010	CHI	34	2	665	117 - 274	24 - 71	76 - 97	14	54	68	92	55	5	60	67	334
2011	CHI	34	27	1001	162 - 432	50 - 134	90 - 112	23	48	71	102	79	13	57	76	464
2012	CHI	26	25	780	157 - 355	59 - 145	98 - 109	24	67	91	80	47	7	52	58	471
2013	CHI	31	31	930	148 - 394	61 - 154	108 - 120	18	66	84	93	51	12	43	45	465
2014	CHI	26	24	840	123 - 321	32 - 98	113 - 129	16	61	77	100	49	11	45	62	391
2015	NYL	24	23	686	136 - 291	26 - 73	63 - 70	19	51	70	82	47	5	38	32	361
Career		175	132	4901	843 - 2067	252 - 675	548 - 637	114	347	461	549	328	53	295	340	248

CARLEEN																
SEASON	TEAM	G	GS	MPG	FG%	3P%	FT%	OREB	DREB	RPG	APG	SPG	BPG	TO	PF	PPG
2013	CHI	2	2	33.5	.333	.286	1.000	0.0	1.5	1.5	0.5	1.5	0.0	0.00	3.00	14.5
2014	CHI	9	9	29.1	.296	.273	.800	1.0	2.4	3.4	2.1	1.6	0.8	1.44	2.67	9.2
2015	NYL	3	3	33.3	.390	.417	.875	0.7	2.0	2.7	3.3	1.0	0.3	1.3	1.7	14.7
Career		15	15	30.5	.337	.345	.875	0.8	2.2	3.0	2.1	1.5	0.5	1.3	2.4	11.5

CAREER P	LAYOFF 1	OTALS	5													
SEASON	TEAM	G	GS	MIN	FGM-A	3PM-A	FTM-A	OREB	DREB	REB	AST	STL	BLK	T0	PF	PTS
2013	CHI	2	2	67	8-24	2-7	11-11	0	3	3	1	3	0	0	6	29
2014	CHI	9	9	262	29-98	9-33	16-20	9	22	31	19	14	7	13	24	83
2015	NYL	3	3	100	16 - 41	5 - 12	7 - 8	2	6	8	10	3	1	4	5	44
Career		15	15	458	59 - 175	20 - 58	35 - 40	12	33	45	32	22	8	19	36	173

TRANSACTIONS: Acquired via trade from Minnesota in exchange for the right to swap third round picks in 2015.



CAREER HIGHLIGHTS: During first season with New York in 2014, played in all 34 games, averaging 6.0 points and 2.1 rebounds per game... Registered a career-high 23 points in a win over Los Angeles (6/28/15)... As a rookie in Minnesota, appeared in 28 games, averaging 1.9 points and 1.4 rebounds per game... Georgetown University's all-time scoring leader (2,518) leading the Hoyas to three-straight NCAA berths and a trip to the Sweet 16.

2015 SEASON: Played 14 minutes, hitting a three, in the season opening win over Atlanta (6/5)... Finished with 6 points in 21:26 at Washington (6/6)... Notched a team-high 4 steals in win over Phoenix (6/11)... Had 10 points, 5 assists and 7 rebounds vs. Washington (6/14)... Posted double figures for a second-straight game, finishing with 11 points and 3 assists against Indiana (6/19)... Made first-career start at Atlanta, and scored a season-high 17 points with a pair of 3-pointers in a NY win (6/21)... Led New York in scoring for the first time in 2015, finishing as the only player in double figures with 12 points, knocking down 2 3-pointers for the second-straight game at Tulsa (6/26)... Scored a career-high 23 points, shooting 7-of-14 from the field and 3-of-6 from 3-point range to lead New York to a win over Los Angeles (6/28)... Knocked down 3 3-pointers for a 2nd-straight game and stretched double-digit scoring streak to 6-straight games with 11 points in a win at Chicago (6/30)... Netted 15 points, hit a pair of critical free throws in overtime, and buried 2 more 3-pointers in a win at Washington (7/9)... Scored 13 points, all in the second half, while dishing out a team-high 5 assists in a win over San Antonio (7/15)... Scored 8 of her 10 points in the 2nd quarter, draining a pair of 3-pointers in a comeback win at Phoenix (7/18)... Hit a pair of 3-pointers and finished with 9 points in a win over Chicago (8/7)... Matched her career-high of 23 points, hitting a career-high 5 3-pointers with 4 assists and 2 steals in an overtime win over Atlanta (9/1)... Came off the bench to score 11 points in a win at Minnesota (9/6)... Knocked down three 3-pointers to lead New York with 15 points, also tying for the team lead in assists (4) and steals (2) at Indiana (9/13)... Came off the bench to score 15 points (6-11 FG) having never scored more than 2 points in a playoff game, also tallying 3 assists and 2 steals in a win at Washington in the Eastern Conference Semifinals (9/20)... Came off the bench to score 20 points, 14 in the second quarter, while shooting 10-for-10 from the free throw line with 3 assists and 2 steals in a closeout win over Washington in the Eastern Conference Semifinals (9/22)... Went 4-for-6 from 3-point range, dished out 5 assists and finished with 14 points in a win over Indiana in game one of the Eastern Conference Finals (9/23).

2015 GAME-BY-GAME STATISTICS

PRESEASON	Det		TCN.		FC0/	2014	204	200/		ETA.	FT0/	0.0			AC7	CTI		то	лг	DTC	
Opponent	Date	MIN	FGM	FGA	FG%	3PM	3PA	3P%	FTM	FTA	FT%	OR	DR	REB	AST	STL	BLK	TO	PF	PTS	+, -1
vs. Chicago	5.22	20:55	1	10	.100	0	5	.000	1	2	.500	1	0	1	1	2	0	1	3	3	
ATLANTA	5.27	18:52	4	7	.571	0	2	.000	3	4	.750	0	3	3	1	1	0	1	3	11	-
Minnesota	6.1	14:58	1	5	.200	0	2	.000	0	0	.000	0	2	2	0	4	1	3	1	2	-
REGULAR SEAS	ON																				
ATLANTA	6.5	14:08	1	4	.250	1	4	.250	0	0	.000	0	1	1	1	1	0	1	2	3	1
@Washington	6.6	21:26	2	6	.333	0	2	.000	2	2	1.000	0	1	1	0	0	1	3	4	6	(
INDIANA	6.9	24:39	2	10	.200	0	6	.000	1	2	.500	0	1	1	2	2	1	2	3	5	
PHOENIX	6.11	22:55	1	8	.125	0	4	.000	2	3	.667	2	6	8	0	4	1	0	3	4	
WASHINGTON	6.14	23:39	3	10	.300	1	2	.500	3	3	1.000	2	5	7	5	0	0	2	3	10	
NDIANA	6.19	27:43	3	11	.273	1	6	.167	4	4	1.000	1	2	3	3	0	0	1	4	11	-
@ Atlanta	6.21	31:55	4	8	.500	2	5	.400	7	8	.875	1	2	3	4	0	0	2	5	17	
@ Tulsa	6.26	28:55	4	8	.500	2	3	.667	2	3	.667	2	1	3	2	1	0	3	4	12	
OS ANGELES	6.28	32:14	7	14	.500	3	6	.500	6	6	1.000	0	5	5	3	0	0	0	4	23	
@ Chicago	6.30	27:09	4	12	.333	3	7	.429	0	0	.000	0	3	3	1	3	1	0	4	11	
@Washington	7.9	28:13	4	12	.333	2	8	.250	5	7	.714	3	4	7	2	3	0	1	3	15	
@ Atlanta	7.12	23:30	1	6	.167	1	4	.250	0	0	.000	1	0	1	2	0	0	2	5	3	
SAN ANTONIO	7.15	21:51	5	10	.500	2	5	.400	1	1	1.000	1	3	4	5	2	0	0	2	13	
CONNECTICUT	7.16	14:24	1	4	.250	0	3	.000	1	1	1.000	0	0	0	0	2	1	0	0	3	
@ Phoenix	7.18	14:53	3	10	.300	2	5	.400	2	2	1.000	0	1	1	0	0	0	1	0	10	
@ Seattle	7.21	21:52	3	9	.333	1	5	.200	1	2	.500	2	2	4	1	0	0	1	2	8	
@ Los Angeles	7.22	13:48	2	6	.333	0	1	.000	1	1	1.000	0	2	2	2	0	0	1	1	5	
@ Indiana	7.29	15:21	2	5	.400	1	1	1.000	0	0	.000	1	1	2	0	0	1	2	1	5	
SEATTLE	8.2		DNP																		
@ Chicago	8.7	20:44	3	11	.273	2	7	.286	1	1	1.000	0	1	1	1	0	0	0	1	9	
CHICAG0	8.11	12:43	2	5	.400	2	3	.667	2	2	1.000	1	1	2	1	0	0	0	1	8	
@ Connecticut	8.14	6:40	1	3	.333	1	1	1.000	0	0	.000	1	0	1	0	0	0	2	0	3	
TULSA	8.15	17:57	1	6	.167	1	4	.250	2	2	1.000	0	1	1	1	1	0	0	1	5	
@ San Antonio	8.19	12:09	2	5	.400	2	3	.667	0	0	.000	0	0	0	0	0	0	1	3	6	
ATLANTA	8.21	2:31	0	1	.000	0	1	.000	0	0	.000	1	1	2	0	0	0	0	0	0	
@ Indiana	8.23	4:29	1	1	1.000	0	0	.000	0	0	.000	1	0	1	0	0	0	0	0	2	
MINNESOTA	8.28	9:04	2	3	.667	2	3	.667	0	0	.000	0	0	0	0	0	0	0	1	6	
@ Connecticut	8.29	8:41	2	5	.400	0	1	.000	2	3	.667	0	1	1	1	0	0	2	0	6	
ATLANTA	9.1	27:24	6	18	.333	5	12	.417	6	6	1.000	2	1	3	4	2	0	1	5	23	
CHICAGO	9.3	14:41	3	9	.333	0	3	.000	2	2	1.000	1	0	1	0	0	0	1	1	8	
@ Minnesota	9.6	16:58	3	9	.333	1	4	.250	4	4	1.000	0	0	0	1	1	1	2	2	11	
CONNECTICUT	9.9	6:35	0	1	.000	0	0	.000	0	0	.000	0	0	0	0	0	0	1	1	0	
WASHINGTON	9.11	21:14	1	7	.143	0	2	.000	0	0	.000	0	1	1	2	0	0	0	0	2	
@ Indiana	9.13	27:49	5	10	.500	3	7	.429	2	2	1.000	0	3	3	4	2	0	1	4	15	
EASTERN CONF	FRENCE	SEMIFIN	ALS																		
WASHINGTON	9.18	8:51	0	3	.000	0	2	.000	1	2	.500	1	0	1	1	0	0	2	1	1	
at Washington	9.10	18:21	6	11	.545	1	2	.500	2	2	1.000	2	0	2	3	2	0	1	2	15	
WASHINGTON	9.20	26:12	4	11	.364	2	5	.300	10	10	1.000	2	2	2	3	2	1	0	2	20	
	7.22	20.12	7		.504	2	J	.400	10	10	1.000	v	4	2	J	2	'	U	4	20	
EASTERN CONF																					
INDIANA	9.23	22:37	5	12	.417	4	6	.667	0	1	.000	1	2	3	5	1	0	1	1	14	
at Indiana	9.27																				

3FGM	5 vs. Atlanta (9/1/15)
REB	8vs. Phoenix (6/11/15)
AST	5vs. Washington (6/14/15)
STL	4vs. Phoenix (6/11/15)
BLK	17x, last at Minnesota (9/6/15)
MIN	
	CAREER HIGHS
PTS	23 2x, last vs. Atlanta (9/1/15)
FGM	8 at San Antonio (7/9/14)
3FGM	5 vs. Atlanta (9/1/15)
REB	8vs. Phoenix (6/11/15)
AST	5vs. Washington (6/14/15)
STL	42x, last vs. Phoenix (6/11/15)
BLK	25x, last at Indiana (8/14/14)
MIN	

SEASON HIGHS

FGM 7 vs. Los Angeles (6/28/15)

. 23 2x, last vs. Atlanta (9/1/15)

PTS.

25014

	PLAYOFF HIGHS	
PTS.	vs. Washin	gton (9/22/15)
FGM	at Washin	gton (9/20/15)
3FGN	1vs. Inc	diana (9/23/15)
REB .	vs. Inc	diana (9/23/15)
AST .	vs. Inc	diana (9/23/15)
STL .	2 2x, last vs. Wash	ington (9/22/15)
BLK .	vs. Washin	gton (9/22/15)
MIN	vs. Washin	gton (9/22/15)

#14 SUGAR RODGERS GUARD · 5-9 · 3RD SEASON · GEORGETOWN



YEAR-BY-	YEAR AVE	RAGES														
SEASON	TEAM	G	GS	MPG	FG%	3P% F	T% OREE	B DREE	3 RP	G A	PG S	SPG	BPG	TO	PF	PPG
2013	MIN	28	0	7.6	.317	.313 .5	0.4	1.0	1.4	0.	.5 (0.5	0.3	0.4	1.1	1.9
2014	NYL	34	0	16.6	.353	.289 .7	35 0.4	1.6	2.1	1.	.3 (0.6	0.2	0.9	1.5	6.0
2015	NYL	33	5	18.7	.340	.320 .8	81 0.7	1.5	2.2	1.	.5 (0.7	0.2	1.0	2.1	8.1
Career		95	5	14.7	.342	.309 .8	305 0.5	1.4	1.9) 1.	.1 (0.7	0.2	0.8	1.6	5.5
YEAR-BY-	EAR TOT	ALS														
YEAR-BY- SEASON	YEAR TOT	ALS G	GS	MIN	FGM-A	3PM-A	FTM-A	OREB	DREB	REB	AST	STL	BLK	TO	PF	PTS
SEASON			GS 0	MIN 212	FGM-A 19 - 60	3PM-A 10 - 32	FTM-A 4 - 7	OREB 11	DREB 29	REB 40	AST 14	STL 15	BLK 9	T0 12	PF 32	PTS 52
SEASON 2013	TEAM	G														
	TEAM MIN	G 28	0	212	19 - 60	10 - 32	4 - 7	11	29	40	14	15	9	12	32	52

CAREER P	LAYOFF A	VERAG	GES													
SEASON	TEAM	G	GS	MPG	FG%	3P%	FT%	OREB	DREB	RPG	APG	SPG	BPG	T0	PF	PPG
2013	MIN	5	0	2.2	.250	.000	.500	0.2	0.0	0.2	0.0	0.0	0.0	0.00	0.60	0.6
2015	NYL	3	0	17.7	.400	.333	.929	1.0	0.7	1.7	2.3	1.3	0.3	1.0	1.7	12.0
Career		9	0	9.7	.390	.438	.824	0.6	0.4	1.0	1.3	0.6	0.1	0.4	1.0	5.9

SEASON	TEAM	G	GS	MIN	FGM-A	3PM-A	FTM-A	OREB	DREB	REB	AST	STL	BLK	T0	PF	PT
2013	MIN	5	0	11	1-4	0-1	1-2	1	0	1	0	0	0	0	3	3
2015	NYL	3	0	53	10 - 25	3 - 9	13 - 14	3	2	5	7	4	1	3	5	36
Career		9	0	87	16 - 41	7 - 16	14 - 17	5	4	9	12	5	1	4	9	5

TRANSACTIONS: First round pick in 2015 WNBA Draft, 11th overall selection

2015 GAME-RV-GAME STATISTICS



COLLEGE HIGHLIGHTS: Set Connecticut's single-season record for blocked shots as the Huskies captured their third consecutive NCAA championship this past season ... Named the 2014-15 American Athletic Conference Defensive Player of the Year ... Ranks third all-time at UConn for career blocks ... 2015 First Team Senior CLASS Award All-American ... 2013-14 All-American Athletic Conference Second Team ... 2011-12 BIG EAST All-Rookie Team ... Posted collegiate career averages of 4.5 points, 6.8 rebounds, and 3.9 blocks per game.

2015 SEASON: Named to the 2015 WNBA All-Rookie Team, finishing second with nine votes... Named the WNBA Rookie of the Month for August on Sept. 1... Scored just 2 points, but had 3 blocks in 17 minutes, in a win over Atlanta in the season opener (6/5)... Led the Liberty with 9 rebounds, also swatting 2 shots at Washington (6/6)... Scored 11 points against Indiana (6/9), also blocked 3 shots for a second time... Grabbed 11 boards and had 2 blocks vs. Phoenix (6/11)... Came off the bench to finish with 4 blocked shots, scoring 6 points with 5 rebounds in 22 minutes at Tulsa (6/26)... Scored 9 points (3-of-4 FG) with 3 blocked shots in a win over Los Angeles (6/28)... Notched first-career double-double with 11 points and 10 rebounds, also dishing out season-best 4 assists with 2 blocked shots in a win at Chicago (6/30)... Blocked a career-best 5 shots, all in the second half and overtime, to anchor the paint and help the Liberty pick up a win at Washington (7/9)... Swatted 4 shots, scored 7 points and also grabbed 7 rebounds in a win over San Antonio (7/15)... One of the most impressive stat lines of the season, blocking a Liberty franchise record 8 shots to go along with 7 points and 8 rebounds in a win over Connecticut (7/16); most blocks to date by a WNBA player in 2015... Had 4 points, 4 rebounds, 3 assists and 2 blocked shots in a win at Phoenix (7/18)... Strong all-around performance with 9 points and 9 rebounds, blocking 3 shots with 2 steals in a season high 33 minutes in a win at Los Angeles (7/22)... Grabbed 10 rebounds, 2 on the offensive end, and scored 4 points in a win at Chicago (8/7)... Career-high 13 points (6-8 FG) with 11 rebounds for second-career double-double in a home win over Chicago (8/11)... Finished with 6 points, 5 rebounds and 3 blocks in a win at Connecticut (8/14)... Matched a season-high with 11 rebounds, leading all players, also scoring 4 points with 2 blocks in a win at San Antonio (8/19)... Strong all-around performance with 8 points, a team-leading 9 rebounds and a pair of blocked shots in a win over Atlanta (8/21)... Swatted four shots, the most since her franchise record 8 earlier in the season, also scoring 8 points with 6 rebounds at Indiana (8/23)... Matched a season-high of 11 rebounds, scoring 5 points in a win over Minnesota (8/28)... Third double-double of the season, finishing with 12 points and a team-high 10 rebounds and a blocked shot in a win at Connecticut (8/29)... Completely filled up the stat sheet with 10 points (5-5 FG), 7 rebounds, 4 blocks and 4 steals playing a season-high 36 minutes in an overtime win against Atlanta (9/1)... Tied for the team lead with 9 rebounds in game one of the Eastern Conference Semifinals against Washington (9/18)... Led the Liberty with 7 rebounds, also scoring 6 points, in a win at Washington in the Eastern Conference Semifinals (9/20)... Led all players with 13 rebounds, scoring 8 points with 2 blocks in 30 minutes off the bench in a closeout win over Washington in the Eastern Conference Semifinals (9/22)... Nearly perfect in leading all scorers with a career-best 21 points on 9-of-11 shooting with 3 blocks and 5 rebounds in a win over Indiana in game one of the Eastern Conference Finals (9/23).

	SEASON HIGHS
PTS	13 vs. Chicago (8/11/15)
FGM	6 2x, last at Connecticut (8/29/15)
3FGM	N/AN/A
REB	11 4x, last vs. Minnesota (8/28/15)
AST	4 at Chicago (6/30/15)
STL	4 vs. Atlanta (9/1/15)
BLK	8vs. Connecticut (7/16/15)
MIN	36 vs. Atlanta (9/1/15)
	CAREER HIGHS

PTS	13 vs. Chicago (8/11/15)
FGM	6 2x, last at Connecticut (8/29/15)
3FGM	N/AN/A
REB	11 4x, last vs. Minnesota (8/28/15)
AST	4 at Chicago (6/30/15)
STL	4 vs. Atlanta (9/1)
BLK	8vs. Connecticut (7/16/15)
MIN	36 vs. Atlanta (9/1/15)


	PLAYOFF	inens
PTS	21	vs. Indiana (9/23/15)
FGM	9	vs. Indiana (9/23/15)
3FGM	N/A	N/A
REB	vs	. Washington (9/22/15)
AST	N/A	N/A
STL	1 4x,	last vs. Indiana (9/23/15)
BLK		vs. Indiana (9/23/15)
MIN	31vs	Washington (9/22/15)

2015 GAME-BY- PRESEASON	GAME S	TATISTIC	S																		
Opponent	Date	MIN	FGM	FGA	FG%	3PM	3PA	3 P %	FTM	FTA	FT%	OR	DR	REB	AST	STL	BLK	TO	PF	PTS	+/-
vs. Chicago	5.22	25:42	5	14	.357	0	0	.000	1	2	.500	3	8	11	0	1	1	0	1	11	-7
ATLANTA	5.27	27:59	4	5	.800	0	0	.000	1	3	.333	2	9	11	0	1	4	2	2	9	4
@ Minnesota	6.1	25:22	2	4	.500	0	0	.000	2	2	1.000	1	4	5	0	0	1	1	2	6	10
REGULAR SEASO	DN																				
ATLANTA	6.5	17:13	1	2	.500	0	0	.000	0	0	.000	0	3	3	0	0	3	0	1	2	-14
@ Washington	6.6	26:18	1	3	.333	0	0	.000	1	5	.200	2	7	9	1	0	2	2	2	3	-4
INDIANA	6.9	26:48	4	6	.667	0	0	.000	3	5	.600	2	4	6	1	0	3	0	2	11	6
PHOENIX	6.11	30:48	3	7	.429	0	1	.000	0	0	.000	3	8	11	2	0	2	0	0	6	13
WASHINGTON	6.14	23:28	1	3	.300	0	0	.000	0	0	.000	2	3	5	0	1	1	1	2	2	-18
INDIANA	6.19	26:10	2	2	1.000	0	0	.000	0	0	.000	2	6	8	1	0	0	1	2	4	-8
@ Atlanta	6.21	11:35	2	3	.667	0	0	.000	0	1	.000	0	3	3	0	0	0	1	2	4	-2
@ Tulsa	6.26	21:45	2	3	.667	0	0	.000	2	3	.667	1	4	5	0	0	4	1	3	6	5
LOS ANGELES	6.28	24:57	3	4	.750	0	0	.000	3	4	.750	0	3	3	0	1	3	0	2	9	9
@ Chicago	6.30	31:57	3	4	.750	0	0	.000	5	6	.833	5	5	10	4	1	2	1	2	11	11
@ Washington	7.9	27:24	1	3	.333	0	0	.000	0	0	.000	2	5	7	0	0	5	2	4	2	-2
@ Atlanta	7.12	10:19	2	2	1.000	0	0	.000	2	2	1.000	1	2	3	0	0	0	3	4	6	-13
SAN ANTONIO	7.15	26:56	3	7	.429	0	0	.000	1	2	.500	1	6	7	3	1	4	0	4	7	17
CONNECTICUT	7.16	30:01	2	5	.400	0	0	.000	3	4	.750	1	7	8	0	1	8	0	0	7	-2
@ Phoenix	7.18	25:18	2	5	.400	0	0	.000	0	0	.000	1	3	4	3	1	2	0	2	4	1
@ Seattle	7.21	20:34	1	1	1.000	0	0	.000	2	2	1.000	0	5	5	2	0	2	1	3	4	18
@ Los Angeles	7.22	33:29	4	7	.571	0	0	.000	1	2	.500	3	6	9	0	2	3	1	1	9	9
@ Indiana	7.29	14:04	2	2	1.000	0	0	.000	0	0	.000	0	2	2	0	0	0	2	6	4	-10
SEATTLE	8.2	25:07	2	5	.400	0	0	.000	0	1	.000	0	6	6	0	2	0	2	0	4	-2
@ Chicago	8.7	23:06	2	3	.667	0	0	.000	0	0	.000	2	8	10	0	0	0	1	4	4	4
CHICAGO	8.11	28:11	6	8	.750	0	0	.000	1	2	.500	3	8	11	1	0	2	5	2	13	14
@ Connecticut	8.14	31:04	3	6	.500	0	0	.000	0	0	.000	2	3	5	0	0	3	2	0	6	12
TULSA	8.15	29:40	2	4	.500	0	0	.000	4	4	1.000	2	2	4	0	2	1	0	3	8	13
@ San Antonio	8.19	29:52	2	7	.286	0	0	.000	0	0	.000	4	7	11	1	1	2	2	2	4	25
ATLANTA	8.21	22:58	3	5	.600	0	0	.000	2	2	1.000	4	5	9	1	0	2	1	3	8	12
@ Indiana	8.23	29:39	4	6	.667	0	0	.000	0	0	.000	3	3	6	0	1	4	1	4	8	5
MINNESOTA	8.28	28:23	1	3	.333	0	0	.000	3	3	1.000	3	8	11	0	1	0	0	3	5	1
@ Connecticut	8.29	30:26	6	8	.750	0	0	.000	0	0	.000	3	7	10	1	1	1	2	3	12	23
ATLANTA	9.1	35:33	5	5	1.000	0	0	.000	0	0	.000	4	3	7	1	4	4	1	1	10	21
CHICAGO	9.3	19:35	0	3	.000	0	0	.000	0	0	.000	1	3	4	0	0	2	1	2	0	-17
@ Minnesota	9.6	28:03	2	3	.667	0	0	.000	0	0	.000	1	3	4	1	2	1	0	1	4	-2
CONNECTICUT	9.9	26:46	3	8	.375	0	0	.000	0	0	.000	1	6	7	2	0	1	1	4	6	-9
WASHINGTON	9.11	21:09	0	3	.000	0	0	.000	0	0	.000	0	3	3	1	2	0	0	0	0	-2
@ Indiana	9.13	23:44	2	4	.500	0	1	.000	0	0	.000	1	2	3	0	0	0	2	2	4	1
EASTERN CONFI	RENCE	SEMIFIN	ALS																		
WASHINGTON	9.18	27:18	0	2	.000	0	0	.000	3	4	.750	4	5	9	0	1	1	0	0	3	-8
at Washington	9.20	22:04	3	6	.500	0	0	.000	0	0	.000	2	5	7	0	1	0	2	0	6	11
WASHINGTON	9.22	30:27	4	7	.571	0	0	.000	0	0	.000	5	8	13	0	1	2	1	4	8	8
EASTERN CONFI	RENCE	FINALS																			
INDIANA	9.23	25:30	9	11	.818	0	0	.000	3	3	1.000	3	2	5	0	1	3	1	1	21	16
at Indiana	9.27																				

#41 KIAH STOKES CENTER • 6-3 • 15T SEASON • UCONN

TKING

SEASON	TEAM	G	GS	MPG	FG%	<u>3P%</u> FT%	OREB	DREB	RPO	i APO	; <u>;</u>	SPG	BPG	T0	P
2015	NYL	34	6	25.4	.547	.000 .688	1.8	4.7	6.4	0.8	().7	1.9	1.0	2
Career		34	6	25.4	.547	.000 .688	1.8	4.7	6.4	0.8		0.7	1.9	1.1	2
YEAR-BY-	YEAR TOT	ALS													
SEASON	TEAM	G	GS	MIN	FGM-A	3PM-A	FTM-A	OREB	DREB	REB	AST	STL	BLK	T0	
2015	NYL	34	6	862	82 - 150	0 - 2	33 - 48	60	159	219	26	24	67	37	
Career		34	6	862	82 - 150	0 - 2	33 - 48	60	159	219	26	24	67	37	
CAREER P				MDC	FC0/	2 0 0/ ET 0/	ODED	DPEP	PD			SDC.	PBC	то	
SEASON	TEAM	G	GS	MPG	FG%	<u>3P% FT%</u> 000 750		DREB				5PG	BPG	TO	
				MPG 26.7 26.3	FG% .467 .615	<u>3P% FT%</u> .000 .750 .000 .857	3.7	DREB 6.0 5.0	8 RP 0 9.7 8.5	0.0	ĺ	5PG 1.0 1.0	BPG 1.0 1.5	TO 1.0 1.0	1
SEASON 2015 Career	TEAM NYL	G 3 4	GS 0 0	26.7	.467	.000 .750	3.7	6.0	9.7	0.0	ĺ	1.0	1.0	1.0	,
SEASON 2015 Career CAREER P	TEAM NYL Playoff 1	G 3 4	65 0 0	26.7 26.3	.467 .615	.000 .750 .000 .857	3.7 3.5	6.0 5.0	9.7 8.5	0.0 0.0	ĺ	1.0 1.0	1.0 1.5	1.0 1.0	
SEASON 2015 Career CAREER P SEASON	TEAM NYL Playoff 1 Team	G 3 4 TOTALS G	GS 0 0 GS	26.7 26.3 MIN	.467 .615 FGM-A	.000 .750 .000 .857 3PM-A	3.7 3.5 FTM-A	6.0 5.0 OREB	9.7 8.5 DREB	0.0 0.0 REB	AST	1.0 1.0 STL	1.0 1.5 BLK	1.0 1.0 1.0	1
SEASON 2015 Career	TEAM NYL Playoff 1	G 3 4	65 0 0	26.7 26.3	.467 .615	.000 .750 .000 .857	3.7 3.5	6.0 5.0	9.7 8.5	0.0 0.0	ĺ	1.0 1.0	1.0 1.5	1.0 1.0	P 1 1



TRANSACTIONS: Signed on Feb. 2, 2015.

2015 GAME-BY-GAME STATISTICS

PRESEASON

CAREER HIGHLIGHTS: Has appeared in 109 career WNBA games (first 75 with Chicago) ... Career averages of 3.9 ppg, 3.0 rpg over 11.4 mpg ... Played for Mariana in Spain during the 2011/2012 offseason then moved to Turkey to play for Istanbul Universitesi ... Played in Italy with PF Umbertide prior to signing with New York ... Selected in the second round of the 2011 WNBA Draft (15th overall) by the Chicago Sky.

2015 SEASON: Scored 6 points with 2 steals and 2 rebounds in a win over Atlanta in the season opener (6/5)... Shot a perfect 5-for-5 from the field to finish with 11 points at Washington (6/6)... Scored 6 points and played 9 minutes in a win over Indiana (6/9).... Had 7 points and 3 rebounds vs. Phoenix (6/1)... Scored a season-high 12 points to lead all Liberty scorers, also pulling down 5 boards, against Washington (6/14)... Shot 6-of-8 to finish with 12 points while also leading the Liberty in blocks (5) and steals (3) in a win at Atlanta (6/21)... Scored 8 points in 13 minutes of action at Tulsa (6/26)... Turned in 9 points with 7 boards in a win at Washington (7/9)... Netted 10 points with 4 rebounds in 21 minutes at Atlanta (7/12)... Made 1st start in a Liberty uniform, and the 1st start overall since 2013 season, scoring 8 points (4-5 FG) with 4 rebounds in a win over San Antonio (7/15)... Had 6 points, 4 rebounds, 2 blocks and 2 steals in a win over Seattle (8/2)... Matched a season-high of 7 rebounds, also scoring 9 points (4-5 FG) with two steals in a win over Atlanta (8/21)... Scored 8 points (3-3 FG) and pulled down 3 rebounds in a win over Minnesota (8/28)... Finished with 5 points, 6 rebounds, a season-high 3 assists and 2 blocks against Chicago (9/3)... Hauled in a career-high 10 rebounds, also scoring 6 points in a win over Connecticut (9/9)... Had 8 points and 6 boards in just 10 minutes at Indiana (9/13)... Tied for the team lead with 9 rebounds, also scoring 6 points, in game one of the Eastern Conference Semifinals against Washington (9/18)... Scored 12 points, 10 in the first half, with 6 rebounds in a win at Washington in the Eastern Conference Semifinals (9/20)... After missing a game due to injury, returned to the starting lineup to score 6 points on 3-for-3 shooting in a win over Indiana in game one of the Eastern Conference Finals (9/23).

SEASON HIGHS

	521150	
PTS	12 2x,	last at Atlanta (6/21/15)
FGM	6	at Atlanta (6/21/15)
3FGM	N/A	N/A
REB	10	vs. Connecticut (9/9/15)
AST	3	vs. Chicago (9/3/15)
STL	3	at Atlanta (6/21/15)
BLK	5	at Atlanta (6/21/15)
MIN	27	at Atlanta (6/21/15)

	CAREER HIGHS	
PTS	16 vs. Atlar	nta (9/20/12)
FGM	8 vs. Atlar	nta (9/20/12)
3FGM	N/A	N/A
REB	10vs. Connect	icut (9/9/15)
AST	4at Minne	sota (9/8/11)
STL	5at New Yo	ork (7/18/13)
BLK	5at Atlar	nta (6/21/15)
MIN	31 2x, last at Chica	go (7/18/13)

PLAYOFF HIGHS


PTS	. 12at Washington (9/20/15)
FGM	. 5at Washington (9/20/15)
3FGM	. N/AN//	A
REB	. 9vs. Washington (9/18/15)
	. 1 3x, last vs. Indiana (9/23/15	
STL	. 1vs. Washington (9/18/15)
	. 12x, last vs. Indiana (9/23/15	·
	. 26vs. Washington (9/18/15	

PRESEASON	-																				
Opponent	Date	MIN	FGM	FGA	FG%	3PM	3PA	3P%	FTM	FTA	FT%	OR	DR	REB	AST	STL	BLK	T0	PF	PTS	+/
vs. Chicago	5.22	6:43	0	3	.000	0	0	.000	0	0	.000	0	0	0	0	0	1	1	1	0	-4
TLANTA	5.27	17:08	2	4	.500	0	0	.000	1	1	1.000	4	4	8	0	0	2	1	1	5	4
Minnesota	6.1	7:47	2	3	.667	0	0	.000	0	0	.000	2	1	3	0	1	1	0	2	4	-6
REGULAR SEAS	ON																				
TLANTA	6.5	15:04	2	5	.400	0	0	.000	2	2	1.000	1	1	2	1	2	0	0	2	6	2
Washington	6.6	10:37	5	5	1.000	0	0	.000	1	1	1.000	1	0	1	0	0	1	3	3	11	-
NDIANA	6.9	8:59	1	4	.250	0	0	.000	4	4	1.000	1	3	4	0	1	2	1	3	6	
PHOENIX	6.11	9:41	3	4	.750	0	0	.000	1	1	1.000	2	1	3	0	0	1	3	3	7	
WASHINGTON	6.14	16:49	5	10	.500	0	0	.000	2	2	1.000	4	1	5	0	1	1	1	4	12	
NDIANA	6.19	12:13	1	2	.500	0	0	.000	3	4	.750	0	1	1	1	0	0	2	3	5	-
@ Atlanta	6.21	27:14	6	8	.750	0	0	.000	0	0	.000	3	3	6	1	3	5	2	2	12	
@ Tulsa	6.26	13:03	4	7	.571	0	0	.000	0	0	.000	2	1	3	1	0	2	1	4	8	
OS ANGELES	6.28	11:39	1	1	1.000	0	0	.000	1	2	.500	0	1	1	0	1	0	0	4	3	-
@ Chicago	6.30	5:35	0	1	.000	0	0	.000	2	2	1.000	0	5	5	1	1	0	2	0	2	
@ Washington	7.9	21:53	3	7	.429	0	0	.000	3	3	1.000	4	3	7	0	0	0	0	2	9	
@ Atlanta	7.12	21:31	2	6	.333	0	0	.000	6	8	.750	3	1	4	1	0	1	1	4	10	
SAN ANTONIO	7.15	21:09	4	5	.800	0	0	.000	0	0	.000	3	1	4	1	0	1	1	1	8	1
CONNECTICUT	7.16	14:47	0	2	.000	0	0	.000	2	2	1.000	1	4	5	0	1	0	0	1	2	
@ Phoenix	7.18	12:36	0	2	.000	0	0	.000	0	0	.000	3	3	6	0	0	1	0	4	0	
Seattle	7.21	17:06	1	3	.333	0	0	.000	0	0	.000	2	3	5	0	0	0	0	1	2	-
@ Los Angeles	7.22	6:30	0	6	.000	0	0	.000	0	0	.000	2	0	2	0	1	1	0	1	0	
@ Indiana	7.29	13:29	2	3	.667	0	0	.000	0	0	.000	0	2	2	1	0	0	1	4	4	
SEATTLE	8.2	16:46	3	5	.600	0	0	.000	0	1	.000	1	3	4	0	2	2	2	3	6	1
@ Chicago	8.7	23:13	0	3	.000	0	0	.000	3	4	.750	3	2	5	0	0	0	3	3	3	
	8.11	24:16	2	5	.400	0	0	.000	0	0	.000	0	2	2	2	0	0	0	3	4	1
@ Connecticut	8.14	13:11	0	1	.000	0	0	.000	0	0	.000	0	1	1	1	0	0	1	2	0	
TULSA	8.15	10:12	1	3	.333	0	0	.000	0	0	.000	0	2	2	0	0	0	2	1	2	
@ San Antonio	8.19	11:17	2	5	.400	0	0	.000	0	0	.000	0	3	3	0	1	1	3	6	4	-
ATLANTA	8.21	17:54	4	5	.400	0	0	.000	1	2	.500	1	6	7	1	2	0	1	3	9	
@ Indiana	8.23	9:36	1	3	.333	0	0	.000	0	0	.000	0	1	1	1	0	0	0	4	2	-
WINNESOTA	8.28	12:27	3	3	1.000	0	0	.000	2	3	.667	0	3	3	1	0	1	2	4	2	
				2					2		.007	0	5	5		0		1	2	4	
@ Connecticut	8.29 9.1	18:34	2 0	2	1.000	0	0	.000. .000.		0	.000		4		0	1	0	1	2	4	
ATLANTA		11:39			.000	0			0	0		2		6			0				
CHICAGO	9.3	24:34	2	5	.400	0	0	.000	1	2	.500	2	4	6	3	1	2	0	4	5	
@ Minnesota	9.6	12:52	0	1	.000	0	0	.000	0	0	.000	1	3	4	0	0	0	0	2	0	
CONNECTICUT	9.9	16:59	3	5	.600	0	0	.000	0	0	.000	3	7	10	0	0	0	0	3	6	1
WASHINGTON	9.11	16:43	1	1	1.000	0	0	.000	2	2	1.000	3	2	5	1	0	0	3	4	4	-
@ Indiana	9.13	10:07	3	4	.750	0	0	.000	2	2	1.000	3	3	6	2	0	0	0	4	8	-
ASTERN CONF																					
VASHINGTON	9.18	26:29	2	5	.400	0	0	.000	2	3	.667	5	4	9	1	1	1	1	3	6	
at Washington	9.20	18:47	5	6	.833	0	0	.000	2	2	1.000	4	2	6	1	0	0	1	3	12	
WASHINGTON	9.22		DNP																		
ASTERN CONF	ERENCE	FINALS																			
NDIANA	9.23	14:30	3	3	1.000	0	0	.000	0	1	.000	0	1	1	1	0	1	2	1	6	
at Indiana	9.27																				



YEAR-BY-	YEAR AVE	RAGES														
SEASON	TEAM	G	GS	MPG	FG%	3 P %	FT%	OREB	DREB	RPG	APG	SPG	BPG	T0	PF	PPG
2011	CHI	29	4	7.5	.528	.000	.875	0.6	1.2	1.8	0.3	0.1	0.2	0.5	0.9	2.7
2012	CHI	30	9	11.1	.571	.000	.682	1.5	1.7	3.2	0.3	0.3	0.4	0.6	1.9	4.0
2013	CHI	16	2	11.3	.619	.000	.778	1.0	1.6	2.6	0.6	0.5	0.7	0.8	2.1	3.7
2015	NYL	34	22	15.0	.508	.000	.809	1.5	2.5	4.0	0.6	0.5	0.6	1.0	2.8	5.1
Career		109	37	11.4	.544	.000	.794	1.2	1.8	3.0	0.4	0.4	0.5	0.8	1.9	3.9
YEAR-BY-	YEAR TOT	ALS														
SEASON	TEAM	G	GS	MIN	FGM-A	3PM-A	FTM-A	OREB	DREB	REB	AST	STL	BLK	TO	PF	PTS
2011	CHI	29	4	218	28 - 53	0 - 0	21 - 24	17	34	51	9	5	7	16	26	77
2012	CHI	30	9	334	52 - 91	0 - 0	15 - 22	45	51	96	8	11	14	19	57	119
2013	CHI	16	2	181	26 - 42	0 - 0	7 - 9	16	25	41	10	8	12	14	33	59
2015	NYL	34	22	510	67 - 132	0 - 0	38 - 47	51	85	136	20	18	22	37	95	172
Career		109	37	1243	173 - 318	0 - 0	81 - 102	129	195	324	47	42	55	86	211	427
CAREER P	LAYOFF A	VERAG	ES													
SEASON	TEAM	G	GS	MPG	FG%	3 P %	FT%	OREB	DREB	RPG	APG	SPG	BPG	T0	PF	PPG
2015	NYL	2	2	22.5	.636	.000	.800	4.5	3.0	7.5	1.0	0.5	0.5	1.0	3.0	9.0
Career		3	3	19.9	.714	.000	.667	3.0	2.3	5.3	1.0	0.3	0.7	1.3	2.3	8.0

CAREER P	LAYOFF 1	TOTAL:	S													
SEASON	TEAM	G	GS	MIN	FGM-A	3PM-A	FTM-A	OREB	DREB	REB	AST	STL	BLK	T0	PF	PTS
2015	NYL	2	2	45	7 - 11	0 - 0	4 - 5	9	6	15	2	1	1	2	6	18
Career		3	3	60	10 - 14	0 - 0	4 - 6	9	7	16	3	1	2	4	7	24



TRANSACTIONS: Signed on June 2, 2014.

CAREER HIGHLIGHTS: Has played in 104-career games, making 31 starts... Started her career with the Phoenix Mercury in 2012, averaging 3.1 points and 5.7 rebounds per game with 28 appearances.. Played in 14 games for the Chicago Sky in 2013 before signing with the Liberty... Averaged 3.0 points and 4.9 rebounds in eight games for the Liberty in 2013... Started in 23 of 28 games played in 2014, averaging a career-best 4.2 points with 3.8 rebounds.

2015 SEASON: Made her season debut at Washington, grabbing three rebounds in just 4:12 (6/6)... Played 5:29 in a win over the Fever, grabbing 4 rebounds, 2 on the offensive end (6/9)... Scored 2 points with 3 rebounds in a win over San Antonio (7/15)... Had 2 points and 2 rebounds in 3 minutes in a win over Connecticut (7/16)... Grabbed 6 rebounds in just 8 minutes in a win at Phoenix (7/18)... Scored 4 points and hauled in 4 offensive rebounds in a win at Los Angeles (7/22)... Had 4 rebounds and 2 steals in just 5 minutes in a win over Seattle (8/2)... Blocked 2 shots in a win at Chicago (8/7)... Grabbed a season-high 11 rebounds, 3 on the offensive end, in a win at San Antonio (8/19)... Scored a career-high 12 points on 5-of-7 shooting to lead the Liberty against Washington, also grabbing 6 rebounds in a season-high 21 minutes of action (9/11)... Matched a season-high of 10 rebounds to go along with 6 points in a season-high 27 minutes of action at Indian (9/13).

vs. Chicago ATLANTA @ Minnesota REGULAR SEAS ATLANTA @ Washington INDIANA	5.22 5.27 6.1 ON 6.5	20:02 13;23 5:46	2	4	.500	•													2	~	
@ Minnesota REGULAR SEAS ATLANTA @ Washington INDIANA	6.1 ON		1		.500	0	0	.000	1	2	.500	5	3	8	1	0	2	1	2	5	-7
REGULAR SEAS ATLANTA @ Washington INDIANA	ON	5:46		4	.250	0	0	.000	2	4	.500	4	1	5	0	1	3	2	2	4	-1
ATLANTA @ Washington INDIANA			1	2	.500	0	0	.000	0	0	.000	1	0	1	1	0	0	0	1	2	1
@ Washington INDIANA	65																				
INDIANA	0.0		DNP	-Coach'	s Decisior	ı															
	6.6	4:12	0	1	.000	0	0	.000	0	0	.000	1	2	3	0	0	0	1	0	0	1
	6.9	5:29	0	0	.000	0	0	.000	1	2	.500	2	2	4	1	0	0	1	0	1	
PHOENIX	6.11	8:22	0	3	.000	0	0	.000	2	2	1.000	3	2	5	0	0	0	1	0	2	-
WASHINGTON	6.14	5:15	0	0	.000	0	0	.000	1	1	1.000	1	1	2	0	0	0	1	1	0	-
INDIANA	6.19	4:15	1	2	.500	0	0	.000	0	0	.000	0	1	1	0	0	0	1	0	2	-1
@ Atlanta	6.21		DNP	P-Coach'	s Decisior	ı															
@ Tulsa	6.26	6:39	0	1	.000	0	0	.000	0	0	.000	0	1	1	0	0	0	1	3	0	
LOS ANGELES	6.28		DNP	-Coach'	s Decisior	ı															
@ Chicago	6.30		DNP	P-Coach'	s Decisior	ı															
@ Washington	7.9		DNP	-Coach'	s Decisior	ı															
@ Atlanta	7.12	6:59	0	2	.000	0	0	.000	0	0	.000	0	0	0	1	1	0	0	2	0	-
SAN ANTONIO	7.15	4:10	1	4	.250	0	0	.000	0	0	.000	1	2	3	0	0	1	0	2	2	
CONNECTICUT	7.16	3:07	0	0	.000	0	0	.000	2	2	1.000	0	2	2	0	0	0	0	1	2	
@ Phoenix	7.18	8:15	0	3	.000	0	0	.000	0	0	.000	2	4	6	0	0	0	2	2	0	
@ Seattle	7.21	2:21	1	1	1.000	0	0	.000	0	0	.000	0	0	0	0	0	0	0	0	2	1
@ Los Angeles	7.22	10:44	1	2	.500	0	0	.000	2	2	1.000	4	0	4	1	1	0	1	1	4	
@ Indiana	7.29	7:47	0	2	.000	0	0	.000	1	2	.500	1	1	2	0	0	0	1	1	1	-
SEATTLE	8.2	5:36	0	1	.000	0	0	.000	0	0	.000	1	3	4	0	2	0	0	1	0	
@ Chicago	8.7	5:01	0	0	.000	0	0	.000	0	0	.000	0	2	2	0	1	2	1	1	0	-
CHICAGO	8.11	1:32	0	0	.000	0	0	.000	0	0	.000	0	0	0	0	0	0	0	0	0	
@ Connecticut	8.14	3:39	0	0	.000	0	0	.000	0	0	.000	0	1	1	0	0	0	1	0	0	
TULSA	8.15	11:38	1	1	1.000	0	0	.000	0	0	.000	1	2	3	0	0	0	3	3	2	
@ San Antonio	8.19	12:26	0	1	.000	0	0	.000	0	4	.000	3	7	10	0	0	0	1	0	0	1
ATLANTA	8.21	2:36	0	0	.000	0	0	.000	0	0	.000	0	0	0	0	0	0	0	0	0	
@ Indiana	8.23	2:53	1	1	1.000	0	0	.000	0	0	.000	0	0	0	0	1	0	0	3	2	(
MINNESOTA	8.28	2:09	0	1	.000	0	0	.000	0	0	.000	1	1	2	0	0	0	0	0	0	
@ Connecticut	8.29		DNP	-Coach'	s Decisior	ı															
ATLANTA	9.1		DNP	-Coach's	s Decisior	ı															
CHICAGO	9.3	3:10	0	0	.000	0	0	.000	0	0	.000	0	0	0	0	1	0	1	0	0	-
@ Minnesota	9.6	2:53	0	0	.000	0	0	.000	0	0	.000	0	0	0	0	0	0	1	1	0	
CONNECTICUT	9.9		DNP	-Coach'	s Decisior	ı															
WASHINGTON	9.11	20:52	5	7	.714	0	0	.000	2	2	1.000	1	5	6	0	0	0	1	3	12	-
@ Indiana	9.13	26:53	2	4	.500	0	0	.000	2	2	1.000	2	8	10	1	0	0	2	4	6	
EASTERN CONF	ERENCE	SEMIFIN	ALS																		
WASHINGTON	9.18		DNP	-Coach	s Decisior	ı															
at Washington	9.20	5:57	1	1	1.000	0	0	.000	0	0	.000	0	1	1	0	1	0	0	2	2	
WASHINGTON	9.22	9:28	0	1	.000	0	0	.000	1	2	.500	1	0	1	0	0	0	0	2	1	1
EASTERN CONF	ERENCE	FINALS																			
INDIANA	9.23	3:30	1	1	1.000	0	0	.000	0	0	.000	0	0	0	0	0	0	0	2	2	
at Indiana	9.27					-	-		-	-									-	-	

SEASON HIGHS

		Solutions
PTS	12	vs. Washington (9/11/15)
FGM	5	vs. Washington (9/11/15)
3FGM	N/A	N/A
REB	10	2x, last at Indiana (9/13/15)
AST	1	4x, last at Indiana (9/13/15)
STL	2	vs. Seattle (8/2/15)
BLK	2	at Chicago (8/7/15)
MIN	27	at Indiana (9/13/15)

CAREER HIGHS

PTS	12vs. Washingto	on (9/11/15)
FGM	5 3x, last vs. Washing	ton (9/11/15)
3FGM	N/A	N/A
REB	13at Seat	tle (7/8/12)
AST	1 14x, last at Los Ange	les (7/22/15)
	2	
BLK	3 vs. New Yo	rk (8/23/13)
MIN	29at Seat	tle (7/8/12)

PLAYOFF HIGHS

PTS	22x, last vs. Indiana (9/23/15)
FGM	12x, last vs. Indiana (9/23/15)
3FGM	N/AN/A
REB	3at Indiana (9/22/13)
AST	1vs. Indiana (9/20/13)
STL	1at Washington (9/20/15)
BLK	N/AN/A
MIN	9vs. Washington (9/22/15)
	-

#7 AVERY WARLEY-TALBERT CENTER • 6-3 • 4TH SEASON • LIBERTY



YEAR-BY-		RAGES															
<u>SEASON</u>	TEAM	G	GS	MPG	FG%	3P%	FT%	OREB	DREB			PG	SPG	BPG	T0	PF	PPG
2012	PHO	28	3	17.8	.471	.000	.588	2.4	3.3	5.7	0.		0.4	0.5	1.1	2.9	3.1
2013	NYL	8	5	12.8	.400	.000	.667	1.4	3.5	4.9	0.	1	0.6	0.1	0.7	1.9	3.0
2013	CHI	14	0	8.1	.438	.000	1.000) 1.0	1.1	2.1	0.	1	0.2	0.4	0.3	1.3	1.3
2014	NYL	28	23	15.8	.489	.000	.833	1.6	2.1	3.8	0.		0.3	0.3	1.0	2.6	4.2
2015	NYL	26	0	6.9	.351	.000	.667	0.9	1.8	2.7	0.	2	0.2	0.1	0.8	1.1	1.5
Career		104	31	12.8	.450	.000	.707	1.5	2.3	3.9	0	.1	0.4	0.3	0.9	2.1	2.7
YEAR-BY-	YEAR TOT	ALS						_	_	_							_
SEASON	TEAM	G	GS	MIN	FGM-A	3PN	I-A	FTM-A	OREB	DREB	REB	AST	STL	BLK	TO	PF	PTS
2012	PHO	28	3	497	33 - 70	0 -	0	20 - 34	66	93	159	5	12	14	32	82	86
2013	NYL	8	5	102	10 - 25	0 -	0	4 - 6	11	28	39	1	5	1	6	15	24
2013	CHI	14	0	113	7 - 16	0 -	0	4 - 4	14	16	30	1	3	6	5	18	18
2014	NYL	28	23	443	46 - 94	0 -	0	25 - 30	46	59	105	4	10	10	28	72	117
2015	NYL	26	0	179	13 - 37	0 -	0	12 - 18	24	47	71	4	7	3	21	29	38
Career		104	31	1334	109 - 242	2 0-	0	65 - 92	161	243	404	15	37	34	92	216	283
CAREER P	LAYOFF A	VERAG	ES														
SEASON	TEAM	G	GS	MPG	FG%	3 P %	FT%	OREB	DREB	RPO	G A	PG	SPG	BPG	TO	PF	PPG
2013	CHI	2	0	4.5	.000	.000	.000	1.5	0.5	2.0	0.	5	0.0	0.0	0.0	0.5	0.0
2015	NYL	2	1	7.5	.500	.000	.500	0.5	0.5	1.0	0.	0	0.5	0.0	0.0	2.0	1.5
Career		5	1	5.7	.333	.000	.500	0.8	0.4	1.2	0	.2	0.2	0.0	0.0	1.4	1.0
CAREER P																	
<u>SEASON</u>	TEAM	G	GS	MIN	FGM-A	3PN		FTM-A	OREB	DREB	REB	AST	STL	BLK	TO	PF	PTS
2013	CHI	2	0	9	0 - 3	0 -		0 - 0	3	1	4	1	0	0	0	1	0
2015	NYL	2	1	15	1 - 2	0 -		1-2	1	1	2	0	1	0	0	4	3
Career		5	1	28	2 - 6	0 -	0	1-2	4	2	6	1	1	0	0	7	5



TRANSACTIONS: Signed on September 8, 2015.

CAREER HIGHLIGHTS: Graduated from Rutgers in 2013, earning Honorable Mention All-BIG EAST honors as a senior after averaging a team-best 10.5 points per game while shooting 35.4 percent from three-point range... Finished her career at Rutgers with 1,027 career points, ranking fifth all-time in three-point field goals made (157), third in three-point field goals attempted (500) and 10th in three-point field goal percentage list (.314)... Played professionally oversees in Puerto Rico and Turkey before completing a season in Brazil in 2014-15 playing for Recife, averaging 16.6 points, 4.7 rebounds and 4.4 assists.

2015 SEASON (with Atlanta): Signed a Training Camp Contract with the Atlanta Dream and went on to appear in the first 17 games of the season... Averaged 4.5 points, 1.5 assists and 11.9 minutes per game with the Dream... Scored in double figures twice, netting a season-high 13 points against Indiana (6/16)... Played a season-high 24 minutes against Washington, scoring 7 points with 4 assists and 3 rebounds (6/26)... Logged 20 minutes at Chicago, finishing with 7 points to go along with season-highs in assists (5) and rebounds (4) (9/24).

2015 SEASON (with New York): Made her Liberty debut against Connecticut, logging three minutes in the second half (9/9)... Shot 3-of-7 to finish with 10 points and also recorded a career-high 3 steals against Washington (9/11).

2015 GAME-BY PRESEASON - V																					
Opponent	Date	MIN	FGM	FGA	FG%	3PM	3PA	3 P %	FTM	FTA	FT%	OR	DR	REB	AST	STL	BLK	TO	PF	PTS	
at New York	5.27	22:19	5	13	0.385	3	5	0.600	0	0	0.000	1	1	2	4	1	1	3	4	13	
REGULAR SEAS			ITA DRE																		
at New York	6.5	16:23	1	3	.333	0	0	.000	1	2	.500	2	1	3	3	0	0	2	1	3	
CONNECTICUT	6.7	9:20	1	3	.333	0	0	.000	0	0	.000	0	0	0	0	2	0	4	2	2	
SAN ANTONIO	6.11	3:35	1	1	1.000	0	0	.000	0	1	.000	0	0	0	0	0	0	0	1	2	
at Washington	6.12	3:19	1	1	1.000	0	0	.000	0	0	.000	0	1	1	0	0	0	0	1	2	
at Connecticut	6.14	12:29	1	3	.333	0	0	.000	1	2	.500	0	0	0	4	2	0	3	0	3	
INDIANA	6.16	15:14	5	12	.417	1	2	.500	2	2	1.000	0	1	1	1	0	0	0	3	13	
CHICAG0	6.19	11:05	1	2	.500	0	1	.000	1	2	.500	0	1	1	3	0	0	2	3	3	
NEW YORK	6.21	13:39	2	5	.400	1	3	.333	1	2	.500	0	0	0	0	0	0	2	1	6	
at Chicago	6.24	19:54	3	11	.273	1	4	.250	0	0	.000	1	3	4	5	0	0	0	3	7	
WASHINGTON	6.26	24:21	3	9	.333	1	1	1.000	0	1	.000	0	3	3	4	1	0	2	3	7	
SEATTLE	7.5	12:48	4	6	.667	0	0	.000	0	0	.000	0	1	1	1	0	0	0	2	8	
TULSA	7.7	11:55	1	1	1.000	0	0	.000	0	0	.000	0	0	0	0	1	0	3	2	2	
NEW YORK	7.12	4:51	1	3	.333	1	2	.500	0	0	.000	0	0	0	1	0	0	0	1	3	
at Phoenix	7.14	3:09	0	0	.000	0	0	.000	0	0	.000	0	0	0	0	0	0	0	0	0	
at Los Angeles	7.16	19:57	2	3	.667	0	1	.000	0	0	.000	1	0	1	3	1	0	0	2	4	
at Seattle	7.18	15:05	5	7	.714	1	1	1.000	0	0	.000	0	1	1	1	1	0	0	0	11	
at Chicago	7.21	5:46	0	0	.000	0	0	.000	0	0	.000	0	0	0	0	0	0	3	1	0	
REGULAR SEAS				DEDTV																	
CONNECTICUT	9.9	2:55		2	.000	0	2	.000	0	0	.000	0	0	0	0	0	0	1	2	0	
WASHINGTON	9.11	17:55	3	7	.429	0	2	.000	4	4	1.000	0	2	2	1	3	0	1	0	10	
@ Indiana	9.13	4:42	2	4	.500	0	1	.000	0	4	.000	0	2	2	0	1	0	2	0	4	
EASTERN CONF	FERENCE	SEMIFIN	ALS																		
WASHINGTON	9.18		DNP																		
at Washington	9.20	4:07	0	1	0.000	0	0	0.000	0	0	0.000	0	0	0	0	0	0	0	2	0	
WASHINGTON	9.22		DNP																		
EASTERN CONF	ERENCE	FINALS																			
INDIANA	9.23	3:06	1	1	1.000	0	0	.000	0	0	.000	0	0	0	0	0	0	2	0	2	
at Indiana	9.27																				

 SEASON HIGHS

 PTS
 10
 vs. Washington (9/11/15)

 FGM
 3
 vs. Washington (9/11/15)

 3FGM
 N/A
 N/A

 REB
 2
 2x. last at Indiana (9/13/15)

 AST
 1
 vs. Washington (9/11/15)

 STL
 3
 vs. Washington (9/11/15)

 BLK
 N/A
 N/A

 MIN
 18
 vs. Washington (9/11/15)

CAREER HIGHS

13	vs. Indiana (6/16/15)
5	vs. Indiana (6/16/15)
1	6x, last at Seattle (7/18/15)
4	at Chicago (6/24/15)
5	at Chicago (6/24/15)
	vs. Washington (9/11/15)
	N/A
24	vs. Washington (6/26/15)
	5 1 4 5 3 N/A

PLAYOFF HIGHS

PTS	2	vs. Indiana (9/23/15)
FGM	1	vs. Indiana (9/23/15)
3FGM	N/A	N/A
REB	N/A	N/A
AST	N/A	N/A
STL	N/A	N/A
BLK	N/A	N/A
MIN	4	at Washington (9/20/15).
		5 . ,

#3 ERICA WHEELER GUARD • 5-7 • 15T SEASON • RUTGERS



YEAR-BY-	YEAR AVE	RAGES	;														
SEASON	TEAM	G	GS	MPG	FG%	3P%	FT%	OREB	DREB	RPO	5 A	PG	SPG	BPG	TO	PF	PPG
2015	ATL	17	0	11.9	.457	.400	.500	0.2	0.7	0.9	1	5	0.4	0.0	1.2	1.5	4.5
2015	NYL	3	0	8.5	.385	.000	1.000	0.0	1.3	1.3	0.	3	1.3	0.0	1.3	0.7	4.7
Career		20	0	11.4	.446	.300	.625	0.2	0.8	1.0	1	.4	0.6	0.0	1.3	1.4	4.5
YEAR-BY-	YEAR TOT	ALS															
SEASON	TEAM	G	GS	MIN	FGM-A	3PM	-A	FTM-A	OREB	DREB	REB	AST	STL	BLK	T0	PF	PTS
2015	ATL	17	0	203	32 - 70	6 - 1	15	6 - 12	4	12	16	26	8	0	21	26	76
2015	NYL	3	0	26	5 - 13	0 -	5	4 - 4	0	4	4	1	4	0	4	2	14
Career		20	0	228	37 - 83	6-2	20	10 - 16	4	16	20	27	12	0	25	28	90
CAREER P	LAYOFF A	VERAG	ES														
SEASON	TEAM	G	GS	MPG	FG%	3P%	FT%	OREB	DREB	RPG	A	PG	SPG	BPG	T0	PF	PPG
2015	NYL	1	0	4.0	.000	.000	.000	0.0	0.0	0.0	0.	0	0.0	0.0	0.0	2.0	0.0
Career		2	0	3.6	.500	.000	.000	0.0	0.0	0.0	0.	0	0.0	0.0	1.0	1.0	1.0
CAREER P	LAYOFF 1	OTALS															
CAREER P <u>SEASON</u>	LAYOFF 1 TEAM	OTALS G	GS	MIN	FGM-A	3PM	-A	FTM-A	OREB	DREB	REB	AST	STL	BLK	TO	PF	PTS
				MIN 4	FGM-A 0 - 1	3PM 0 - 0		FTM-A 0 - 0	OREB 0	DREB 0	REB 0	AST 0	STL 0	BLK 0	TO 0	PF 2	PTS



TRANSACTIONS: Signed on March 9, 2015

CAREER HIGHLIGHTS: Joins the Liberty from the Los Angeles Sparks... Drafted third overall by the Minnesota Lynx in 2008... Named to the All-Rookie Team in 2008 and also honored as the Sixth Woman of the Year as she averaged a career-best 15.7 ppg. . . Won a WNBA title with Minnesota in 2011... Has 290-career 3-point field goals, hitting a career-best 58 3-pointers in 2012... Named the 2008 Wade Trophy Winner (National Player of the Year) at Stanford.... Named a four-time WBCA All-American, at the time just the seventh player in Division I history to do so four times.

2015 SEASON: Started at point guard and played 11 minutes in the season opening win over Atlanta (6/5)... Had 6 points and 2 assists, knocking down New York's only three at Washington (6/6)... Torched Chicago for 15 points in a Liberty road win, coming off the bench to go a perfect 5-of-5 from 3-point range, scoring in double figures for the first time in 2015 (6/30)... Drained a 3-pointer to finish with 3 points in nine minutes in a win over San Antonio (7/15)... Logged a season-high 22 minutes, finishing with 11 points and a season-best 4 assists with 2 steals in a win over Seattle (8/2)... Nailed a pair of 3-pointers to finish with 6 points in 10 minutes in a win at Connecticut (8/14)... Hit 2-of-3 3-point field goal attempts to finish with 8 points and 2 assists against Tulsa (8/15)... Knocked down 2 3-pointers for a 3rd-straight game, to score 8 points while matching a season-high of 5 rebounds in a win at San Antonio (8/19)... Scored 5 points with a 3-pointer in a win over Minnesota (8/28)... Provided huge spark off the bench, coming in to nail all 4 3-point attempts to finish with 12 points, playing to a +17 in 18 minutes, swiping two steals in a closeout win over Washington in the Eastern Conference Semifinals (9/22).

SEASON HIGHS ..15 at Chicago (6/30/15) PTS... FGM5 at Chicago (6/30/15) 3FGM5 at Chicago (6/30/15) REB53x, last at San Antonio (8/19/15) AST. ..4.....vs. Seattle (8/2/15)23x, last at Indiana (9/13/15) STI BLK.....13x, last at Connecticut (8/29/15) MIN22vs. Seattle (8/2/15)

CAREER HIGHS

PTS	27	at Houston (7/17/08)
FGM	94	x, last at Los Angeles (8/25/13)
3FGM	6	2x, last vs. New York (9/1/13)
REB	82	x, last at Los Angeles (8/25/13)
AST	12	vs. Phoenix (5/31/08)
STL	6	2x, last at Atlanta (6/30/09)
BLK	2	2x, last vs. Tulsa (8/14/11)
MIN	41	2x, last at Los Angeles (8/25/13)

PLAYOFF HIGHS

PTS	. 14vs. Phoenix (9/22/11)
FGM	. 5vs. Phoenix (9/22/11)
3FGM	. 42x, last vs. Washington (9/22/15)
REB	. 5at Atlanta (10/7/11)
AST	. 3 2x, last at Indiana (10/19/12)
STL	. 3at Washington (9/20/15)
BLK	. 1at Atlanta (10/7/11)
MIN	. 28vs. Phoenix (9/22/11)

2015 GAME-BY-GAME STATISTICS

Opponent	Date	MIN	FGM	FGA	FG%	3PM	3PA	3 P %	FTM	FTA	FT%	OR	DR	REB	AST	STL	BLK	TO	PF	PTS	+/
vs. Chicago	5.22			DNP																	
ATLANTA	5.27	13:57	0	4	.000	0	2	.000	2	2	1.000	0	1	1	0	1	0	0	1	2	-
@ Minnesota	6.1	21:23	3	4	.750	1	2	.500	1	2	.500	0	2	2	1	1	0	2	3	8	-
REGULAR SEAS	ON																				
ATLANTA	6.5	11:17	0	2	.000	0	1	.000	0	0	.000	0	2	2	0	0	0	1	0	0	-
@ Washington	6.6	20:59	2	3	.667	1	2	.500	1	1	1.000	0	1	1	2	1	1	0	1	6	4
INDIANA	6.9	12:49	0	0	.000	0	0	.000	0	0	.000	0	0	0	1	0	0	0	1	0	
PHOENIX	6.11	10:51	0	2	.000	0	2	.000	0	0	.000	0	2	2	1	0	0	2	0	0	-
WASHINGTON	6.14	12:31	0	3	.000	0	2	.000	0	0	.000	0	0	0	2	0	0	2	2	0	-
INDIANA	6.19	7:57	1	2	.500	0	0	.000	0	0	.000	0	1	1	1	1	0	0	0	2	-1
@ Atlanta	6.21	15:11	0	1	.000	0	1	.000	0	0	.000	0	0	0	0	0	0	1	1	0	-
@ Tulsa	6.26	14:43	0	1	.000	0	0	.000	2	2	1.00	0	1	1	1	0	0	1	1	2	1
LOS ANGELES	6.28	5:42	0	1	.000	0	0	.000	0	0	.000	0	0	0	0	0	0	1	3	0	2
@ Chicago	6.30	17:36	5	7	.714	5	5	1.000	0	0	.000	0	1	1	0	0	0	2	1	15	1
@ Washington	7.9	7:54	0	0	.000	0	0	.000	2	2	1.000	1	1	2	0	0	0	0	1	2	(
@ Atlanta	7.12			DNP																	
SAN ANTONIO	7.15	8:49	1	2	.500	1	2	.500	0	0	.000	0	1	1	0	0	0	1	0	3	1
CONNECTICUT	7.16	7:03	0	1	.000	0	1	.000	0	0	.000	0	1	1	0	0	0	0	0	0	1
@ Phoenix	7.18	10:28	0	4	.000	0	1	.000	0	0	.000	0	2	2	0	1	0	0	0	0	-
@ Seattle	7.21			DNP																	
@ Los Angeles	7.22	15:36	0	4	.000	0	3	.000	0	2	.000	1	4	5	1	0	0	1	2	0	(
@ Indiana	7.29	7:29	0	0	.000	0	0	.000	0	0	.000	1	1	2	0	2	0	2	0	0	-
SEATTLE	8.2	21:57	3	8	.375	2	5	.400	2	2	1.000	0	4	4	4	2	0	0	2	10	7
@ Chicago	8.7	13:37	1	5	.200	0	0	.000	0	0	.000	0	2	2	1	0	1	2	1	2	3
CHICAGO	8.11	12:07	1	2	.500	1	2	.500	0	0	.000	1	4	5	0	0	0	1	1	3	8
@ Connecticut	8.14	9:51	2	5	.400	2	3	.667	0	0	.000	0	1	1	1	1	0	0	3	6	4
TULSA	8.15	17:24	2	4	.500	2	3	.667	2	5	.400	0	0	0	2	0	0	0	3	8	7
@ San Antonio	8.19	23:09	2	4	.500	2	3	.667	2	2	1.000	0	5	5	2	1	0	2	3	8	1
ATLANTA	8.21	9:43	0	0	.000	0	0	.000	0	0	.000	0	0	0	0	0	0	1	2	0	-
@ Indiana	8.23	15:11	1	2	.500	1	1	1.000	0	0	.000	0	3	3	0	1	0	0	2	3	5
MINNESOTA	8.28	8:51	2	3	.667	1	2	.500	0	0	.000	0	1	1	3	0	0	0	2	5	-
@ Connecticut	8.29	13:05	0	2	.000	0	1	.000	0	0	.000	0	2	2	1	0	1	1	2	0	-
ATLANTA	9.1	13:13	0	4	.000	0	3	.000	0	0	.000	0	4	4	0	1	0	3	0	0	3
CHICAGO	9.3	13:52	1	2	.500	0	1	.000	1	2	.500	1	2	3	0	0	0	0	1	3	-1
@ Minnesota	9.6	13:59	1	4	.250	1	1	1.000	0	0	.000	1	2	3	0	0	0	3	3	3	-
CONNECTICUT	9.9	8:14	0	0	.000	0	0	.000	0	0	.000	1	1	2	0	0	0	0	1	0	-1
WASHINGTON	9.11	15:37	3	4	.750	1	2	.500	1	1	1.000	0	2	2	1	0	0	2	0	8	-
@ Indiana	9.13	16:04	0	6	.000	0	4	.000	0	0	.000	0	2	2	2	2	0	3	3	0	-
EASTERN CONF	ERENCE	SEMIFIN	ALS																		
WASHINGTON	9.18	8:36	0	3	.000	0	2	.000	0	0	.000	0	2	2	0	0	0	0	2	0	_
at Washington	9.20	12:01	0	1	.000	0	1	.000	0	0	.000	0	0	0	1	3	0	1	3	0	7
WASHINGTON	9.22	18:03	4	4	1.000	4	4	1.000	0	0	.000	2	0	2	2	2	0	1	3	12	1
EASTERN CONF	FRFNCF	FINALS																			
INDIANA	9.23	20:10	0	1	.000	0	1	.000	0	0	.000	0	3	3	2	0	0	3	5	0	1
at Indiana	9.25	20.10	v		.000	0		.000	U	U	.000	v	5	5	2	v	U	5	5	0	

#2 CANDICE WIGGINS GUARD • 5-11 • 8TH SEASON • STANFORD



YEAR-BY-	YEAR AVE	RAGES															
SEASON	TEAM	G	GS	MPG	FG%	3 P %	FT%	OREB	DREB	RP	G A	PG	SPG	BPG	T0	PF	PPG
2008	MIN	30	1	27.5	.403	.306	.817	1.3	1.9	3.2	3.	.0	1.8	0.2	1.9	3.8	15.7
2009	MIN	34	34	29.9	.375	.321	.893	0.9	2.1	2.9	2.	.6	1.2	0.2	2.3	2.9	13.1
2010	MIN	8	7	29.8	.405	.457	.967	0.9	1.9	2.8	2.	.1	1.7	0.0	2.3	2.6	13.8
2011	MIN	34	0	17.1	.386	.395	.625	0.2	1.7	1.9	1.	.5	0.5	0.2	0.8	1.7	5.9
2012	MIN	34	1	21.8	.360	.397	.865	0.3	1.8	2.1	2.	.0	0.7	0.1	1.7	2.0	6.8
2013	TUL	32	31	27.4	.363	.363	.792	0.8	2.0	2.9			1.2	0.2	1.8	2.9	10.1
2014	LAS	17	0	14.0	.188	.250	.800	0.5	0.7	1.2		.9	0.7	0.1	0.5	1.8	1.6
2015	NYL	32	2	12.9	.318	.392	.684	0.2	1.7	1.9	0.	.8	0.4	0.0	1.0	1.3	2.8
Career		221	76	22.3	.371	.363	.833	0.6	1.8	2.4	1	.9	1.0	0.1	1.6	2.4	8.6
YEAR-BY-	YEAR TOT	ALS															
SEASON	TEAM	G	GS	MIN	FGM-A	3PN	M-A	FTM-A	OREB	DREB	REB	AST	STL	BLK	TO	PF	PTS
2008	MIN	30	1	824	137 - 340			161 - 197	39	58	97	90	54	7	57	113	472
2009	MIN	34	34	1017	135 - 360			134 - 150	30	70	100	88	41	7	81	99	446
2010	MIN	8	7	238	30 - 74	21 -		29 - 30	7	15	22	17	14	0	19	21	110
2011	MIN	34	0	582	68 - 176	49 -	124	15 - 24	6	57	63	50	18	7	30	59	200
2012	MIN	34	1	741	71 - 197	58 -	146	32 - 37	11	62	73	67	24	4	61	67	232
2013	TUL	32	31	876	103 - 284	i 57 -	157	61 - 77	27	65	92	63	39	7	59	93	324
2014	LAS	17	0	237	9 - 48	6 -	24	4 - 5	8	12	20	16	12	3	10	31	28
2015	NYL	32	2	413	28 - 88	20 -	- 51	13 - 19	7	53	60	26	13	3	32	42	89
Career		221	76	4928	581 - 156	7 290-	- 800	449 - 539	135	392	527	417	215	38	349	525	1901
CAREER P	Ι ΔΥΩΕΕ Δ	VERAG	FS														
SEASON	TEAM	G	GS	MPG	FG%	3 P %	FT%	OREB	DREB	RPO	G AI	PG	SPG	BPG	TO	PF	PPG
2011	MIN	8	0	16.0	.345	.348	.667	0.1	1.5	1.6	1.		0.2	0.1	1.13	1.50	4.0
2012	MIN	9	0	14.0	.160	.235	1.000		0.9	1.0	1.		0.6	0.0	1.11	1.22	1.6
2014	LAS	2	0	7.5	.000	.000	.000	0.0	0.5	0.5	0.		0.5	0.0	0.00	1.00	0.0
2015	NYL	3	0	13.0	.500	.571	.000	0.7	0.7	1.3	1.		1.7	0.0	0.7	2.7	4.0
Career		23	0	14.3	.273	.320	.750	0.2	1.1	1.3	1.	1	0.6	0.0	1.0	1.7	2.5
YEAR-BY-																	
SEASON	TEAM	G	GS	MIN	FGM-A	3PN	4-0	FTM-A	OREB	DREB	REB	AST	STL	BLK	TO	PF	PTS
2011	MIN	8	0	128	10-29	<u> </u>		4-6	1	12	13	10	2	1	9	12	32
2011	MIN	9	0	126	4-25	4-1		2-2	1	8	9	10	5	0	10	11	32 14
2012	LAS	2	0	120	0-3	-1-		0-0	0	1	9 1	0	J 1	0	0	2	0
2014	NYL	2	0	39	4 - 8	4 -		0-0	2	2	4	3	5	0	2	8	12
Career		23	0	328	18 - 66	16 -		6-8	4	26	30	25	13	1	24	38	58
Ganeer		2.5	-0	5/20	-10-00		30	-0-0-		20	-50	-25				-50	30



TRANSACTIONS: Signed on Feb 2, 2015.

CAREER HIGHLIGHTS: Started every game in 2009 and 2010 and earned WNBA All-Defensive First Team honors in 2009, 2010, 2011 and 2013... Four-Time WNBA All-Defensive Team...WNBA champion (2010, Seattle)...Ranks 14th all-time with 1,127-career assists...Three-time Big Ten Defensive Player of the Year. Averaged a Big Ten-leading 19.3 points per game her senior year. . . First Team USBWA All-American (2005). . . . Topped the 250 games-played plateau with the Storm July 1, 2012 at Connecticut...Reached 200 steals in her WNBA career vs. San Antonio on July 21, 2011...Shot 58.8 percent from the field in 2005...Played her 300th career game on Sept. 14, 2013, vs. Tulsa...Is the only player in the WNBA to have competed in 32 games for nine consecutive seasons for the same team (Seattle).

2015 SEASON: Scored 14 points while dishing out a game-high 5 assists in a win over Atlanta in the season opener... The game against Atlanta was her first playing for a team other than Seattle in her now 11-year WNBA career. . . Scored 10 points, going 6-for-6 at the line, with a pair of assists at Washington (6/6)... Scored 12 points, was 2-of-2 from 3-point range, handed out 5 assists vs. Indiana (6/9)... Led New York offensively, shooting 5-of-6 to score 12 points against Indiana (6/19)... Led New York with 5 assists but also committed 7 turnovers at Tulsa (6/26)... Filled up the stat sheet with 12 points, a season-high 7 assists and 7 rebounds in a win over Los Angeles (6/28)... Had 10 points and 4 assists in a road win at Chicago (6/30)... Hit 2 free throws with 3.1 seconds remaining to force overtime and finished with 12 points (5-7 FG) in a win at Washington (7/9)... Tied for the team lead with 5 assists in a win over San Antonio (7/15)... Team best 5 assists in addition to scoring 4 points in a win over Connecticut (7/16)... Scored 12 points (6-12 FG) while leading the Liberty in rebounding (6) and assists (5) in a comeback win at Seattle (7/21)... Scored 13 points (5-11 FG) with 3 assists at Indiana (7/29)... Finished with 9 points, tied for the team lead with 4 assists and had 2 steals in a win over Chicago (8/11)... A Liberty season-high 9 assists, also scoring 7 points in a win at Connecticut (8/14)... Game-high 6 assists in a win over Atlanta (8/21)... Impressive stat line of 9 points, 7 rebounds and 6 assists at Indiana (8/23)... Dished out 6 assists for a 3rd-straight game, also scoring 7 points with 2 steals in a win over Minnesota (8/28)... Scored a season-high 16 points (7-10 FG, 2-3 3FG) to go along with 7 assists in a win at Minnesota (9/6)... Posted 11 points with 4 assists in a win over Connecticut (9/9)... Tallied 13 points (5-10 FG) with 3 assists in game one of the Eastern Conference Semifinals against Washington (9/18)... Had 6 points with a game-high 6 assists in a win at Washington in the Eastern Conference Semifinals (9/20)... Led the Liberty with 5 assists to go along with 9 points in a closeout win over Washington in the Eastern Conference Semifinals (9/22).

SEASON HIGHS	2015 GAME-BY PRESEASON	-GAME S	TATISTIC	5																		
PTS 16at Minnesota (9/6/15)	Opponent	Date	MIN	FGM	FGA	FG%	3PM	3PA	3 P %	FTM	FTA	FT%	OR	DR	REB	AST	STL	BLK	T0	PF	PTS	+/-
FGM 7 at Minnesota (9/6/15)	vs. Chicago	5.22	15:05	2	3	.667	0	1	.000	1	1	1.000	0	1	1	2	1	0	1	1	5	-13
3FGM	ATLANTA	5.27	14:30	2	6	.333	0	1	.000	0	0	.000	1	3	4	5	0	0	2	2	4	4
REB	@ Minnesota	6.1	22:21	4	6	.667	1	2	.500	2	2	1.000	0	4	4	4	0	1	3	4	11	2
AST 9 at Connecticut (8/14/15)	REGULAR SEAS	ON																				
STL	ATLANTA	6.5	32:25	4	8	.500	1	2	.500	5	7	.714	1	2	3	5	0	0	0	4	14	0
BLK 1	@ Washington	6.6	23:03	2	4	.500	0	0	.000	6	6	1.000	1	4	5	2	1	0	3	3	10	-12
MIN	INDIANA	6.9	21:15	4	6	.667	2	2	1.000	2	3	.667	1	2	3	5	0	0	0	1	12	15
	PHOENIX	6.11	24:22	2	4	.500	0	0	.000	2	2	1.000	0	0	0	2	0	0	4	2	6	15
CAREER HIGHS	WASHINGTON INDIANA	6.14 6.19	23:40 23:47	2 5	5 6	.400 .833	0 1	0 1	.000 1.000	0	0	.000 1.000	2 0	2	4	3 0	2	1	2 5	0 5	4 12	-24 -6
	@ Atlanta	6.21	12:49	2	3	.667	0	0	.000	0	0	.000	1	2	2	2	1	0	3	2	4	-0
PTS 25 2x, last vs. Atlanta (8/29/09)	@ Tulsa	6.26	30:50	2	6	.333	0	0	.000	3	3	1.000	0	4	4	5	0	0	7	1	7	-20
FGM 10 vs. Atlanta (8/29/09)	LOS ANGELES	6.28	27:23	4	6	.667	1	2	.500	3	4	.750	1	6	7	7	0	0	3	1	12	8
3FGM 3 2x, last vs. Los Angeles (8/28/11)	@ Chicago	6.30	26:45	4	8	.500	1	2	.500	1	1	1.000	0	1	1	4	2	0	3	5	10	-6
REB 9at Phoenix (5/22/10)	@ Washington	7.9	32:11	5	7	.714	0	1	.000	2	2	1.000	0	3	3	2	0	0	3	3	12	2
AST 12 vs. San Antonio (6/29/10)	@ Atlanta	7.12	26:17	2	6	.333	0	1	.000	3	3	1.000	2	3	5	4	2	0	4	4	7	-9
STL 5 2x, last vs. Phoenix (8/16/12)	SAN ANTONIO	7.15	15:12	1	4	.250	0	2	.000	0	0	.000	0	0	0	5	1	0	2	0	2	-2
BLK 3vs. Sacramento (7/9/09)	CONNECTICUT	7.16	25:01	2	6	.333	0	0	.000	0	1	.000	0	1	1	5	1	0	4	2	4	10
MIN	@ Phoenix	7.18	24:43	1	5	.200	0	0	.000	1	1	1.000	1	1	2	1	2	0	0	3	3	8
	@ Seattle	7.21	29:28	6	12	.500	0	0	.000	0	1	.000	1	5	6	5	0	0	2	3	12	6
PLAYOFF HIGHS	@ Los Angeles	7.22	13:14 27:45	0 5	3 11	.000	0	0	.000. .000.	2	2	1.000	0	0	0	0	0	0	1	0	2 13	2
	@ Indiana SEATTLE	7.29 8.2	26:16	0	3	.455 .000	0	0	.000	3	4	1.000 .750	1	1	2	5	1	0	2	2	3	19
PTS 21vs. Phoenix (9/15/11)	@ Chicago	8.7	25:22	1	3	.333	0	1	.000	2	2	1.000	0	2	2	1	2	0	1	1	4	11
FGM	CHICAGO	8.11	23:04	4	8	.500	1	3	.333	0	0	.000	1	2	3	4	2	0	1	1	9	14
3FGM	@ Connecticut	8.14	28:32	2	5	.400	0	0	.000	3	3	1.000	0	1	1	9	1	0	0	2	7	11
REB 7 vs. Los Angeles (9/21/08)	TULSA	8.15	9:01	1	1	1.000	0	0	.000	0	0	.000	0	0	0	1	0	0	2	2	2	-7
AST	@ San Antonio	8.19	20:13	2	4	.500	0	1	.000	2	2	1.000	0	1	1	1	0	0	1	1	6	8
STL 5 vs. Atlanta (9/14/10)	ATLANTA	8.21	28:51	0	7	.000	0	1	.000	2	2	1.000	1	1	2	б	1	0	2	2	2	9
BLK 1 3x, last at Phoenix (9/17/11)	@ Indiana	8.23	31:51	4	12	.333	1	3	.333	0	0	.000	3	4	7	6	0	0	1	2	9	2
MIN	MINNESOTA	8.28	24:53	3	6	.500	0	1	.000	1	1	1.000	0	3	3	6	2	0	4	2	7	13
	@ Connecticut	8.29	18:34	2	5	.400	1	2	.500	1	2	.500	0	1	1	2	1	0	2	1	6	4
	ATLANTA CHICAGO	9.1 9.3	32:35 16:55	1	6 6	.167 .333	0	1 0	.000 .000	7 3	9 4	.778 .750	2	1 0	3 1	4	0	0	1 2	0	9 7	5 -5
	@ Minnesota	9.5 9.6	24:49	7	10	.333	2	3	.667	0	4	.000	0	3	3	7	2	0	1	3	7 16	-5
	CONNECTICUT	9.9	29:11	4	10	.400	1	3	.333	2	2	1.000	0	1	1	4	0	0	3	1	11	26
	WASHINGTON	9.11	10:00	0	6	.000	0	0	.000	0	0	.000	0	1	1	0	0	0	2	1	0	-14
	@ Indiana	9.13	15:02	3	10	.300	0	0	.000	0	0	.000	1	1	2	1	2	0	0	3	6	7
	EASTERN CONF																					
	WASHINGTON	9.18	41:24	5	10	.500	1	2	.500	2	4	.500	0	3	3	3	0	0	2	1	13	4
	at Washington	9.20	23:11	3	5	.600	0	0	.000	0	0	.000	0	3	3	6	2	0	0	1	6	19
	WASHINGTON	9.22	31:09	4	9	.444	0	1	.000	1	1	1.000	1	2	3	5	1	0	1	2	9	-1
	EASTERN CONF	ERENCE	FINALS																			
	INDIANA	9.23	13:15	1	1	1.000	0	0	.000	0	0	.000	1	1	2	2	1	0	2	4	2	8
	at Indiana	9.27																				



UNCS

SEASON	TEAM	G	GS	MPG	FG%	3P%	FT%	OREB	DREB	RPG	APG	SPG	BPG	TO	PF	PPG
2005	SEA	34	8	15.5	.462	.000	.667	0.6	1.1	1.7	1.6	0.5	0.0	1.1	1.8	3.6
2006	SEA	33	0	15.4	.353	.143	.844	0.6	1.2	1.8	1.2	0.3	0.0	1.6	1.6	3.8
2007	SEA	34	5	16.1	.400	.273	.846	0.5	0.8	1.3	2.0	0.9	0.0	1.6	1.6	4.1
2008	SEA	34	14	23.8	.432	.167	.787	0.9	2.5	3.4	2.5	0.9	0.2	2.2	2.8	7.9
2009	SEA	33	33	32.5	.463	.267	.906	1.3	2.2	3.5	3.9	1.5	0.3	2.5	3.6	12.2
2010	SEA	34	34	29.1	.410	.4110	.844	0.8	2.5	3.3	4.5	1.2	0.2	2.0	3.2	9.2
2011	SEA	33	32	28.9	.492	.367	.897	0.8	2.5	3.2	2.9	1.2	0.0	2.7	2.9	10.1
2012	SEA	32	32	29.8	.373	.192	.859	0.7	2.3	3.0	4.4	1.1	0.1	2.6	2.8	7.9
2013	SEA	34	34	30.9	.440	.283	.855	0.9	2.9	3.7	4.1	1.1	0.2	2.8	2.6	11.9
2014	SEA	29	29	25.5	.417	.278	.795	0.5	1.9	2.3	3.6	0.9	0.1	2.1	2.6	8.0
2015	NYL	34	34	23.7	.420	.364	.845	0.6	1.7	2.4	3.5	0.8	0.0	2.1	2.0	7.4
Career		364	255	24.6	.428	.293	.844	0.7	2.0	2.7	3.1	1.0	0.1	2.2	2.5	7.8

YEAR-BY-	/EAR TOT	ALS														
SEASON	TEAM	G	GS	MIN	FGM-A	3PM-A	FTM-A	OREB	DREB	REB	AST	STL	BLK	TO	PF	PTS
2005	SEA	34	8	528	49 - 106	0 - 1	24 - 36	20	37	57	53	18	3	40	60	122
2006	SEA	33	0	507	42 - 119	2 - 14	38 - 45	19	41	60	41	11	2	53	53	124
2007	SEA	34	5	547	50 - 125	6 - 22	33 - 39	17	26	43	69	31	2	55	56	139
2008	SEA	34	14	808	108 - 250	4 - 24	48 - 61	32	84	116	84	31	8	78	94	268
2009	SEA	33	33	1072	150 - 324	8 - 30	96 - 106	44	73	117	129	50	10	85	119	404
2010	SEA	34	34	988	107 - 261	23 - 56	76 - 90	27	85	112	154	41	9	71	110	313
2011	SEA	33	32	953	118 - 240	18 - 49	78 - 87	25	81	106	97	40	1	90	97	332
2012	SEA	32	32	953	88 - 236	10 - 52	67 - 78	23	74	97	140	38	4	85	88	253
2013	SEA	34	34	1050	146 - 332	13 - 46	100 - 117	29	98	127	138	38	7	98	90	405
2014	SEA	29	29	740	80 - 192	5 - 18	66 - 83	14	54	68	103	27	4	61	75	231
2015	NYL	34	34	805	89 - 212	12 - 33	60 - 71	22	59	81	119	28	3	73	68	250
Career		364	255	8951	1027 - 2397	101 - 345	686 - 813	272	712	984	1127	353	53	789	910	2841

CAREER P	LAYOFF A	VERAC	ES													
SEASON	TEAM	G	GS	MPG	FG%	3 P %	FT%	OREB	DREB	RPG	APG	SPG	BPG	T0	PF	PPG
2005	SEA	3	0	12.7	.200	.000	1.000	0.3	1.3	1.7	2.3	1.0	0.0	0.67	2.00	3.0
2006	SEA	2	0	5.5	.000	.000	.000	0.0	0.0	0.0	0.5	0.0	0.0	1.00	0.50	0.0
2007	SEA	2	0	21.0	.467	.000	1.000	2.5	0.0	2.5	2.5	0.5	0.5	3.00	3.00	9.0
2008	SEA	3	3	34.3	.412	.500	.750	1.3	4.3	5.7	2.7	2.0	0.0	3.67	3.33	13.7
2009	SEA	3	3	32.7	.342	.250	1.000	3.0	2.3	5.3	5.3	1.7	0.0	3.00	4.00	11.7
2010	SEA	7	7	28.7	.446	.357	.571	0.4	2.1	2.6	2.9	1.3	0.1	2.71	2.86	9.6
2011	SEA	3	3	28.0	.588	.600	.833	1.0	3.0	4.0	2.3	1.7	0.3	3.00	3.67	18.7
2012	SEA	3	3	37.3	.462	.400	.889	1.0	2.7	3.7	6.0	1.0	0.0	2.33	2.00	11.3
2013	SEA	2	2	35.0	.583	.333	.000	0.5	1.5	2.0	3.0	2.0	0.0	3.00	4.00	14.5
2015	NYL	3	3	32.0	.500	.333	.600	0.3	2.7	3.0	4.7	1.0	0.0	1.0	1.3	9.3
Career		32	25	27.2	.458	.386	.771	1.0	2.1	3.1	3.3	1.3	0.1	2.4	2.8	10.0

YEAR-BY-	YEAR TOT	ALS														
SEASON	TEAM	G	GS	MIN	FGM-A	3PM-A	FTM-A	OREB	DREB	REB	AST	STL	BLK	TO	PF	PTS
2005	SEA	3	0	38	1-5	0-0	7-7	1	4	5	7	3	0	2	6	9
2006	SEA	2	0	12	0-3	0-1	0-0	0	0	0	1	0	0	2	1	0
2007	SEA	2	0	42	7-15	0-2	4-4	5	0	5	5	1	1	6	6	18
2008	SEA	3	3	103	14-34	1-2	12-16	4	13	17	8	6	0	11	10	41
2009	SEA	3	3	98	13-38	1-4	8-8	9	7	16	16	5	0	9	12	35
2010	SEA	7	7	201	25-56	5-14	12-21	3	15	18	20	9	1	19	20	67
2011	SEA	3	3	84	20-34	6-10	10-12	3	9	12	7	5	1	9	11	56
2012	SEA	3	3	112	12-26	2-5	8-9	3	8	11	18	3	0	7	6	34
2013	SEA	2	2	70	14-24	1-3	0-1	1	3	4	6	4	0	6	8	29
2015	NYL	3	3	96	12 - 24	1-3	3 - 5	1	8	9	14	3	0	3	4	28
Career		32	25	869	119 - 260	17 - 44	64 - 83	31	68	99	104	40	3	76	88	319

NEW YORK LIBERTY ALL-TIME PLAYOFF RESULTS

Date	Site	W-L, Score	High Scorer Liberty	Opponents	High Rebounder Liberty	Opponents
1997 Semifinal vs. Phoe Aug. 28	e nix, Won 1-0 @ Phoenix	W, 59-41	Lobo-16	Gillom-9	Hampton-14	Gillom-7
1997 WNBA Finals vs. H e Aug. 30	wuston, Eliminated 0-1 @ Houston	L, 52-65	Hampton-13	Cooper-25	Hampton-13	Jackson-11
1999 Eastern Conferenc	e Semfinals vs. Charlotte, Won 2	-1				
Aug. 27	@ Charlotte	L, 67-78	Robinson-17	Mapp-16 Staley-16 Stinson-16	Wicks-6 Robinson-6	Bullett-11
Aug. 29	@ New York	W, 74-70	Weatherspoon-19	Stinson-22	Hampton-10	Stinson-6
Aug. 30	@ New York	W, 69-54	Robinson-18	Stinson-24	Hampton-11	Mapp-6
1999 WNBA Finals vs. He	@ New York	1 60 72	Withorson 19	Cooper 20	Hampton 11	Jackson-8
Sept. 2 Sept. 4	@ Houston	L, 60-73 W, 68-67	Witherspoon-18 Robinson-21	Cooper-29 Thompson-15	Hampton-11 Hampton-9	Swoopes-5
Sept. 5	@ Houston	L, 47-59	Wicks-11	Cooper-24	Wicks-9	Jackson-11
500.5	(e nousion	2, 17 55			med 2	
2000 Eastern Conferenc	e Semfinals vs. Washington, Wo	n 2-0				
Aug. 12	@ Washington	W, 72-63	Johnson-20	Bullett-22	Phillips-7	Holdsclaw-8
Aug. 14	@ New York	W, 78-57	Phillips-20 Hammon-19	Holdsclaw-12 Aldridge-12	Phillips-10	Bullet-8 Aldridge-4
	e Finals vs. Cleveland, Won 2-1 @ Cleveland	L, 43-56	Dhilling 11	Brown-18	Phillips-6	Melvin-9
Aug. 17 Aug. 20	@ New York	L, 43-56 W, 51-45	Phillips-11 Hammon-13	Jones-18	Phillips-6	Jones-12
Aug. 21	@ New York	W, 81-67	Whitmore-19	Jones-13 Serio-13	Wicks-7	Melvin-9
2000 WNBA Finals vs. H						
Aug. 24	@ New York	L, 52-59	Phillips-24	Cooper-20	Phillips-15	Thompson-8
Aug. 26	@ Houston	L, 73-79	Phillips-20	Swoopes-31	Phillips-7	Swoopes-8 Thompson-8
	e Semfinals vs. Miami, Won 2-1 @ Miami	W, 62-46	Johnson-18	Riley-12	Phillips-13	Sam-5
Aug. 17 Aug. 19	@ New York	vv, 02-40 L, 50-53	Robinson-13	Sam-17	Phillips-15	Baranova-5 Black-8
Aug. 21	@ New York	W, 72-61	Johnson-22	Baranova-18 Brondello-18	Johnson-7	Riley-9
2001 Eastern Conferenc	e Finals vs. Charlotte, Eliminate	d 1.7				
Aug. 24	@ Charlotte	W, 61-57	Phillips-14	Staley-14	Phillips-6	Stinson-7
Aug. 26	@ New York	L, 53-62	Johnson-16	Staley-18 Stinson-18	Phillips-7	Smith-9
Aug. 27	@ New York	L, 44-48	Johnson-13	Staley-17	Robinson-6	Stinson-8
2002 Factors Conforme	e Semfinals vs. Indiana, Won 2-1	1				
Aug. 16	@ Indiana	L, 55-73	Whitmore-18	Catchings-29	Hammon-5	Scott-Richard-
son-14	2	,				
Aug. 18	@ New York	W, 84-65	Whitmore-24	Catchings-20	Whitmore-6	Catchings-14
Aug. 20	@ New York	W, 75-60	Johnson-19	McCray-14	Johnson-7	Scott-Richardson-9
	e Finals vs. Washington, Won 2-				5 N 5	
Aug. 22	@ Washington	L, 74-79	Phillips-21	Holdsclaw-20	Four Players-5	Holdsclaw-9
Aug. 24	@ New York	W, 96-79	Whitmore-23 Phillips-23	Luz-16	Phillips-6	Page-5
Aug. 25	@ New York	W, 64-57	Johnson-19	Holdsclaw-19	Phillips-11	Holdsclaw-8
	os Angeles, Eliminated 0-2					
Aug. 29 Aug. 31	@ New York @ Los Angeles	L, 63-71 L, 66-69	Hammon-18 Whitmore-17	Mabika-20 Leslie/Johnson-17	Weatherspoon-7 Phillips-8	Byears-11 Byears-11
2004 Eastern Conferenc	e Semfinals vs. Detroit, Won 2-1					
Sept. 24	@ Detroit	W, 75-62	Baranova- 17	Nolan-20	Johnson-7	Ford-14
Sept. 26	@ New York	L, 66-76	Frett-20	Ford-21	Baranova-7	
Sept. 28	@ New York	W, 66-64	Hammon-20	Nolan-16	Baranova-6	Ford-9 Farris-9

2015 WNBA PLAYOFFS: EASTERN CONFERENCE FINALS VS. INDIANA FEVER

NEW YORK LIBERTY ALL-TIME PLAYOFF RESULTS

Date	Site	W-L, Score	High Scor Liberty	er Opponents	High Rebounder Liberty	Opponents
2004 Factors Co	nference Finals vs. Connecticut,	Fliminated 0-2	·		·	
Oct. 1	@ New York	L, 51-61	Robinson-17	Sales-15	Baranova-11	McWilliams-Frankin-10 Palmer - 10
0ct. 3	@ Connecticut	L, 57-60	Johnson-19	McWilliams-Franklin-	-18 Baranova-6	McWilliams-Franklin-9
	nference Semfinals vs. Indiana,	Eliminated 0-2				
Aug. 30	@ New York	L, 51-63	Johnson-17	Catchings-19	Baranova-7	Catchings-12
Sept. 1	@ Indiana	L, 50-58	Hammon-14	Catchings-19	Hammon-5	Catchings-12
2007 Eastern Cor	nference Semfinals vs. Detroit, l	Eliminated 1-2				
Aug. 24	@ New York	W, 73-51	Christon- 16	Nolan- 16	Christon- 15	Pierson- 8
Aug. 26	@ Detroit	L, 73-76	Christon - 19 McCarville- 19	Nolan- 16	Moore- 8 Kraayeveld-8	Pierson- 12
Aug. 28	@ Detroit	L, 70-71 OT	Kraayeveld- 16	Nolan- 22	Jackson- 10	Ford- 10
2008 Eastern Coi	nference Semfinals vs. Connecti	cut, Won 2-1				
Sept. 18	@ New York	W, 63-72	Christon- 19	Whitmore- 16	Kraayeveld -10	Jones- 6 Whitmore- 6
Sept. 20	@ Connecticut	L, 70-73	Moore- 16	Jones- 16	Larkins- 5 McCarville- 5 Kraayeveld- 5	Whitmore- 6
Sept. 22	@ Connecticut	W, 66-62	Carson- 15	Whalen- 19	McCarville- 7	Jones- 11
2008 Eastern Coi	nference Finals vs. Detroit, Elim	inated 1-2				
Sept. 26	@ New York	W, 56-60	McCarville- 17	Nolan- 22	Christon- 11	McWilliams-Franklin - 7 Hornbuckle- 7
Sept. 28	@ Detroit	L, 55-64	Christon- 16	Nolan- 22	Kraayeveld- 9	McWilliams-Franklin- 11
Sept. 29	@ Detroit	L, 73-75	McCarville- 21	Nolan- 21	Kraayeveld- 8	McWilliams-Franklin- 8
2010 Eastern Coi	nference Semfinals vs. Indiana,	Won 2-1				
Aug. 26	@ New York	W, 85-73	Pondexter - 28	Catchings - 18	McWilliams-Franklin - 10	Davenport - 8
Aug. 29	@ Indiana	L, 67-75	Pondexter - 24	Catchings - 17	McCarville - 11	Catchings - 13
Sept. 1	@ New York	W, 77-74	Pondexter - 30	Douglas - 24	McWilliams-Franklin - 11	Cathcings - 6
2010 Eastern Coi	nference Finals vs. Atlanta, Elim	inated 0-2				
Sept. 5	@ New York	L, 75-81	Pondexter - 24	McCoughtry - 21	McWilliams-Franklin- 11	Lyttle- 13
Sept. 7	@ Atlanta	L, 93-105	Pondexter- 36	McCoughtry- 42	McWilliams-Franklin-6	De Souza - 6
2011 Fastern Cou	nference Semifinals vs. Indiana,	Fliminated 2-1				
Sept. 15	@ Indiana	L, 74-72	Pondexter - 18	Douglas - 25	Powell - 8	Sutton-Brown-7
Sept. 17	@ New York	W, 87-72	Powell - 19	Douglas - 20	Powell -5 Pondexter - 5 Vaughn - 5	Catchings - 9
Sept. 19	@ Indiana	L, 72-62	Powell - 19	Douglas - 21	Vaughn - 7	Catchings - 8
	nference Semifinals vs. Connect	-				
Sept. 27	@ Connecticut	L 60-65	Pondexter- 14	Charles- 17	Pierson - 9	Jones-9
Sept. 29	@ New York	L62-75	Pondexter- 20	Charles- 25	Vaughn - 9	Charles - 14
2015 Eastern Cor	nference Semifinals vs. Washing					
Sept. 18	@ New York	L 83-86 (20T)	Prince - 26	Latta - 15	Swords - 9 Stokes - 9	Meesseman - 10
Sept. 20	@ Washington	W 86-68	Charles - 22	Hill - 19	Stokes - 7	Meesseman - 5
Sept. 22	@ New York	W 79-74	Charles - 22	Latta - 18	Stokes - 13	Vaughn - 9
2015 Eastern Co	nference Finals vs. Indiana, New	v York Leads 1-0				
Sept. 23	@ New York	W 84-67	Stokes - 21	Johnson - 12	Charles - 7	Zellous - 5
Sept. 27	@ Indiana					
All_Time Play	off Docord					

All-Time Playoff Record Home: 19-12 Road: 8-20

Total: 27-32

NEW YORK LIBERTY ALL-TIME PLAYOFF RESULTS - BY YEAR

1997		
Overall Record		Conference Finish: 2nd
	noenix: Won 1-0	W 50 41
08/28 WNRA Finals (F	@ Phoenix	W, 59-41
WNBA Finals (E 08/30	@ Houston	L, 52-65
06/30		L, J2-0J
1999		
Overall Recor	d: 18-14	Conference Finish: 1st
First Round vs.	Charlotte: Won 2-	1
08/27	@ Charlotte	L, 67-78
08/29	New York	W, 74-70
08/30	New York	W, 69-54
	. Houston: Elimin	
09/02		W, 73-60
	@ Houston	
09/05	@ Houston	L, 47-59
2000		
Overall Record	d: 20-12	Conference Finish: 1st
	Washington: Won	
08/12	@ Washington	,
08/14	New York	W, 57-78
	als vs. Cleveland: V	
08/17	@ Cleveland	
08/20	New York	W, 51-45
08/21	New York	W, 81-67
	. Houston: Elimina	
08/24	New York	L, 52-59
08/26	@ Houston	L, 73-79
2001		
Overall Record	1. 11 11	
		Conference Finish: 2nd
First Round vs.	Miami: Won 2-1	
First Round vs. 08/17	Miami: Won 2-1 @ Miami	W, 62-46
First Round vs. 08/17 08/19	Miami: Won 2-1 @ Miami New York	W, 62-46 L, 50-53
First Round vs. 08/17 08/19 08/21	Miami: Won 2-1 @ Miami New York New York	W, 62-46 L, 50-53 W, 72-61
First Round vs. 08/17 08/19 08/21 Conference Fina	Miami: Won 2-1 @ Miami New York New York als vs. Charlotte: El	W, 62-46 L, 50-53 W, 72-61 iminated 1-2
First Round vs. 08/17 08/19 08/21 Conference Fina 08/24	Miami: Won 2-1 @ Miami New York New York als vs. Charlotte: El @ Charlotte	W, 62-46 L, 50-53 W, 72-61 iminated 1-2 W, 61-57
First Round vs. 08/17 08/19 08/21 Conference Fina 08/24 08/26	Miami: Won 2-1 @ Miami New York New York als vs. Charlotte: El @ Charlotte New York	W, 62-46 L, 50-53 W, 72-61 iminated 1-2 W, 61-57 L, 62-53
First Round vs. 08/17 08/19 08/21 Conference Fina 08/24	Miami: Won 2-1 @ Miami New York New York als vs. Charlotte: El @ Charlotte	W, 62-46 L, 50-53 W, 72-61 iminated 1-2 W, 61-57
First Round vs. 08/17 08/19 08/21 Conference Fina 08/24 08/26 08/27 2002	Miami: Won 2-1 @ Miami New York New York als vs. Charlotte: El @ Charlotte New York New York	W, 62-46 L, 50-53 W, 72-61 iminated 1-2 W, 61-57 L, 62-53 L, 48-44
First Round vs. 08/17 08/19 08/21 Conference Fina 08/24 08/26 08/27 2002 Overall Recor	Miami: Won 2-1 @ Miami New York New York als vs. Charlotte: El @ Charlotte New York New York New York d: 18-14	W, 62-46 L, 50-53 W, 72-61 iminated 1-2 W, 61-57 L, 62-53
First Round vs. 08/17 08/19 08/21 Conference Fina 08/24 08/26 08/27 2002 0verall Recor First Round vs.	Miami: Won 2-1 @ Miami New York New York als vs. Charlotte: El @ Charlotte New York New York New York d: 18-14 Indiana: Won 2-1	W, 62-46 L, 50-53 W, 72-61 liminated 1-2 W, 61-57 L, 62-53 L, 48-44 Conference Finish: 1st
First Round vs. 08/17 08/19 08/21 Conference Fina 08/24 08/26 08/27 2002 0verall Recor First Round vs. 08/16	Miami: Won 2-1 @ Miami New York New York als vs. Charlotte: El @ Charlotte New York New York Mew York d: 18-14 Indiana: Won 2-1 @ Indiana	W, 62-46 L, 50-53 W, 72-61 liminated 1-2 W, 61-57 L, 62-53 L, 48-44 Conference Finish: 1st L, 55-73
First Round vs. 08/17 08/19 08/21 Conference Fina 08/24 08/26 08/27 2002 0verall Recor First Round vs. 08/16 08/18	Miami: Won 2-1 @ Miami New York New York als vs. Charlotte: El @ Charlotte New York New York d: 18-14 Indiana: Won 2-1 @ Indiana New York	W, 62-46 L, 50-53 W, 72-61 liminated 1-2 W, 61-57 L, 62-53 L, 48-44 Conference Finish: 1st L, 55-73 W, 84-65
First Round vs. 08/17 08/19 08/21 Conference Fina 08/24 08/26 08/27 2002 0verall Recor First Round vs. 08/16 08/18 08/20	Miami: Won 2-1 @ Miami New York New York als vs. Charlotte: El @ Charlotte New York New York d: 18-14 Indiana: Won 2-1 @ Indiana New York New York	W, 62-46 L, 50-53 W, 72-61 liminated 1-2 W, 61-57 L, 62-53 L, 48-44 Conference Finish: 1st L, 55-73 W, 84-65 W, 75-60
First Round vs. 08/17 08/19 08/21 Conference Fina 08/24 08/26 08/27 2002 0verall Recor First Round vs. 08/16 08/18 08/20 Conference Fina	Miami: Won 2-1 @ Miami New York New York als vs. Charlotte: El @ Charlotte New York New York d: 18-14 Indiana: Won 2-1 @ Indiana New York New York als vs. Washington	W, 62-46 L, 50-53 W, 72-61 iminated 1-2 W, 61-57 L, 62-53 L, 48-44 Conference Finish: 1st L, 55-73 W, 84-65 W, 75-60 : Won 2-1
First Round vs. 08/17 08/19 08/21 Conference Fina 08/24 08/26 08/27 2002 Overall Recorr First Round vs. 08/16 08/18 08/20 Conference Fina 08/22	Miami: Won 2-1 @ Miami New York New York als vs. Charlotte: El @ Charlotte New York New York d: 18-14 Indiana: Won 2-1 @ Indiana New York New York als vs. Washington @ Washington	W, 62-46 L, 50-53 W, 72-61 iminated 1-2 W, 61-57 L, 62-53 L, 48-44 Conference Finish: 1st L, 55-73 W, 84-65 W, 75-60 : Won 2-1 L, 74-79
First Round vs. 08/17 08/19 08/21 Conference Fina 08/24 08/26 08/27 2002 Overall Recorr First Round vs. 08/16 08/18 08/20 Conference Fina 08/22 08/24	Miami: Won 2-1 @ Miami New York New York als vs. Charlotte: El @ Charlotte New York New York Mew York New York als vs. Washington @ Washington New York	W, 62-46 L, 50-53 W, 72-61 iminated 1-2 W, 61-57 L, 62-53 L, 48-44 Conference Finish: 1st L, 55-73 W, 84-65 W, 75-60 : Won 2-1 L, 74-79 W, 96-79
First Round vs. 08/17 08/19 08/21 Conference Fina 08/24 08/26 08/27 2002 0verall Recor First Round vs. 08/16 08/18 08/20 Conference Fina 08/22 08/24 08/25	Miami: Won 2-1 @ Miami New York New York als vs. Charlotte: El @ Charlotte New York New York d: 18-14 Indiana: Won 2-1 @ Indiana New York New York als vs. Washington @ Washington New York New York	W, 62-46 L, 50-53 W, 72-61 iminated 1-2 W, 61-57 L, 62-53 L, 48-44 Conference Finish: 1st L, 55-73 W, 84-65 W, 75-60 : Won 2-1 L, 74-79 W, 96-79 W, 64-57
First Round vs. 08/17 08/19 08/21 Conference Fina 08/24 08/26 08/27 2002 0verall Recor First Round vs. 08/16 08/18 08/20 Conference Fina 08/22 08/24 08/25 WNBA Finals vs	Miami: Won 2-1 @ Miami New York New York als vs. Charlotte: El @ Charlotte New York New York Mew York New York New York New York als vs. Washington New York New York New York S. Los Angeles: Elin	W, 62-46 L, 50-53 W, 72-61 iminated 1-2 W, 61-57 L, 62-53 L, 48-44 Conference Finish: 1st L, 55-73 W, 84-65 W, 75-60 : Won 2-1 L, 74-79 W, 96-79 W, 64-57 ninated 0-2
First Round vs. 08/17 08/19 08/21 Conference Fina 08/24 08/26 08/27 2002 0verall Recor First Round vs. 08/16 08/18 08/20 Conference Fina 08/22 08/24 08/25	Miami: Won 2-1 @ Miami New York New York als vs. Charlotte: El @ Charlotte New York New York d: 18-14 Indiana: Won 2-1 @ Indiana New York New York als vs. Washington @ Washington New York New York	W, 62-46 L, 50-53 W, 72-61 iminated 1-2 W, 61-57 L, 62-53 L, 48-44 Conference Finish: 1st L, 55-73 W, 84-65 W, 75-60 : Won 2-1 L, 74-79 W, 96-79 W, 64-57 ninated 0-2 L, 71-63
First Round vs. 08/17 08/19 08/21 Conference Fina 08/24 08/26 08/27 2002 Overall Recor First Round vs. 08/16 08/18 08/20 Conference Fina 08/20 Conference Fina 08/22 08/24 08/25 WNBA Finals vs 08/29 08/31	Miami: Won 2-1 @ Miami New York New York als vs. Charlotte: El @ Charlotte New York New York d: 18-14 Indiana: Won 2-1 @ Indiana New York New York New York New York New York New York S. Los Angeles: Elin New York	W, 62-46 L, 50-53 W, 72-61 iminated 1-2 W, 61-57 L, 62-53 L, 48-44 Conference Finish: 1st L, 55-73 W, 84-65 W, 75-60 : Won 2-1 L, 74-79 W, 96-79 W, 64-57 ninated 0-2 L, 71-63
First Round vs. 08/17 08/19 08/21 Conference Fina 08/24 08/26 08/27 2002 0verall Recor First Round vs. 08/16 08/18 08/20 Conference Fina 08/22 08/24 08/22 08/24 08/25 WNBA Finals vs 08/29 08/31	Miami: Won 2-1 @ Miami New York New York als vs. Charlotte: El @ Charlotte New York d: 18-14 Indiana: Won 2-1 @ Indiana New York als vs. Washington @ Washington New York s. Los Angeles: Elim New York @ Los Angeles I	W, 62-46 L, 50-53 W, 72-61 iminated 1-2 W, 61-57 L, 62-53 L, 48-44 Conference Finish: 1st L, 55-73 W, 84-65 W, 75-60 : Won 2-1 L, 74-79 W, 96-79 W, 64-57 ninated 0-2 L, 71-63 , 69-66
First Round vs. 08/17 08/19 08/21 Conference Fina 08/24 08/26 08/27 2002 Overall Recor First Round vs. 08/16 08/18 08/20 Conference Fina 08/22 08/24 08/25 WNBA Finals vs 08/29 08/31 2004 Overall Recorr	Miami: Won 2-1 @ Miami New York New York als vs. Charlotte: El @ Charlotte New York New York d: 18-14 Indiana: Won 2-1 @ Indiana New York New York New York New York New York New York New York Los Angeles: Elin New York @ Los Angeles I d: 18-16	W, 62-46 L, 50-53 W, 72-61 iminated 1-2 W, 61-57 L, 62-53 L, 48-44 Conference Finish: 1st L, 55-73 W, 84-65 W, 75-60 : Won 2-1 L, 74-79 W, 64-57 minated 0-2 L, 71-63 , 69-66 Conference Finish: 2nd
First Round vs. 08/17 08/19 08/21 Conference Fina 08/24 08/26 08/27 2002 Overall Recor First Round vs. 08/16 08/18 08/20 Conference Fina 08/22 08/24 08/25 WNBA Finals vs 08/29 08/31 2004 Overall Recor First Round vs.	Miami: Won 2-1 @ Miami New York New York als vs. Charlotte: El @ Charlotte New York New York d: 18-14 Indiana: Won 2-1 @ Indiana New York New York New York New York New York New York New York New York Los Angeles: Elin New York @ Los Angeles I d: 18-16 Detroit Shock: Woo	W, 62-46 L, 50-53 W, 72-61 iminated 1-2 W, 61-57 L, 62-53 L, 48-44 Conference Finish: 1st L, 55-73 W, 84-65 W, 75-60 : Won 2-1 L, 74-79 W, 64-57 inated 0-2 L, 71-63 , 69-66 Conference Finish: 2nd n 2-1
First Round vs. 08/17 08/19 08/21 Conference Fina 08/24 08/26 08/27 2002 Overall Recor First Round vs. 08/16 08/18 08/20 Conference Fina 08/22 08/24 08/25 WMBA Finals vs 08/29 08/31 2004 Overall Recor First Round vs. 09/24	Miami: Won 2-1 @ Miami New York New York Als vs. Charlotte: El @ Charlotte New York New York d: 18-14 Indiana: Won 2-1 @ Indiana New York New York New York New York New York New York New York New York New York Mew Yo	W, 62-46 L, 50-53 W, 72-61 iminated 1-2 W, 61-57 L, 62-53 L, 48-44 Conference Finish: 1st L, 55-73 W, 84-65 W, 75-60 : Won 2-1 L, 74-79 W, 64-57 inated 0-2 L, 71-63 , 69-66 Conference Finish: 2nd n 2-1 W, 75-62
First Round vs. 08/17 08/19 08/21 Conference Fina 08/24 08/26 08/27 2002 Overall Recorr First Round vs. 08/16 08/18 08/20 Conference Fina 08/22 08/24 08/25 WNBA Finals vs 08/29 08/31 2004 Overall Recorr First Round vs. 09/24 09/26	Miami: Won 2-1 @ Miami New York New York als vs. Charlotte: El @ Charlotte New York New York dt 18-14 Indiana: Won 2-1 @ Indiana New York New York New York New York New York New York New York New York New York New York & Los Angeles: Elin New York @ Los Angeles: I dt 18-16 Detroit Shock: Woi @ Detroit New York	W, 62-46 L, 50-53 W, 72-61 iminated 1-2 W, 61-57 L, 62-53 L, 48-44 Conference Finish: 1st L, 55-73 W, 84-65 W, 75-60 : Won 2-1 L, 74-79 W, 96-79 W, 96-57 ninated 0-2 L, 71-63 ., 69-66 Conference Finish: 2nd n 2-1 W, 75-62 L, 66-76
First Round vs. 08/17 08/19 08/21 Conference Fina 08/24 08/26 08/27 2002 Overall Record First Round vs. 08/16 08/18 08/20 Conference Fina 08/22 08/24 08/25 WNBA Finals vs 08/29 08/31 2004 Overall Record First Round vs. 09/24 09/26 09/28	Miami: Won 2-1 @ Miami New York New York Als vs. Charlotte: El @ Charlotte New York New York d: 18-14 Indiana: Won 2-1 @ Indiana New York New York New York New York New York New York New York New York New York Mew Yo	W, 62-46 L, 50-53 W, 72-61 iminated 1-2 W, 61-57 L, 62-53 L, 48-44 Conference Finish: 1st L, 55-73 W, 84-65 W, 75-60 : Won 2-1 L, 74-79 W, 96-79 W, 64-57 ninated 0-2 L, 71-63 , 69-66 Conference Finish: 2nd n 2-1 W, 75-62 L, 66-76 W, 66-64
First Round vs. 08/17 08/19 08/21 Conference Fina 08/24 08/26 08/27 2002 Overall Record First Round vs. 08/16 08/18 08/20 Conference Fina 08/22 08/24 08/25 WNBA Finals vs 08/29 08/31 2004 Overall Record First Round vs. 09/24 09/26 09/28	Miami: Won 2-1 @ Miami New York New York als vs. Charlotte: El @ Charlotte New York New York d: 18-14 Indiana: Won 2-1 @ Indiana New York New York New York New York New York New York New York New York New York New York @ Los Angeles: Elin New York @ Los Angeles: Elin New York @ Los Angeles: Wo @ Detroit New York New York New York New York New York	W, 62-46 L, 50-53 W, 72-61 iminated 1-2 W, 61-57 L, 62-53 L, 48-44 Conference Finish: 1st L, 55-73 W, 84-65 W, 75-60 : Won 2-1 L, 74-79 W, 96-79 W, 64-57 ninated 0-2 L, 71-63 , 69-66 Conference Finish: 2nd n 2-1 W, 75-62 L, 66-76 W, 66-64

@ Connecticut L, 57-60

2

	vs. Indiana: Eliminate	
08/30	New York	L, 51-63
09/01	@ Indiana	L, 50-58
2007		
Overall Red	cord: 16-18	Conference Finish: 4th
First Round	vs. Detroit: Eliminate	d 1-2
08/24	New York	W, 73-51
08/26	@ Detroit	L, 73-76
08/28	@ Detroit	L, 70-71, OT
2008		
	cord: 19-15	Conference Finish: 3rd
	vs. Connecticut: Won	2-1
09/18	New York	W, 72-63
09/20	@ Connecticut	,
09/22	@ Connecticut	
	Finals vs. Detroit: Elin	1
09/26	New York	W, 60-56
09/28	@ Detroit	L, 55-64
09/28	@ Detroit	L, 75-73
57127	@ Delloit	-,,,,,,
2010 Overall Rea	ord: 22 12	Conforance Finish. 2-1
Overall Ree		Conference Finish: 2nd
	vs. Indiana: Won 2-1	W 05 72
08/26	New York	W, 85-73
08/29	@Indiana	L, 75-67
09/01	New York	W, 77-74
	Finals vs. Atlanta: Elir	
09/05	New York	L, 81-75
09/07	@Atlanta	L, 105-93
2011		
	cord: 19-15	Conference Finish: 4th
	vs. Indiana Fever: Elir	
09/15	@Indiana	L, 74-72
09/17	New York	W, 87-72
09/19	@Indiana	L, 72-62
2012		
	cord: 15-19	Conference Finish: 4th
	vs. Connecticut: Elim	
09/27	@Connecticut	,
09/29	New York	L, 75-62
2015		
Overall Ree		Conference Finish: 1st
	vs. Washington: Won	2-1
09/18	New York	L, 83-86 (20T)
	@ Washington	W, 86-68
09/20	New York	W, 79-74
09/22	Finals vs. Indiana: Lea	ads 1-0
09/20 09/22 Conference I 09/23	Finals vs. Indiana: Lea New York	ads 1-0 W, 84-67

10/03

NEW YORK LIBERTY ALL-TIME PLAYOFF RESULTS - BY OPPONENT

Atlanta Dre	am: 0-2	
2010 Conference Fi	inals: Eliminated 0-2	
09/05	New York	L, 81-75
09/07	@Atlanta	L, 105-93
Charlotte S 1999	ting: 3-3	
First Round:	Won 2-1	
08/27	@ Charlotte	L, 67-78
08/29 08/30	New York New York	W, 74-70 W, 69-54
08/30 2001	New fork	W, 09-54
	nals: Eliminated 1-2	
08/24	@ Charlotte	W, 61-57
08/26	New York	L, 62-53
08/27	New York	L, 48-44
Cleveland F	lockers: 2-1	
2000	nals: Won 2-1	
08/17	@ Cleveland	L, 43-56
08/20	New York	W, 51-45
08/21	New York	W, 81-67
Connecticu	t Sun: 2-5	
2004 Conference Ei	inals: Eliminated 0-2	
10/01	New York	L, 51-61
10/03	@ Connecticut	L, 57-60
2008	-	,
First Round:	Won 2-1	
09/18	New York	W, 72-63
09/20	@ Connecticut	L, 70-73
09/22 2012	@ Connecticut	W, 66-62
	Eliminated 0-2	
09/27	@Connecticut	L, 65-60
09/29	New York	L, 75-62
D		
Detroit Sho 2004	ck: 4-5	
First Round:	Won 2-1	
09/24	@ Detroit	W, 75-62
09/26	New York	L, 66-76
09/28	New York	W, 66-64
2007		
First Round v 08/24	s. Detroit: Eliminated New York	7-2 W, 73-51
08/24	@ Detroit	L, 73-76
08/28	@ Detroit	L, 70-71, OT
2008		, , , , ,
Conference Fi	inals: Eliminated 1-2	
09/26	New York	W, 60-56
09/28	@ Detroit	L, 55-64
09/29	@ Detroit	L, 75-73
Houston Co 1997	mets: 1-5	
	: Eliminated 0-1	
08/30	@ Houston	L, 52-65
1999 WNPA Einale	· Eliminated 1 2	
WNBA Finals 09/02	: <i>Eliminated 1-2</i> New York	W, 73-60
09/02 09/04	@ Houston	w, 73-60 L, 67-68
09/05	@ Houston	L, 47-59
2000		
WNBA Finals	: Eliminated 0-2	
08/24	New York	L, 52-59
08/26	@ Houston	L, 73-79

Indiana Fev 2002	er: 6-6	
First Round: V	Von 2-1	
08/16	@ Indiana	L, 55-73
08/18	New York	W, 84-65
08/20	New York	W, 75-60
2005		
First Round: E	liminated 0-2	
08/30	New York	L, 51-63
09/01	@ Indiana	L, 50-58
2010		
First Round: V	Von 2-1	
08/26	New York	W, 85-73
08/29	@Indiana	L, 75-67
09/01	New York	W, 77-74
2011		
First Round: E	liminated 1-2	
09/15	@Indiana	L, 74-72
09/17	New York	W, 87-72
09/19	@Indiana	L, 72-62
2015		
Conference Fir	nals: Lead 1-0	
09/23	New York	W, 84-67
09/27	@ Indiana	
Los Angeles 2002	-	
WNBA Finals:	Eliminated 0-2	
	New York	L, 71-63
08/31	@ Los Angeles	L, 69-66
Miami Sol: 2 2001	-1	
First Round: V	Von 2-1	
08/17	@ Miami	W, 62-46
08/19	New York	L, 50-53
08/21	New York	W, 72-61
Phoenix Me 1997	rcury: 1-0	
WNBA Semifi	nal: Won 1-0	
08/28	@ Phoenix	W, 59-41
2000	Mystics: 6-2	
First Round: W		W 72 (2
08/12	@ Washington	W, 72-63
08/14	New York	W, 57-78
2002		
Conference Fir		
08/22	@ Washington	L, 74-79
08/24	New York	W, 96-79
08/25	New York	W, 64-57
2015		
	mifinals: Won 2-1	
09/18	New York	L, 83-86 (20T)
09/20	@ Washington	W, 86-68
09/22	New York	W, 79-74

NEW YORK LIBERTY INDIVIDUAL PLAYOFF RECORDS

Most Minutes Played 45, Tina Charles, vs. Washington, 9/18/15, Game One, 2015 Conference Semifinals Liberty defeated by Washington 86-83 (20T).

Most Points 26, Epiphanny Prince vs. Washington, 09/18/15, Game One, 2015 Conference Semifinals Liberty defeated by Washington 86-83 (20T).

Most Points by Opponent 31, Sheryl Swoopes, @ Houston, 8/26/00 vs. Houston, Game Two, 2000 WNBA Finals Liberty defeated by Houston 79-73.

Most Field Goals 11, Tari Phillips, vs. Washington, 8/24/02, Game Two, 2000 Conference Finals *Liberty beat Washington 96-79.* 11, Epiphanny Prince, 09/18/15, Game One, 2015 Conference Semifinals Liberty defeated by Washington 86-83 (20T).

Most Field Goals by Opponent 11, Tamika Catchings, Houston, 8/16/02, Game One, 2002 First Round, *Liberty defeated by Indiana, 55-73.*

Most Field Goal Attempts

27, Tina Charles, vs. Washington, 09/18/15, Game One, 2015 Conference Semifinals Liberty defeated by Washington 86-83 (20T).

Most Field Goal Attempts by Opponent 26, Deanna Nolan @ Detroit, 8/28/07, Game Three, 2007 First Round *Liberty defeated by Detroit 71-70.*

Most Three-Point Field Goals 5, Vickie Johnson, vs. Washington, 8/24/02, Game Two, 2002 Conference Finals Liberty beat Washington 96-79.

Most Three-Point Field Goals by Opponent

6, Dawn Staley @ Charlotte, 8/26/01 vs. Charlotte, Game Two, 2001 Conference Finals Liberty defeated by Charlotte 62-53.
6, Allison Feaster, @ Charlotte, 8/26/01 vs. Charlotte, Game Two, 2001 Conference Finals Liberty defeated by Charlotte 62-53.
6, Tayler Hill, @ Washington, 9/20/15 vs. Washington, Game Two, 2015 Conference Semifinals Liberty beat Washington 86-68

Most Three-Point Field Goal Attempts

11, Becky Hammon, vs. Detroit, 9/28/04 Game Three, 2004 First Round Liberty beat Detroit 66-64. 11, Crystal Robinson, vs. Detroit, 9/28/04, Game Three, 2004 First Round Liberty beat Detroit 66-64.

Most Three-Point Field Goal Attempts by Opponent

9, Kim Perrot, Houston, 8/30/97, Game One, 1997 WNBA Finals *Liberty defeated by Houston 65-52.*9, Katie Smith, @ Detroit, 8/28/07, Game Three, 2007 First Round *Liberty defeated by Detroit 71-70.*9, Kara Lawson @ Connecticut, 9/29/12, Game Two, 2012 Conference Semifinals, *Liberty defeated by Connecticut 75-62.*9, Ivory Latta, vs. Washington, 9/22/15, Game Three, 2015 Conference Semifinals,
Liberty beat Washington 79-74.

Most Free Throws Made 10, Sugar Rodgers, vs. Washington, 9/22/15, Game Three, 2015 Conference Semifinals Liberty beat Washington 79-74.

Most Free Throws Made by Opponent

13, Cynthia Cooper @ Houston, 9/5/99, Game Three, 1999 WNBA Finals, Liberty defeated by Houston 59-47.

Most Free Throws Attempts

10, Sugar Rodgers, vs. Washington, 9/22/15, Game Three, 2015 Conference Semifinals Liberty beat Washington 79-74.

Most Free Throws Attempts by Opponent

15 (2x), last Cynthia Cooper @ Houston, 9/5/99, Game Three, 1999 WNBA Finals Liberty defeated by Houston 59-47.

Most Rebounds

15 Shameka Christon, vs. Detroit, 8/24/07, Game One, 2007 First Round Liberty beat Detroit 73-51. 15, Tari Phillips, vs. Miami, 8/19/01, Game Two, 2001 First Round, Liberty defeated by Miami 53-50.

Most Rebounds by Opponent

14 (4x), last Tina Charles, @ Connecticut, 9/29/12, Game Two, 2012 Conference Semifinals Liberty defeated by Connecticut 75-62.

Most Assists

12, Teresa Weatherspoon, vs. Washington, 8/24/02, Game Two, 2002 Conference Finals Liberty beat Washington 96-79.

Most Assists by Opponent

11 (3x), last Nikki Teasley, @ Los Angeles, 8/31/02, Game Two, 2002 WNBA Finals Liberty defeated by Los Angeles 69-66.

Most Steals

6, Vickie Johnson, vs. Charlotte, 8/24/01, Game One, 2001 Conference Finals *Liberty beat Charlotte 61-57*.

Most Steals by Opponent

6, Elaine Powell, @ Detroit, 9/26/04, Game Two, 2004 First Round Liberty defeated by Detroit 76-66.

Most Turnovers

7, Teresa Weatherspoon, vs. Phoenix, 8/28/1997, Game One, 1997 First Round Liberty beat Phoenix 59-41.

Most Turnovers by Opponent

8, Olympia Scott-Richard @ Indiana, 8/20/02, Game Three, 2002 First Round Liberty beat Indiana 75-60.

Most Blocked Shots

4, Janel McCarville @ Connecticut, 9/22/08, Game Three, 2008 First Round, Liberty beat Connecticut 66-62;
4, Janel McCarville @ Detroit, 8/26/07, Game Two, 2007 First Round Liberty defeated by Detroit 76-73.

Most Blocked Shots by Opponent

5, Vicky Bullett, Washington, 8/12/00, Game One, 2000 First Round *Liberty beat Washington 72-63*.

NEW YORK LIBERTY TEAM PLAYOFF RECORDS

Most Points 96, 8/24/02, Conference Finals, Game Two. *Liberty defeated Washington, 96-79.*

Most Points, Opponent 86, 9/18/15, Conference Semifnals, Game One. Liberty defeated by Washington, 86-83 (20T).

Most Points, Both Teams 175, 8/24/02, Conference Finals, Game Two. Liberty defeated Washington, 96-79.

Most Field Goals 35, 8/24/02, Conference Finals, Game Two. Liberty defeated Washington, 96-79. 35, 9/20/15, Conference Semifinals, Game Two. Liberty defeated Washington, 86-68 35, 9/23/15, Conference Finals, Game On. Liberty defeated Indiana, 84-67

Most Field Goals, Opponent 30, 8/27/99, First Round, Game One. Liberty defeated at Charlotte, 78-67 30, 8/26/07, First Round, Game Two. Liberty defeated at Detroit, 76-73 30, 8/28/07 First Round, Game Three. Liberty defeated at Detroit, 71-70.

30, 9/18/15, Conference Semifnals, Game One. Liberty defeated by Washington, 86-83 (20T).

Most Field Goal Attempts 77, 9/27/12, Conference Semifinals, Game One. *Liberty defeated by Detroit, 65-60.*

Most Field Goal Attempts, Opponent 78, 9/18/15, Conference Semifnals, Game One. Liberty defeated by Washington, 86-83 (207).

Most Three-Point Field Goals 13, 9/20/08, Conference Semifinals, Game Two. *Liberty defeated by Connecticut, 73-70.*

Most Three-Point Field Goals, Opponent 12, 9/20/15, Conference Semifinals, Game Two. Liberty defeated Washington, 86-68.

Most Three-Point Field Goal Attempts 29, 9/20/08, Conference Semifinals, Game Two. Liberty defeated by Connecticut, 73-70. 29, 9/28/04, First Round, Game Three. Liberty defeated Detroit, 66-64.

Most Three-Point Field Goal Attempts, Opponent 22, 9/18/08, Conference Semifinals, Game One. Liberty defeated Connecticut, 72-63.

Most Free Throws Made 22, 8/25/02, Conference Finals, Game Three. *Liberty defeated Washington, 65-57*.

Most Free Throws Made, Opponent 32, 9/4/99, WNBA Finals, Game Two. *Liberty defeated Houston, 68-67.*

Most Free Throws Attempts 28, 8/31/02, WNBA Finals, Game Two. Liberty defeated at Los Angeles, 69-66.

Most Free Throws Attempts, Opponent 42, 9/4/99, WNBA Finals, Game Two. Liberty defeated Houston, 68-67.

Most Rebounds 44, 9/27/12, Conference Semifinals, Game One. *Liberty defeated by Connecticut, 65-60.*

Most Rebounds, Opponent 44, 9/27/12, Conference Semifinals, Game One. *Liberty defeated by Connecticut, 65-60.*

Most Assists 25, 8/21/00, Conference Finals, Game Three. *Liberty defeated Cleveland*, 81-67. Most Assists, Opponent: 23, 8/27/99, First Round, Game One. *Liberty defeated at Charlotte, 78-67.*

Most Steals 14, 8/20/00, Conference Finals, Game Two. *Liberty defeated Cleveland*, *51-45*.

Most Steals, Opponent 13, 9/26/04, First Round, Game Two. *Liberty defeated by Detroit, 76-66.*

Most Turnovers 19, 9/18/08, Conference Semifinals, Game One. Liberty defeated Connecticut, 72-63 19, 8/28/97, Conference Finals, Game One. Liberty defeated Phoenix, 59-41.

Most Turnovers, Opponent 20, 8/20/02, First Round, Game Three. *Liberty defeated Indiana, 75-60.*

Most Blocked Shots 8, 9/4/99, WNBA Finals, Game Two. *Liberty defeated Houston, 68-67.*

Most Blocked Shots, Opponent 7, 9/20/15, Conference Semifinals, Game Two. Liberty defeated Washington, 86-68.

Most Personal Fouls 28, 9/5/99, WNBA Finals, Game Three. *Liberty defeated at Houston, 59-47*.

Most Personal Fouls, Opponent 26, 9/18/15, Conference Semifnals, Game One. *Liberty defeated by Washington, 86-83 (20T).*

Fewest Points 43, 8/17/00, Conference Finals, Game One. *Liberty defeated at Cleveland, 56-43.*

Fewest Points, Opponent 41, 8/28/97, Conference Finals, Game One. *Liberty defeated Phoenix, 59-41.*

Fewest Points, Both Teams 92, 8/27/01, Conference Finals, Game Three. *Liberty defeated by Charlotte, 48-44.*

Fewest Field Goals 16, 8/17/00, Conference Finals, Game One. *Liberty defeated at Cleveland, 56-43.*

Fewest Field Goals, Opponent 14, 8/27/01, Conference Finals, Game Three. *Liberty defeated by Charlotte, 48-44.*

Fewest Field Goal Attempts 46, 8/30/05, First Round, Game One. *Liberty defeated by Indiana*, 63-51.

Fewest Field Goal Attempts, Opponent 45, 8/27/01, Conference Finals, Game Three. *Liberty defeated by Charlotte, 48-44.*

Fewest Free Throws Made 2, 9/28/08, Conference Finals, Game Two. *Liberty defeated by Detroit, 64-55.*

Fewest Free Throws Made, Opponent 4 (2x), last- 8/25/02, Conference Finals, Game Three. *Liberty defeated Washington, 64-57.*

Fewest Free Throws Attempts 5, 9/20/08, Conference Semi-Finals, Game Two. *Liberty defeated by Connecticut, 73-70.*

Fewest Free Throws Attempts, Opponent 7 (3x), last 8/25/02, Conference Finals, Game Three. Liberty defeated Washington, 64-57.

Fewest Rebounds 20, 8/30/05, First Round, Game One. Liberty defeated by Indiana, 63-51. Fewest Rebounds, Opponent 19 (2x), last 8/24/02, Conference Finals, Game Two. *Liberty defeated Washington, 96-79.*

Fewest Assists 9 (3x), last 9/28/08, Conference Finals, Game Two. *Liberty defeated by Detroit, 64-55.*

Fewest Assists, Opponent 6 (2x), last 9/5/99, Conference Finals, Game Three. *Liberty defeated at Houston, 59-47.*

Fewest Steals 2 (2x), last 9/1/05, First Round, Game Two. *Liberty defeated at Indiana, 58-50.*

Fewest Steals, Opponent 1, 8/18/02, First Round, Game Two. *Liberty defeated Indiana*, 84-65.

Fewest Turnovers 5, 8/27/99, First Round, Game One. *Liberty defeated at Charlotte, 78-67.*

Fewest Turnovers, Opponent 5, 8/30/05, First Round, Game One. *Liberty defeated at Indiana, 58-50.*

Fewest Blocked Shots 0 (4x), last 9/27/12, Conference Semifinals, Game One. *Liberty defeated by Connecticut, 65-60.*

Fewest Blocked Shots, Game, Opponent 0, 9/22/08, Conference Semifinals, Game Three. *Liberty defeated Connecticut, 66-62.* 0, 9/23/15, Conference Finals, Game One. *Liberty defeated Indiana, 84-67.*

Highest Three-Point Field Goal Percentage, (10+ Made) .448, 9/20/08, Conference Semifinals, Game Two. Liberty defeated by Connecticut, 73-70. New York shot 13-29 from three-point range.

Highest Three-Point Field Goal Percentage, Opponent (10+ Made): .571, 9/20/15, Conference Semifinals, Game Two. Liberty defeated Washington, 86-68. Washington shot 12-21 from three-point range.

Largest Margin of Victory 22, 8/24/07, First Round, Game One. *Liberty defeated Detroit 73-51*.

Largest Margin of Victory, Home 22, 8/24/07, First Round, Game One. *Liberty defeated Detroit, 73-51.*

Largest Margin of Victory, Road 18, 09/20/15, Conference Semifinals, Game Two. Liberty defeated Washington, 86-68.

Largest Margin of Defeat 18, 8/16/02, First Round, Game One. *Liberty defeated at Indiana, 73-55*.

Largest Margin of Defeat, Home 13, 9/2/99, WNBA Finals, Game One. Liberty defeated by Houston, 73-60; 13, 9/29/12, Conference Semifinals, Game Two. Liberty defeated by Connecticut 75-62.

Largest Margin of Defeat, Road 18, 8/16/02, First Round, Game One. *Liberty defeated at Indiana*, 73-55.



Tuesday, June 9 Friday, June 19

Wednesday July 29

Sunday, September 13

INDIANA FEVER

Overall Record: 20-14 Season Series: Indiana leads, 4-2 (H: 2-1; A: 0-3) All-Time Playoff History: Tied, 6-6



ALL-TIME SERIES RECORDS

Overall Record	Indiana leads, 39-22
Record at Home	
Record on the Road	
Liberty high points team	
Indiana high points team	
Liberty high points individual	40, Pondexter, 7/8/10
Indiana high points individual	32, 3x, Tamika Catchings

ALL-TIME PLAYOFF RESULTS

Overall Record	6-6
Record at Home	6-1
Record on the Road	0-5
Liberty High Points Team	
Fever High Points Team	
Liberty High Individual	
Fever High Individual	25, Douglas, 9/15/11

ALL TIME PLAYOFFS (6-6)

2015 REGULAR SEASON (1-4)

2002 - First Round: Won 2-	1	
08/16	at Indiana	L, 55-73
08/18	New York	W, 84-65
08/20	New York	W, 75-60
2005 - First Round: Elimina	ited 0-2	
08/30	New York	L, 51-63
09/01	at Indiana	L, 50-58
2010 - First Round: Won 2-	-1	
08/26	New York	W, 85-73
08/29	at Indiana	L, 75-67
09/01	New York	W, 77-74
2011 - First Round: Elimina	ted 1-2	
09/15	at Indiana	L,74-72
09/17	New York	W, 87-72
09/19	at Indiana	L, 72-62
2015 - Conference Finals: Le	eading 1-0	
09/23	New York	W, 84-67

vs. Indiana

vs. Indiana

at Indiana

at Indiana

at Indiana

2015 NEW YORK LIBERTY VS. INDIANA FEVER STATISTICS (1-4)

W, 86-79

L, 80-63

L, 84-72

L, 80-79

L, 76-81

						3-POINT				R	EBOU	NDS						
NO	PLAYER	GP-GS	MIN	FGM-FGA	FG%	FGM-FGA	FG%	FTM-FTA	FT%	OFF	DEF	TOT/AVG	AST	PF-DQ	STL	T0	BLK	PTS/AVG
31	Charles, T	5-5	144:27	31-63	.492	0-1	.000	12-18	.667	7	22	29/5.8	16	11-0	4	11	6	74/14.8
10	Prince, E	3-3	83:14	13-35	.371	2-12	.167	8-9	.889	0	6	6/2.0	10	4-0	7	7	1	36/12.0
30	Wright, T	5-5	119:40	21-45	.467	4-7	.571	6-7	.857	6	9	15/3.0	15	15-0	3	8	2	52/10.4
15	Boyd, B	4-2	78:48	11-27	.407	1-4	.250	10-15	.667	5	7	12/3.0	13	7-0	3	9	0	33/8.3
14	Rodgers, S	5-0	100:01	13-37	.351	5-20	.250	7-8	.875	3	7	10/2.0	9	12-0	4	6	2	38/7.6
17	Carson, E	5-2	95:14	11-29	.379	3-7	.429	10-10	1.000	3	7	10/2.0	4	3-0	4	7	1	35/7.0
41	Stokes, K	5-2	120:25	14-20	.700	0-1	.000	3-5	.600	8	17	25/5.0	2	16-1	1	6	7	31/6.2
32	Cash, S	5-3	92:18	9-24	.375	1-6	.167	12-15	.800	4	10	14/2.8	5	8-0	1	4	0	31/6.2
8	Swords, C	5-3	54:24	8-16	.500	0-0	.000	9-10	.900	4	10	14/2.8	5	18-0	1	4	2	25/5.0
3	Wheeler, E	1-0	4:42	2-4	.500	0-1	.000	0-0	.000	0	2	2/2.0	0	0-0	1	2	0	4/4.0
7	Warley-Talbert, A	5-0	47:17	4-9	.444	0-0	.000	4-6	.667	5	12	17/3.4	2	8-0	1	5	0	12/2.4
2	Wiggins, C	5-0	59:30	2-10	.200	1-5	.200	0-0	.000	1	7	8/1.6	4	6-0	6	5	0	5/1.0
	Team											36				3		
	New York Liberty	5-25	1000:00	139-319	.436	17-64	.266	81-103	.786	46	116	198/39.6	85	108-1	36	77	21	376/75.2
	Team											41				7		
	OPPONENTS	5-25	1000:00	132-310	.426	38-90	.422	102-120	.850	39	120	200/40.0	79	94-1	37	74	15	404/80.8

2015 INDIANA FEVER VS. NEW YORK LIBERTY STATISTICS (4-1)

						3-POINT				R	EBOU	NDS						
NO	PLAYER	GP-GS	MIN	FGM-FGA	FG%	FGM-FGA	FG%	FTM-FTA	FT%	OFF	DEF	TOT/AVG	AST	PF-DQ	STL	T0	BLK	PTS/AVG
1	Zellous, S	3-0	69:34	13-27	.481	3-7	.429	12-17	.706	1	7	8/2.7	5	6-0	3	6	1	41/13.7
42	Johnson, S	5-4	123:22	18-38	.474	6-13	.462	12-14	.857	5	18	23/4.6	13	5-0	2	8	1	54/10.8
8	Lucas, M	5-0	88:42	14-31	.452	10-22	.455	12-13	.923	1	5	6/1.2	6	5-0	4	3	1	50/10.0
12	Kizer, L	4-1	78:28	13-26	.500	0-0	.000	13-13	1.000	8	9	17/4.3	0	15-1	1	9	0	39/9.8
11	Achonwa, N	5-4	92:54	17-28	.607	0-0	.000	14-16	.875	5	11	16/3.2	2	13-0	5	7	4	48/9.6
24	Catchings, T	5-5	126:54	11-49	.224	2-13	.154	20-24	.833	5	27	32/6.4	7	13-0	6	6	6	44/8.8
20	January, B	5-5	125:23	15-33	.455	7-10	.700	6-7	.857	3	11	14/2.8	21	10-0	3	8	0	43/8.6
5	Clarendon, L	4-1	86:46	10-24	.417	4-6	.667	6-6	1.000	2	9	11/2.8	8	5-0	3	6	0	30/7.5
25	Coleman, M	5-5	108:20	12-37	.324	6-18	.333	5-6	.833	3	11	14/2.8	13	6-0	5	8	1	35/7.0
2	Larkins, E	2-0	50:58	5-6	.833	0-0	.000	2-4	.500	5	7	12/6.0	4	6-0	5	2	0	12/6.0
33	Howard, N	4-0	32:12	3-9	.333	0-0	.000	0-0	.000	1	4	5/1.3	0	8-0	0	4	1	6/1.5
32	Pohlen, J	3-0	14:51	1-2	.500	0-1	.000	0-0	.000	0	1	1/0.3	0	2-0	0	0	0	2/0.7
14	Butler, B	1-0	1:37	0-0	.000	0-0	.000	0-0	.000	0	0	0/0.0	0	0-0	0	0	0	0/0.0
	Team											41				7		
	Indiana Fever	5-25	1000:00	132-310	.426	38-90	.422	102-120	.850	39	120	200/40.0	79	94-1	37	74	15	404/80.8
	Team											36				3		
	OPPONENTS	5-25	1000:00	139-319	.436	17-64	.266	81-103	.786	46	116	198/39.6	85	108-1	36	77	21	376/75.2

6/9/2015 Madison Square Garden, New York, NY Officials: #24 Tony Dawkins, #39 Michael Price, #57 Donald Hudson

	cials: #24 Tony Dawki ITOR: Indiana Fever		39 Micha	ael Pr	ice, #	57 Do	onald I	Huds	on							e of Ga tenda		
	PLAYER	(0 0)	MIN	FG	FGA	3P	3PA	FT	FTA	OR	DR	тот	Α	PF	ST	то	BS	PTS
24	Tamika Catchings	F	21:59	4	9	1	2	4	4	0	7	7	2	3	1	1	1	13
25	Marissa Coleman	F	21:32	1	2	1	2	3	4	1	Ó	1	2	2	Ö	2	Ó	6
11	Natalie Achonwa	Ċ	22:04	5	11	Ó	0	3	4	3	1	4	0	3	1	4	Ō	13
5	Layshia Clarendon	Ĝ	28:24	5	9	2	3	2	2	1	4	5	2	3	2	1	Ō	14
20	Briann January	G	19:50	0	6	0	1	0	0	1	2	3	5	3	1	1	0	0
42	Shenise Johnson		23:53	3	7	3	4	4	4	1	2	3	2	0	0	2	0	13
12	Lynetta Kizer		19:30	3	7	0	0	7	7	3	3	6	0	3	0	2	0	13
33	Natasha Howard		15:00	2	5	0	0	0	0	0	1	1	0	4	0	0	1	4
32	Jeanette Pohlen		10:12	0	1	0	1	0	0	0	1	1	0	2	0	0	0	0
14	Briana Butler		1:37	0	0	0	0	0	0	0	0	0	0	0	0	0	0	0
8	Maggie Lucas		15:59	1	7	1	5	0	0	0	2	2	2	0	2	2	0	3
2	Erlana Larkins		DNP - C	Coach	's Dec	ision												
	TOTALS:			24	64	8	18	23	25	10	23	33	15	23	7	15	2	79
	PERCENTAGES:			3	7.5%	44	4.4%	9	2.0%	٦	M RE	B: 8		-	тот 1	O: 16	6 (24)	PTS)
NO	ME: NEW YORK LIBE PLAYER		MIN		FGA		3PA	FT	FTA	OR	DR		Α	PF	ST	то		PTS
31	Tina Charles	F	30:09	8	12	0	0	5	7	0	4	4	4	1	3	3	1	21
17	Essence Carson	F	23:40	5	8	3	3	1	1	0	1	1	1	1	1	0	0	14
41	Kiah Stokes	C	26:48	4	6	0	0	3	5	2	4	6	1	2	0	0	3	11
15	Brittany Boyd	G	26:25	3	7	0	0	2	2	0	1	1	5	2	0	4	0	8
30	Tanisha Wright	G	21:15	4	6	2	2	2	3	1	2	3	5	2	0	0	0	12
14	Sugar Rodgers		24:39	2	10	0	6	1	2	0	1	1	2	3	2	2	1	5
8	Carolyn Swords		8:59	1	4	0	0	4	4	1	3	4	0	3	1	1	2	6
7	Avery Warley-Talbert		5:29	0	0	0	0	1	2	2	2	4	1	0	0	1	0	1
32	Swin Cash		19:47	2	6	0	1	4	6	1	2	3	3	3	0	1	0	8
2	Candice Wiggins		12:49	0	0	0	0	0	0	0	0	0	1	1	0	0	0	0
9	Rebecca Allen		DND - K	(nee l	njury													
	TOTALS:			29	59	5	12	23	32	7	20	27	23	18	7	12	7	86
	PERCENTAGES:			49	9.2%	4	1.7%	7	1.9%	T	M REE	3: 13		-	тот 1	TO: 14	(16	PTS)
Fev	DRE BY PERIODS er ERTY	1 22 20		3 3 2 4 2	4 25 24		AL 79 86											
Tec	hnical Fouls - Individua Fever (1): White 1:26 LIBERTY: NONE																	
2nd	in the Pt. Fever 24 (1 Chance Pts. Fever 13 Pts. Fever 11 (3/7), LI	3 (2/8)	, LIBER	TY 11	(19/32 (4/5)	2)		Le	ggest ad Ch mes T	nange	s 7	r 6, Ll	BERT	Ƴ 14				

Copyright (c) 2015 NBA Properties, INC. All Rights Reserved

OFFICIAL SCORER'S REPORT FINAL BOX

6/19/2015 Madison Square Garden, New York, NY Officials: #21 Byron Jarrett, #35 Billy Smith, #45 Tom Mauer

	cials: #21 Byron Jarro ITOR: Indiana Fever		5 Billy Si	mith,	#45 T	om M	auer									e of Ga tenda		
	PLAYER	(0-4)	MIN	FG	FGA	3P	3PA	FT	FTA	OR	DR	тот	Α	PF	ST	то	BS	PTS
24	Tamika Catchings	F	25:46	0	10	0	1	0	0	0	8	8	2	2	0	0	0	0
25	Marissa Coleman	F	32:53	6	14	2	4	2	2	1	5	6	7	1	3	1	0	16
11 20	Natalie Achonwa Briann January	C G	23:10 29:52	1	5 6	0 1	0 1	3 0	4 0	0 0	3 5	3 5	0 1	4 5	0 1	1 4	2 0	5 9
20 42	Shenise Johnson	G	29.52	2	4	1	1	1	2	1	2	3	2	5 1	2	0	0	6
				_	-	•		-		-		-		-		•		-
12 8	Lynetta Kizer Maggie Lucas		18:11 25:39	4	7 12	0 5	0 8	4 4	4 5	1	1	2 2	0 2	6 1	1 0	2 0	0 0	12 23
5	Layshia Clarendon		23.39	2	7	1	2	2	2	0	Ö	0	3	Ö	0	1	ŏ	23 7
32	Jeanette Pohlen		0:41	1	1	ò	ō	ō	ō	ŏ	ŏ	ŏ	Ő	ŏ	ŏ	ò	ŏ	2
14	Briana Butler		NWT -			•	•	•	-	-	•	•	•	-	•	-	•	
33	Natasha Howard		NWT - L															
2	Erlana Larkins		NWT - F															
1	Shavonte Zellous		NWT - L															
	TOTALS:			27	66	10	17	16	19	4	25	29	17	20	7	9	2	80
	PERCENTAGES:			4	0.9%	58	8.8%	8	4.2%	T	M REE	B: 15			тот	TO: 1	2 (7 F	PTS)
	ME: NEW YORK LIB	EDTV	(2-2)															
	PLAYER		MIN	FG	FGA	3P	3PA	FT	FTA	OR	DR	тот	Α	PF	ST	то	BS	PTS
17	Essence Carson	F	23:39	1	6	0	1	0	0	2	3	5	0	0	1	2	0	2
31	Tina Charles	F	28:17	3	13	Ō	1	Ō	1	2	6	8	5	2	0	1	Ō	6
41	Kiah Stokes	С	26:10	2	2	0	0	0	0	2	6	8	1	2	0	1	0	4
15	Brittany Boyd	G	25:52	4	11	1	3	2	2	3	2	5	2	4	2	2	0	11
30	Tanisha Wright	G	23:47	5	6	1	1	1	1	0	2	2	0	5	0	5	1	12
8	Carolyn Swords		12:13	1	2	0	0	3	4	0	1	1	1	3	0	2	0	5
14	Sugar Rodgers		27:43	3	11	1	6	4	4	1	2	3	3	4	0	1	0	11
32	Swin Cash		20:07	2	7	1	3	3	4	1	2	3	0	1	1	1	0	8
2	Candice Wiggins		7:57	1	2	0	0	0	0	0	1	1	1 0	0	1 0	0 1	0	2 2
7 9	Avery Warley-Talber Rebecca Allen	r u	4:15 NWT - F	-	_	•	U	0	U	0	I	I	0	U	0		U	2
	TOTALS:			23	62	<u>4</u>	15	13	16	11	26	37	13	21	5	16	1	63
	PERCENTAGES:				7.1%	-	.7%		1.3%		 M RE				тот т		-	
	FERCENTAGES.			5	/.1/0	20).7 /0	0	1.0 /0			.D. 5				0.17	(24)	13)
SCO	ORE BY PERIODS	1	2	3	4	FINA	۱L											
Fev		32	16 1		14		30											
	ERTY hnical Fouls - Individu Fever (2): January 7:		21 2		8 :22 3rd	-	53											
	LIBERTÝ (1): Charle	s 7:23	İst	Ū														
Tec	hnical Fouls - Defens Fever (1): 2:23 2nd LIBERTY (1): 1:21 1:		ee Seco	nd														
Flag	grant Fouls Fever: NONE LIBERTY (1): 6:41 1:	st Cha	rles-FLG	1														
2nd	in the Pt. Fever 22 (Chance Pts. Fever 1 Pts. Fever 5 (2/3), Ll	11/26) 10 (3/6	, LIBERT), LIBER	Y 28		3)		Le	ggest ad Ch nes T	ange	s 0	r 22, L	IBER	TY				
	MO: Johnson selected			to rep	blace ir	njured	Colei					VS.						

Copyright (c) 2015 NBA Properties, INC. All Rights Reserved

NO PLAYER

7/29/2015 Bankers Life Fieldhouse, Indianapolis, IN Officials: #22 Tyler Ford, #4 Sue Blauch, #55 Eric Brewton

Time of Game: 1:55 Attendance: 6.807 VISITOR: New York Liberty (12-6) FG FGA 3P 3PA PF MIN FT FTA OR DR TOT ST то BS PTS А F 24:07 32 Swin Cash F **Tina Charles** 35:18 Carolyn Swords С 13:29 **Epiphanny Prince** G 31:24 30 Tanisha Wright G 27:45 Avery Warley-Talbert 7:47 17 Essence Carson 18:30 **Kiah Stokes** 14:04 7:29 **Candice Wiggins** Sugar Rodgers 15:21 **Brittany Boyd** 4:46 **Rebecca Allen** NWT - Knee

	TOTALS:			28	58	2	9	14	18	7	20	27	13	23	8	21	6	72
	PERCENTAGES:			4	3.3%	22	2.2%	77	.8%	Т	M RE	B: 6		-	гот 1	⁻ O: 21	(24 F	PTS)
HOI	ME: INDIANA FEVER	२ (10-8	3)															
NO	PLAYER		MIN	FG	FGA	3P	3PA	FT	FTA	OR	DR	TOT	Α	PF	ST	TO	BS	PTS
25	Marissa Coleman	F	25:23	2	7	2	4	0	0	1	3	4	0	0	1	1	1	6
24	Tamika Catchings	F	24:24	3	8	0	4	5	7	2	3	5	2	4	3	2	2	11
11	Natalie Achonwa	С	9:02	3	3	0	0	0	0	0	1	1	0	2	2	1	0	6
42	Shenise Johnson	G	27:16	8	14	1	4	2	2	2	6	8	3	1	0	3	0	19
20	Briann January	G	29:31	3	7	1	2	5	5	0	2	2	8	0	1	1	0	12
1	Shavonte Zellous		26:23	4	12	0	2	3	4	1	2	3	1	2	0	1	1	11
33	Natasha Howard		5:05	1	2	0	0	0	0	0	2 3	2	0	2 3	0	2	0	2
2	Erlana Larkins		25:34	3	3	0	0	1	2 2	1	3	4	1	3	2	1	0	7
12	Lynetta Kizer		12:00	1	3	0	0	2	2	3	0	3	0	3	0	3	0	4
8	Maggie Lucas		15:22	2	4	2	3	0	0	0	0	0	1	1	1	0	1	6
5	Layshia Clarendon		DND - I	Lower	Back													
32	Jeanette Pohlen		DNP - (Coach	s Dec	ision												
	TOTALS:			30	63	6	19	18	22	10	22	32	16	18	10	15	5	84
	PERCENTAGES:			4	7.6%	31	.6%	81	.8%	Т	M RE	B: 6		•	гот 1	⁻ O: 17	' (17 F	PTS)
SCO Libe FEV		1 21 24	2 18 16	3 20 1 23 2	4 3 1		AL 72 34											
Tec	hnical Fouls - Individu	ıal																

Technical Fouls - Individual Liberty (1): Laimbeer 1:22 4th FEVER (1): White 4:19 4th

Pts. in the Pt. Liberty 38 (19/34), FEVER 24 (12/22) 2nd Chance Pts. Liberty 9 (1/2), FEVER 19 (7/7) FB Pts. Liberty 6 (3/6), FEVER 11 (3/4)

Biggest Lead Liberty 2, FEVER 14 Lead Changes 8 Times Tied 3

Copyright (c) 2015 NBA Properties, INC. All Rights Reserved

OFFICIAL SCORER'S REPORT

8/23/2015 Bankers Life Fieldhouse, Indianapolis, IN Officials: #25 Tiffany Bird, #62 Jeff Wooten, #9 Denise Brooks

OFFICIAL SCORER'S REPORT FINAL BOX

Time of Game: 1:56 Attendance: 7,240

															At	tenda	nce: ˈ	7,240
	TOR: New York Libe PLAYER	erty (18	3-8) MIN	FG	FGA	3P	3PA	FT	FTA	OR	nR	тот	Α	PF	ST	то	BS	PTS
32	Swin Cash	F	12:01	1	2	0	0	0	0	0	1	1	0	0	0	1	0	2
31	Tina Charles	F	31:27	9	16	ŏ	ŏ	ŏ	ŏ	ŏ	4	4	1	4	1	3	1	18
8	Carolyn Swords	ċ	9:36	1	3	ō	Ō	Ō	Ō	ō	1	1	1	4	Ó	ō	Ö	2
10	Epiphanny Prince	G	33:39	5	14	0	3	5	5	0	2	2	4	1	4	2	0	15
30	Tanisha Wright	G	31:51	4	12	1	3	0	0	3	4	7	6	2	0	1	0	9
17	Essence Carson		7:29	1	2	0	0	2	2	1	0	1	1	0	0	1	0	4
41	Kiah Stokes		29:39	4	6	ŏ	Ő	0	0	3	3	6	0	4	1	1	4	8
7	Avery Warley-Talber	t	2:53	1	1	ŏ	ŏ	ŏ	ŏ	ŏ	ŏ	ŏ	ŏ	3	1	Ö	O	2
15	Brittany Boyd	•	21:45	4	9	ō	1	6	11	2	4	6	6	1	Ó	1	Ō	14
14	Sugar Rodgers		4:29	1	1	0	0	0	0	1	0	1	0	0	0	0	0	2
2	Candice Wiggins		15:11	1	2	1	1	0	0	0	3	3	0	2	1	0	0	3
9	Rebecca Allen		NWT - M	knee														
	TOTALS:			32	68	2	8	13	18	10	22	32	19	21	8	10	5	79
	PERCENTAGES:			4	7.1%	2	5.0%	72	2.2%	٦		B: 6			тот	TO: 1	0 (9	PTS)
		R (17-9								~ ~		тот			от	то	-	DTO
_	PLAYER		MIN		FGA		3PA		FTA	OR		TOT	<u>A</u>	PF	ST	TO		PTS
25	Marissa Coleman	F	14:38	2	4	1	2	0	0	0	3	3	2	2	0	1	0	5
24	Tamika Catchings	F	32:08	3	13	1	4	7	9	1	6	7	1	2	1	1	0	14
12 42	Lynetta Kizer Shenise Johnson	C G	28:47 23:53	5 4	9 8	0 1	0 3	0 1	0 2	1 0	5 3	6 3	0 4	3 1	0 0	2 3	0 1	10 10
42 20	Briann January	G	26:02	3	6	2	2	i	2	2	1	3	5	2	0	2	Ö	9
20	-	u		0		2	2	•	2	2					U	2	U	3
5	Layshia Clarendon		20:52	1	3	0	0	0	0	1	2	3	2	2	0	1	0	2
11	Natalie Achonwa		16:30	3	4	0	0	5	5	2	1	3	2	1	0	0	0	11
33	Natasha Howard		2:16	0	0	0	0	0	0	0	0	0	0	0	0	2	0	0
1	Shavonte Zellous		19:18	3	6	1	3	1	2 4	0	3	3	1	1	1	2 0	0	8
8 2	Maggie Lucas Erlana Larkins		15:36 DND - L	3	3	1	1	4	4	0	1	1	0	3	0	0	0	11
32	Jeanette Pohlen		DND - L			ision												
02							45	40	04	-	05		47	47		4.4	1	
	TOTALS:			27	56	7	15	19	24	7	25	32	17	17	2	14	•	80
	PERCENTAGES:			4	8.2%	40	6.7%	79	9.2%	٦	rm Re	EB: 5		•	τοτι	FO: 15	5 (13	PTS)
	DRE BY PERIODS	1		3	4	FIN/	۹L											
Libe		20			7		79											
FEV	EK	28	27 1	0 1	5	1	80											
	hnical Fouls - Individu Liberty (1): Wright 6:3 FEVER: NONE																	
	in the Pt. Liberty 40	(20/35)		R 14 (7/18)			Rid	nnest	l ead	l iher	ty 2, F	FVF	3 12				
2nd	Chance Pts. Liberty Pts. Liberty 6 (1/4), Fl	17 (7/1	0). FEV	ER 7	(2/4)			Le	ad Ch nes T	ange	s 6	(y 2, i		112				

Copyright (c) 2015 NBA Properties, INC. All Rights Reserved

9/13/2015 Bankers Life Fieldhouse, Indianapolis, IN Officials: #24 Tony Dawkins, #31 Amy Bonner, #4 Sue Blauch

															At	tenda	nce: 9	э,210
	ITOR: New York Libe PLAYER	erty (20	5-11) MIN	FG	FGA	ЗD	3PA	FT	FTA	OR	ΠP	тот	Α	PF	ST	то	BG	PTS
32	Swin Cash	F	16:16	3	5	0	1	5	5	1	2	3	0	3	0	1	0	11
31	Tina Charles	F	19:16	5	10	ŏ	Ö	1	2	3	2	5	4	0	Ő	i	2	11
8	Carolyn Swords	ċ	10:07	3	4	ŏ	ŏ	2	2	3	3	6	2	4	ŏ	ò	ō	8
10	Epiphanny Prince	Ğ	18:11	1	8	1	4	1	1	ŏ	1	1	2	0 0	ŏ	1	ŏ	4
30	Tanisha Wright	Ğ	15:02	3	10	0	0	O	0	1	i	2	1	3	2	0	ŏ	6
_	•			_		_	-		-	-	-		-			-		-
7	Avery Warley-Talber	t	26:53	2	4	0	0	2	2	2	8	10	1	4	0	2	0	6
14	Sugar Rodgers		27:49	5	10	3	7	2	2	0	3	3	4	4	2	1	0	15
2	Candice Wiggins		16:04	0	6	0	4	0	0	0	2	2	2	3	2	3	0	0
41	Kiah Stokes		23:44	2	4	0	1	0	0	1	2	3	0	2	0	2	0	4
17	Essence Carson		21:56 4:42	1	7 4	0	2 1	5 0	5 0	0	2 2	2 2	1 0	2 0	1	2 2	0	7 4
3 9	Erica Wheeler Rebecca Allen		4:42 NWT - K	_	4	0		U	U	U	2	2	0	U	I	2	U	4
15	Brittany Boyd		DND - W															
	TOTALS:			27	72	4	20	18	19	11	28	39	17	25	8	15	2	76
						-							17		-		_	
	PERCENTAGES:			3	7.5%	20).0%	94	4.7%	I	M RE	:B: 8			τοτ 1	0:15) (14	P1S)
но	ME: INDIANA FEVEF	8 (20-1	4)															
	PLAYER	1 (20-1	-, MIN	FG	FGA	3P	3PA	FT	FTA	OR	DR	тот	Α	PF	ST	то	BS	PTS
25	Marissa Coleman	F	13:54	<u> </u>	10	0	6	0	0	0	0	0	2	1	1	3	0	2
23 24	Tamika Catchings	F	22:37	1	9	ŏ	2	4	4	2	3	5	0	2	1	2	3	6
11	Natalie Achonwa	ċ	22:08	5	5	ŏ	ō	3	3	ō	5	5	ŏ	3	2	1	2	13
42	Shenise Johnson	Ğ	26:07	1	5	ŏ	1	4	4	1	5	6	2	2	ō	Ö	ō	6
20	Briann January	G	20:08	5	8	3	4	0	0	Ó	1	1	2	0	Ō	Ō	0	13
1	Shavonte Zellous		23:53	6	9	2	2	8	11	0	2	2	3	3	2	3	0	22
5	Layshia Clarendon		15:54	2	5	1	1	2	2	Ō	3	3	1	Ō	1	3	Ō	7
2	Erlana Larkins		25:24	2	3	0	0	1	2	4	4	8	3	3	3	1	0	5
33	Natasha Howard		9:51	0	2	0	0	0	0	1	1	2	0	2	0	0	0	0
8	Maggie Lucas		16:06	1	5	1	5	4	4	0	1	1	1	0	1	1	0	7
32	Jeanette Pohlen		3:58	0	0	0	0	0	0	0	0	0	0	0	0	0	0	0
12	Lynetta Kizer		DND - R	light k	Knee F	Pain												
	TOTALS:			24	61	7	21	26	30	8	25	33	14	16	11	14	5	81
	PERCENTAGES:			3	9.3%	33	3.3%	86	6.7%	٦	M RE	B: 7			тот	TO: 1	4 (9 I	PTS)
~~~			•	~														
Libe	DRE BY PERIODS	1 13	2 2 20 2	371	4 6	FIN/	АL 76											
FE\		13	18 2		24		31											
т	huisel Ceule Individu																	
Tec	hnical Fouls - Individu Liberty: NONE																	
	FEVER (2): January	9:05 4	th , Larki	ns 5:	55 4th													
Tec	hnical Fouls - Defensi Liberty: NONE FEVER (1): 9:20 3rd	ve Thr	ee Seco	nd														
Pts.	in the Pt. Liberty 40	(20/39)	), FEVER	R 28 (	(14/24)	)		Big	ggest	Lead	Liber	ty 7, F	EVE	R 5				
2nd	Chance Pts. Liberty	16 (5/1	10), FEV	ER 10	) (3/5)			Le	ad Ch	ange	s 15							
LR	Pts. Liberty 7 (3/4), F	EVER	17 (4/6)					III	nes I	ied 1	4							

# Copyright (c) 2015 NBA Properties, INC. All Rights Reserved

56

# OFFICIAL SCORER'S REPORT FINAL BOX

Time of Game: 2:01 Attendance: 9,210

9/23/2015 Madison Square Garden, New York, NY Officials: #21 Byron Jarrett, #55 Eric Brewton, #9 Denise Brooks

VIS	TOR: Indiana Fever	(0-1)													At	tenda	nce: /	,229
	PLAYER	(0 1)	MIN	FG	FGA	3P	3PA	FT	FTA	OR	DR [·]	тот	Α	PF	ST	то	BS	PTS
24	Tamika Catchings	F	29:03	4	9	1	3	0	0	0	2	2	1	4	1	3	0	9
25	Marissa Coleman	F	24:34	2	8	Ó	2	4	7	1	2	3	2	0	1	1	Õ	8
2	Erlana Larkins	С	30:59	3	8	0	0	2	2	2	1	3	2	3	0	1	0	8
20	Briann January	G	20:43	3	4	2	2	0	0	0	3	3	1	0	1	3	0	8
42	Shenise Johnson	G	30:58	5	9	0	2	2	2	2	2	4	2	0	2	0	0	12
1	Shavonte Zellous		22:11	4	7	0	0	1	1	1	4	5	0	1	1	2	0	9
11	Natalie Achonwa		9:01	1	4	ŏ	Ő	1	i	Ö	1	1	1	3	Ö	3	ŏ	3
8	Maggie Lucas		9:20	i	2	ŏ	ŏ	ò	ò	ŏ	ò	ò	ò	ŏ	ŏ	1	ŏ	2
5	Layshia Clarendon		12:28	2	3	ŏ	ŏ	ŏ	ŏ	1	1	2	2	ŏ	1	0 0	Õ	4
32	Jeanette Pohlen		6:00	ō	1	Ō	1	Ō	Ō	Ō	1	1	ō	Ō	Ó	Ō	Ō	Ö
33	Natasha Howard		4:43	2	3	Ō	0	Ō	Ō	1	0	1	1	Ō	2	Ō	Ō	4
12	Lynetta Kizer		DND - F	light K	(nee li	njury												
	TOTALS:			27	58	3	10	10	13	8	17	25	12	11	9	14	0	67
	PERCENTAGES:			٨	6.6%	30	0.0%	76	6.9%	7	M RE	B. 7		-	τοτ ι	O: 16	()A E	) otc
	TENOLNTAGES.				.0 /0	00	5.0 /0	~~~~~~~~~~~~~~~~~~~~~~~~~~~~~~~~~~~~~~~	J.3 /0			D. 7				0.10	(241	10)
ног	ME: NEW YORK LIBE	BTY	(1-0)															
	PLAYER		MIN	FG	FGA	3P	3PA	FT	FTA	OR	DR [·]	тот	Α	PF	ST	то	BS	PTS
32	Swin Cash	F		0	0	0	0	0	0	1	1	2	1	0	1	0	1	0
31	Tina Charles	F	36:26	8	15	ō	ō	2	2	2	5	7	9	2	Ö	ō	2	18
8	Carolyn Swords	С	14:30	3	3	Ō	Ō	0	1	0	1	1	1	1	Ō	2	1	6
10	Epiphanny Prince	G	29:11	6	12	4	6	1	1	1	2	3	2	1	2	2	0	17
30	Tanisha Wright	G	13:15	1	1	0	0	0	0	1	1	2	2	4	1	2	0	2
2	Candice Wiggins		20:10	0	1	0	1	0	0	0	3	3	2	5	0	3	0	0
41	Kiah Stokes		25:30	9	11	ŏ	o	3	3	3	2	5	ō	1	ĭ	1	3	21
17	Essence Carson		16:54	1	5	Ō	1	Ō	Ō	Ō	1	1	1	1	Ó	Ō	Ō	2
14	Sugar Rodgers		22:37	5	12	4	6	Ō	1	1	2	3	5	1	1	1	Ō	14
7	Avery Warley-Talbert		3:30	1	1	0	Ō	Ō	0	0	0	Ō	Ō	2	0	0	Ō	2
3	Erica Wheeler		3:06	1	1	0	0	0	0	0	0	0	0	0	0	2	0	2
9	Rebecca Allen		NWT - L															
15	Brittany Boyd		DND - L	eft Wi	ist Inj	ury												
	TOTALS:			35	62	8	14	6	8	9	18	27	23	18	6	13	7	84
	PERCENTAGES:	6.5%	57	7.1%	75	5.0%	٦	M RE	B: 4			тот	TO: 1	3 (6 F	PTS)			
						-	-								-	-	- (-	-,
SCO	ORE BY PERIODS	1			4	<b>FIN</b>	٩L											
Fev		18 26	24 22 1		8		67											
LIB	ERTY	34																
Tec	hnical Fouls - Individua Fever (1): Zellous 7:57 LIBERTY: NONE		I															
Pts.	in the Pt. Fever 38 (1	9/35)	, LIBERT	Y 42	(21/33	3)		Bio	gest	Lead	Feve	r 0, Ll	BERT	Y 22				
2nd	Chance Pts. Fever 10	) (4/7	), LIBER	TY 16	(6/8)	,		Le	ad Ch	ange	s 0	, _						
FB	Pts. Fever 2 (1/2), LIB	ERT	y 7 (3/3)					Tir	nes T	ied 4	ŀ							

#### Copyright (c) 2015 NBA Properties, INC. All Rights Reserved

57

#### OFFICIAL SCORER'S REPORT FINAL BOX

Time of Game: 1:49 Attendance: 7,229